Mounting Option
In-Line Card Guides

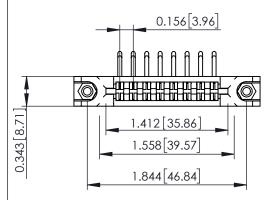
Contact Detail

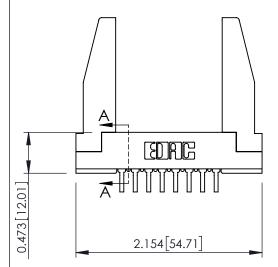
90 Degree Bend (Code 422 and 440 Contacts)
.156 [3.96] Contact Spacing x .200 [5.08] Row Spacing

THIS IS A C.A.D. GENERATED DRAWING DO NOT MAKE MANUAL REVISIONS TO MAKE

ISSUE NUMBER

ORIGINAL





See Accompanying Pages for:

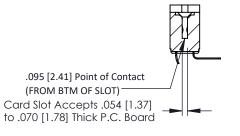
- Contact Bend Details
- Mounting Options

SECTION A-A

307 ENG MASTER

DATE: AUG. 11/09

SHEET 1 OF 3



J.LEE

307 Assembly

NTS

307 / 357 Card Edge Connector
Part Number: 357-016-559-278

EDAC INC
TORONTO, ONTARIO
CANADA

ACTUAL PROPERTY OF EDAC INC., AND
OR USED AS THE BASIS FOR THE
OR USED AS THE BASIS FOR THE BASIS FOR THE
OR USED AS THE BASIS FOR TH

YOUR CONNECTION TO QUALITY & SERVICE



