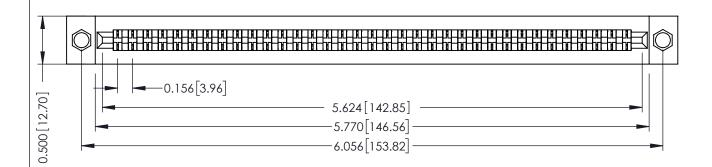
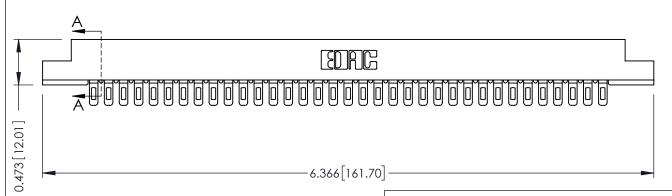
Mounting Option .156 (3.96) Dia. Mounting Holes **Contact Detail**

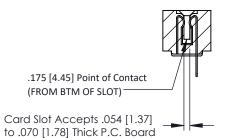
Wire Hole .089x.014(2.29x0.36) - Tail LG=.213(5.41) .156 [3.96] Contact Spacing x .200 [5.08] Row Spacing







SECTION A-A



See Accompanying Pages for:

- **Contact Bend Details**
- **Mounting Options**

307 / 357 Card Edge Connector Part Number: 357-035-501-104

YOUR CONNECTION TO QUALITY & SERVICE

307 ENG MASTER DATE: AUG. 11/09 J.LEE SHEET 1 OF 3

307 Assembly



