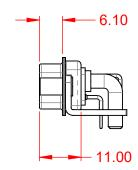


| | TOLERANCE UNLESS OTHERWISE SPECIFIED | | |
|--|--|-------|--|
| | .X | ±0.25 | |
| | .XX | ±0.13 | |
| | .XXX | ±0.05 | |

THIS IS A C.A.D. GENERATED DRAWING DO NOT MAKE MANUAL REVISIONS TO MASTER.



ISSUE NUMBER ORIGINAL



NOTES:

MATERIAL:

HOUSING: THERMOPLASTIC POLYESTER, UL94V-0

SHELL: STEEL, TIN PLATED

CONTACT: COPPER ALLOY, 30µ" GOLD PLATED

OPERATING TEMPERATURE: -55°C ~ 125°C

75Ω (IMPEDANCE) POWER/CO-AX CONTACT RATING:

(IF PRESENT)

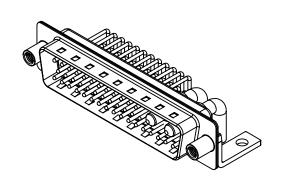
SIGNAL CONTACT CURRENT RATING: 5A PER CONTACT

SIGNAL CONTACT RESISTANCE: $10m\Omega$ MAX.

INSULATOR RESISTANCE: 5000MΩ min.

DIELECTRIC

WITHSTANDING VOLTAGE: 1000V AC rms



| 11.9 | |
|------|--|
| | |
| 3.20 | |

COMBINATION D-SUB



EDAC INC TORONTO, ONTARIO CANADA

THESE DRAWINGS AND SPECIFICATIONS ARE THE PROPERTY OF EDAC INC..AND SHALL NOT BE REPRODUCED, OR COPIED OR USED AS THE BASIS FOR THE MANUFACTURE OR SALE OF APPARATUS WITHOUT WRITTEN PERMISSION.

| | SW REFERENCE NO.: 629 C | OMBO ASSEMBLY | | |
|---|---------------------------------|--------------------|--|--|
| | DRAWN: C.B | DATE: JAN. 01/2019 | | |
| | CHECKED: | DATE: | | |
| | SCALE: (IN C.A.D. 1:1) | SHEET 1 OF 2 | | |
| ĺ | DRAWING NUMBER: 629-43W2640-7N2 | | | |

629-43W2640-7N2 DRAWING NUMBER: PART NUMBER: 629-43W2640-7N2



TOLERANCE UNLESS OTHERWISE SPECIFIED

.X ±0.25 .XX ±0.13 .XXX ±0.05

THIS IS A C.A.D. GENERATED DRAWING DO NOT MAKE MANUAL REVISIONS TO MASTER.



ISSUE NUMBER (1) **ORIGINAL**

00 2W2





5W1

00000 3W3







11W1

00000 5W5





13W3



000000:::

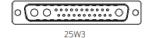




13W6

17W5







00*******00

21W4









43W2

47W1

COMBINATION D-SUB



EDAC INC TORONTO, ONTARIO CANADA

THESE DRAWINGS AND SPECIFICATIONS ARE THE PROPERTY OF EDAC INC..AND SHALL NOT BE REPRODUCED, OR COPIED OR USED AS THE BASIS FOR THE MANUFACTURE OR SALE OF APPARATUS WITHOUT WRITTEN PERMISSION.

| | SW REFERENCE NO.: 629 COMBO ASSEMBLY | | |
|---|--------------------------------------|------------|---------|
| | DRAWN: C.B | DATE: JAN. | 01/2019 |
| | CHECKED: | DATE: | |
|) | SCALE: N.T.S | SHEET 2 | OF 2 |
| | DRAWING NUMBER: 629-43W2640-7N2 | | ISSUE |

629-43W2640-7N2

PART NUMBER: