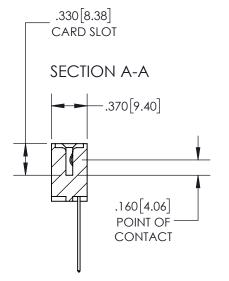
## **Contact Dimensions:** 544-Wire Wrap .050x.025(1.27x0.64) - Tail LG=.750(19.05) .100 (2.54) Contact Spacing x .200 (5.08) Row Spacing -2.735 69.47 2.475 62.87 -2.160[54.86] -2.000 [50.80] -2x Ø.156[3.96] **CARD SLOT ACCEPTS** -.054" [1.37] TO .070"[1.78] THICK PCB **−**.600[15.24] -.250[6.35]





845/895 SERIES HIGH TEMP CARD EDGE CONNECTOR PART NUMBER: 845-019-544-108

YOUR CONNECTION TO QUALITY & SERVICE

1:1 SHEET 1 OF 2 845-ENG-MASTER

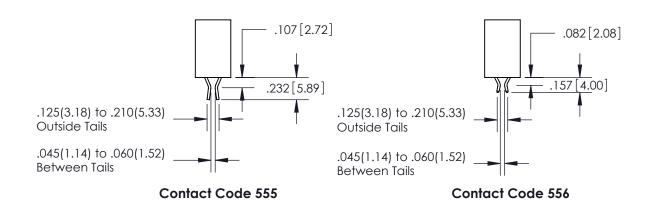
DRAWN: R.STA.MONICA

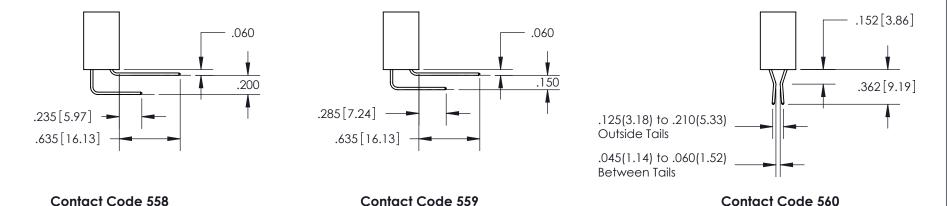
845-ENG-MASTER

DATE:MAY.16/2017

INSULATOR MATERIAL: THERMOPLASTIC, UL 94V-0 CONTACT MATERIAL; COPPER TIN ALLOY
CONTACT PLATING: GOLD ON THE MATING AREA, TIN PLATING
ON THE CONTACT TAILS, NICKEL UNDERPLATE







- INSULATOR MATERIAL: THERMOPLASTIC POLYESTER, UL 94V-0 DAP MATERIAL AVAILABLE UPON REQUEST

CONTACT MATERIAL; COPPER ALLOY CONTACT PLATING: GOLD ON THE MATING AREA, TIN PLATING ON THE CONTACT TAILS, NICKEL UNDERPLATE

## 845/895 SERIES HIGH TEMP CARD EDGE CONNECTOR CONTACT CODE 555,556,558,559,560 DIMENSIONS

YOUR CONNECTION TO QUALITY & SERVICE

	ACAD REFERENCE NO. 845-ENG-MASTER	
	DRAWN: R.STA.MONICA	DATE:MAY.16/2017
	CHECKED:	DATE:
D	SCALE: 1:1	SHEET 2 OF 2
	DRAWING NUMBER	ISSUE

845-ENG-MASTER