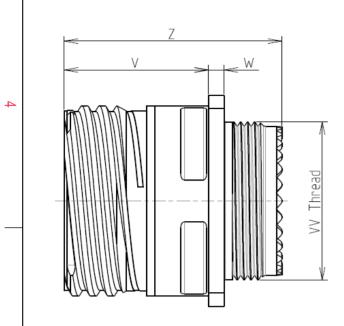
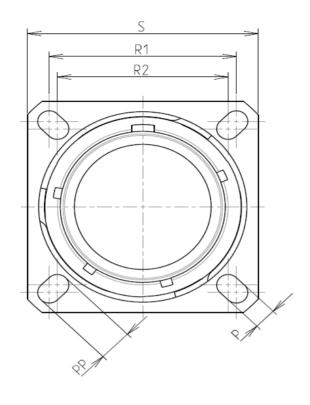

т	۵	н т	т	D	0







LAYOUT SHOWN AS

Keying Shown as example

Connector dimension

Е

Nominal

Dim

CHARACTERISTICS

Н

ω

-Standard : Based on MIL-DTL-38999 Series III


\sim		The Bire Sossis Berres III										
	-Shell Material	: Aluminium					P	3.25±0.2				
	-Shell Plating	: Nickel					PP R1	4.93±0.2 20.62				
	-Insulator	: Thermoplastic					R2	18.26				
		•					S	26.2±0.3				
	-Contacts	: Copper Alloy					V	20.83+0/-1.25				
	-Seals & Grommet	: Silicon Elastomer					W	2.1/2.5				
\sim	-Contact Plating	: Gold over copper Alloy 0.8µm minim	um				Z	31.5 Max				
	-Durability	: 500 Mating cycles					VV THREAD	M15x1-6g		Γ		
	-Delivered without So	•										
	-Temperature Range	-65°C to +200°C										_
	-Salt Spray	: 48 hours								A	14-10)-2(
	-Mass	: 11.27 g ± 10%								ISS	D	ATE
	-101035	. 11.27 g ± 10/6								Design		
											TITLE	Ε
												-
	BASIC SERIES:	8D 0 - 11	F	04	Р	А	L			SCA	ALE	
<u>→</u>	SHELL TYPE : Square	Flange Receptacle						Delivered W/	O Contacts	N	A	
	CONTACT TYPE : Sta	ndard Crimp Contact						ORIEN	TATION : A	so		
	SHELL SIZE : 11						CC	ONTACT TYPE : PIN(50	0 Matings)			
	PLATING : F =	Nickel			<u></u>			CONTACT LAYO	OUT : 11-04	FOR	MAT	Γ
										A	3	

F

G

SOURIAU shall not be liable for due to a use of the Products the Specifications issued by either (professional recommend

Cour



$\neg \uparrow$	General linear
	Tolerances:
$\neg \Psi$	±

DATE

D

URIAU WWW.SOURIAU.

		W.5001(#10.0	`
Т		SOURIAU	
		8D011F0	2
	С		

	ω		Þ		_	
					4	
AS EXAMP	PLE				3	
s which do er of the F	oes not co Parties or t echnical n Jurisc	ty or damage mply with by a third part otice.) liction & Cont Not Listed			2	
					-	
		CUSTOME	R DRAWING	MOD N°		
um Re	ceptac	e 8D seri	es			
ar :			' PROJECT 59		1	
J.COM This document is the property of SOURIAU it must not be reproduced or communicated without permission						
UDR F04P				SHEET		
1047	B		A	-, -	J	

_	Ŧ	۵	п П	m	D	0
		Contact Layout				Panel Cuto
4	-x_	$ \begin{array}{c} $			Å	SQUARE FLANGE RECEPTACLE (TYPE 0) REAR MOUNTING
	Shell Arrangement Numt size no. cont 11 -4 4	V-axis (mm) Y-axis (mm) + 0.65 (1.65) .065 (1.65) + 0.65 (1.65) .065 (1.65) - 0.65 (1.65) .065 (1.65)			Σ - Υ	ØT
ω			-			Dim ØA ØAA R1 ØT
	-					SOURIAU shall not be liable for an due to a use of the Products w the Specifications issued by either o (professional recommenda
N						Count FR
					ISS DATE	-
					Designed By: TITLE SCALE	Date: Aluminiun General linear
-					NA SOURIA	Tolerances:
		-	-		FORMAT A3	SOURIAU 8D011F0
	Н	l G	F	E \	D	C

