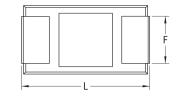
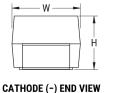


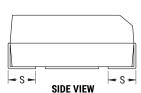
T556B227K008AH

T556, Tantalum, Polymer Tantalum, HRA, 220 uF, 10%, 8 VDC, N/A, 120 mOhms, Height Max = 9.6mm

BOTTOM VIEW







Click here for the 3D model.

| Dimensions | |
|------------|-----------------|
| L | 24.5mm +/-0.5mm |
| W | 8.5mm +/-0.5mm |
| н | 9.1mm +/-0.5mm |
| S | 3mm +/-0.3mm |
| F | 4.2mm +/-0.5mm |

Packaging Specifications

| Packaging | Bulk, Box |
|--------------------|-----------|
| Packaging Quantity | 100 |

| General Information | | |
|---------------------|---|--|
| Series | T556 | |
| Dielectric | Polymer Tantalum | |
| Style | SMD Chip | |
| RoHS | No | |
| Prop 65 | WARNING: Cancer and reproductive harm - http://www.p65warnings.ca.gov. | |
| SCIP Number | fa70b84a-ebdb-4f97-bf07-19fe562c6755 | |
| Termination | Solder Coated | |
| AEC-Q200 | No | |
| Component Weight | 5.54 g | |
| Shelf Life | 156 Weeks | |

| Specifications | | | |
|-----------------------|---|--|--|
| Capacitance | 220 uF | | |
| Capacitance Tolerance | 10% | | |
| Voltage DC | 8 VDC, 5.28 VDC (125°C), 9.2 VDC (85°C) | | |
| Temperature Range | -55/+125°C | | |
| Life | 2000 Hrs | | |
| Dissipation Factor | 5% (120Hz 25C) | | |
| Failure Rate | N/A | | |
| Resistance | 120 mOhm (100kHz 25C) | | |
| Ripple Current | 1510 mAmps (40kHz 85C) | | |
| Leakage Current | 13.2 uA (5min 25°C) | | |

Statements of suitability for certain applications are based on our knowledge of typical operating conditions for such applications, but are not intended to constitute - and we specifically disclaim - any warranty concerning suitability for a specific customer application or use. This Information is intended for use only by customers who have the requisite experience and capability to determine the correct products for their application. Any technical advice inferred from this Information or otherwise provided by us with reference to the use of our products is given gratis, and we assume no obligation or liability for the advice given or results obtained.