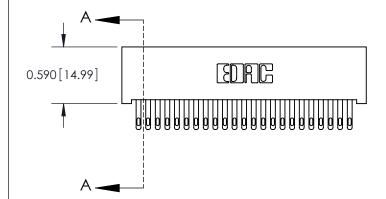
**Mounting Option** 01-No Mounting Lugs **Contact Detail** 500-Wire Hole .050x.025(1.27x0.64) - Tail LG=.270(6.86) .100 [2.54] Contact Spacing x .200 [5.08] Row Spacing 2.546 [64.67] -2.400 [60.96] -Card Slot Accepts .054 [1.37] to .070 [1.78]





.240 [6.10] Point of Contact-

842/892 Series High Temp Card Edge Connector Part Number: 892-046-500-201

YOUR CONNECTION TO QUALITY & SERVICE

CANADA

J.LEE DATE: OCT. 06/09 SHEET 1 OF 3 NTS

**SECTION A-A** 

842 Assembly

842 ENG MASTER

## **See Accompanying Pages for:**

Thick P.C. Board

0.370 [9.40]

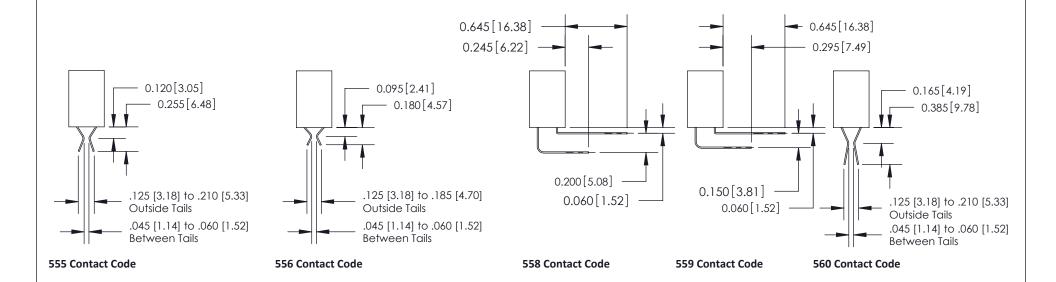
- **Contact Bend Details**
- **Mounting Options**

THIS IS A C.A.D. GENERATED DRAWING DO NOT MAKE MANUAL REVISIONS TO MASTER

ISSUE NUMBE

ORIGINAL

1



842/892 Series High Temp Card Edge Connector Contact Bend Detail		ACAD REFERENCE NO. 842 ENG MASTER			
		DRAWN: .	J.LEE	DATE: <b>OCT. 06/09</b>	
		CHECKED:		DATE:	
EDAC INC	THESE DRAWINGS AND SPECIFICATIONS ARE THE PROPERTY OF EDAC INCAND	SCALE: NTS		SHEET 2	2 OF 3
TORONTO, ONTARIO	SHALL NOT BE REPRODUCED, OR COPIED OR USED AS THE BASIS FOR THE	DRAWING NUI	MBER		ISSUE
CANADA  OR USED AS THE BASIS FOR THE MANUFACTURE OR SALE OF APPARA WITHOUT WRITTEN PERMISSION.		842 Assembly		1	

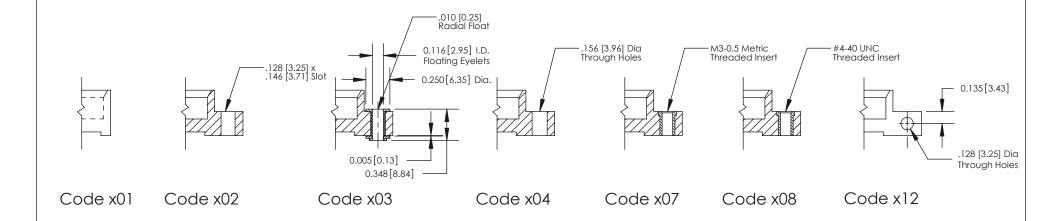
THIS IS A C.A.D. GENERATED DRAWING DO NOT MAKE MANUAL REVISIONS TO MASTER



ISSUE NUMBER

ORIGINAL

1



842/892 Series High Temp Card Edge Co Mounting Options	DRAWN: J.LEE DATE: OCT. 06/09  CHECKED: DATE:
EDAC INC THESE DRAWINGS AND S ARE THE PROPERTY OF	
	DUCED,OR COPIED DRAWING NUMBER ISSUE
YOUR CONNECTION TO QUALITY & SERVICE WITHOUT WRITTEN PERMI	