

CAH.M34.SLL.C72GZ

SUMMARY

Wires

Low voltage

34



Image is for illustrative purpose only

Series	2P
Termination type	Female solder
IP rating	50
AWG wire size	0.00 - 0.00
Cable Ø	5.30 - 7.20 mm
Status	active
Matching parts	CLH.M34.SLAG

Download <u>Request a quote</u> <u>Eplan</u> <u>Catalog</u>

TECHNICAL DETAILS

Mechanics

Shell Style/Model	CA*: Straight plug with cable collet and nut for fitting a bend relief	
Keying	3 keys (alpha=0, gamma=80; Plug: female contacts; Receptacle: male contacts)	
Housing Material	PEI (Polyetherimide), gray	
Weight	11.35 g	

Performance

Configuration	2P.M34:34 Low V.
Insulator	L: PEEK for solder contacts
Rated Current	1.5 Amps

Specifications

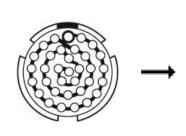
Test voltage (kV rms) Contact-contact: 0.7 Air clerance min.: 0.3 mm Creepage distance min.: 0.3 mm

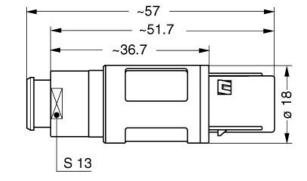
Others

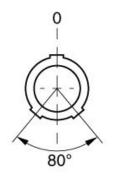
Endurance (Shell): >1000 mating cycles F ret (min): 150 N F ret (max): 250 N

LEMO products and services are provided "as is". LEMO makes no warranties or representations with regard to LEMO product & services or use of them, express, implied or statutory, including for accuracy, completeness, or security. The user is fully responsible for his products and applications using LEMO components.

DRAWINGS







Dimensions

	А	L
mm.	18	57
in.	0,71	2,24

RECOMMENDED BY LEMO

Tools

LEMO products and services are provided "as is". LEMO makes no warranties or representations with regard to LEMO product & services or use of them, express, implied or statutory, including for accuracy, completeness, or security. The user is fully responsible for his products and applications using LEMO components.