Mounting Option
M3-0.5 Metric Threaded Inserts

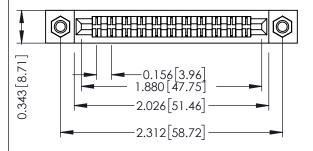
**Contact Detail** 

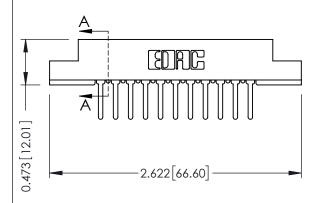
PC Tail .046x.013(1.17x0.33) - Tail LG=.358(9.09) .156 [3.96] Contact Spacing x .200 [5.08] Row Spacing THIS IS A C.A.D. GENERATED DRAWING DO NOT MAKE MANUAL REVISIONS TO MAS

ER.

ISSUE NUMBER

ORIGINAL





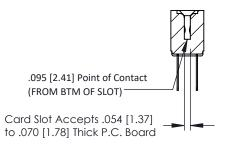
## **See Accompanying Pages for:**

- Contact Bend Details
- Mounting Options

## SECTION A-A

307 ENG MASTER
DATE: AUG. 11/09

SHEET 1 OF 3



307 / 357 Card Edge Connector Part Number: 357-022-522-207			ACAD REFERENCE NO	
			DRAWN:	J.LEE
			CHECKED:	
SNAG	EDAC INC	THESE DRAWINGS AND SPECIFICATIONS ARE THE PROPERTY OF EDAC INC.,AND SHALL NOT BE REPRODUCED,OR COPIED OR USED AS THE BASIS FOR THE MANUFACTURE OR SALE OF APPARATUS WITHOUT WRITTEN PERMISSION.	SCALE:	NTS
	TORONTO, ONTARIO		DRAWING	NUMBER
OUR CONNECTION TO	QUALITY & SERVICE		3	07 Assembly



