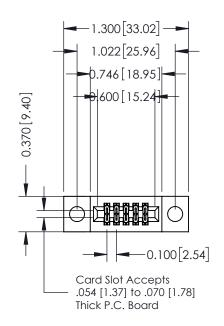
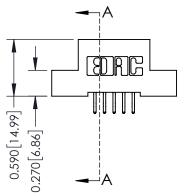
## **Mounting Option**

04-.156 (3.96) Dia. Mounting Holes





## **See Accompanying Pages for:**

- Contact Bend Details
- Mounting Options

## **Contact Detail**

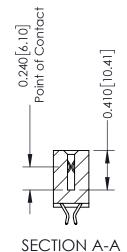
556-Extender Board Bend (Code 520 Contacts) .100 [2.54] Contact Spacing x .200 [5.08] Row Spacing THIS IS A C.A.D. GENERATED DRAWING



ISSUE NUMBER

ORIGINAL

1



J.LEE

342 Assembly

NTS

342 ENG MASTER

DATE: OCT. 06/09

SHEET 1 OF 3

|              | 342 / 392 Card Edge Connector Part Number: 392-010-556-204 |   |         |  |  |  |
|--------------|--|---|---------|--|--|--|
| Pari Number. | 392-010-336-2  | 04  | CHECKED |  |  |  |
|              |  | THESE DRAWINGS AND SPECIFICATIONS ARE THE PROPERTY OF EDAC INCAND | SCALE:  |  |  |  |
|              | TORONTO, ONTARIO<br>CANADA                                 | SHALL NOT BE REPRODUCED, OR COPIED OR USED AS THE BASIS FOR THE   | DRAWING |  |  |  |

YOUR CONNECTION TO QUALITY & SERVICE WITHOUT WRITTEN PERMISSION.

THIS IS A C.A.D. GENERATED DRAWING DO NOT MAKE MANUAL REVISIONS TO MASTER. ISSUE NUMBER

ORIGINAL

1



| 342 / 392 Series Card Edge Connector<br>Contact Bend Detail |  |          | ACAD REFERENCE NO. 342 ENG MASTER |                  |        |  |
|---|--|----------|-----------------------------------|------------------|--------|--|
|   |  |          | J.LEE                             | DATE: OCT. 06/09 |        |  |
| Confider bend beldii  |  | CHECKED: |                                   | DATE:            |        |  |
| I   >   | THESE DRAWINGS AND SPECIFICATIONS ARE THE PROPERTY OF EDAC INC.,AND SHALL NOT BE REPRODUCED,OR COPIED OR USED AS THE BASIS FOR THE | SCALE:   | NTS                               | SHEET :          | 2 OF 3 |  |
|   |  | DRAWING  | NUMBER                            |                  | ISSUE  |  |
| YOUR CONNECTION TO QUALITY & SERVICE                        | MANUFACTURE OR SALE OF APPARATUS   | 3        | 42 Assembly                       |                  | 1      |  |

THIS IS A C.A.D. GENERATED DRAWING DO NOT MAKE MANUAL REVISIONS TO MASTER



ISSUE NUMBER

ORIGINAL

1



| 342 / 392 Card Edge Conne            | ACAD REFERENCE NO. 342 ENG MASTER   |                         |         |        |
|--------------------------------------|---|-------------------------|---------|--------|
| Mounting Options                     | DRAWN: J.LEE  | DATE: <b>OCT. 06/09</b> |         |        |
| Moorning Ophons                      |   | CHECKED:                | DATE:   |        |
| I I AII III O TORONTO, ONTARIO       | THESE DRAWINGS AND SPECIFICATIONS<br>ARE THE PROPERTY OF EDAC INCAND<br>SHALL NOT BE REPRODUCED.OR COPIED<br>OR USED AS THE BASIS FOR THE | SCALE: NTS              | SHEET : | 3 OF 3 |
|                                      |   | DRAWING NUMBER          | •       | ISSUE  |
| YOUR CONNECTION TO QUALITY & SERVICE | MANUFACTURE OR SALE OF APPARATUS  | 342 Assembly            |         | 1      |