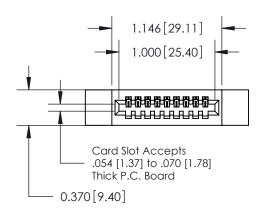
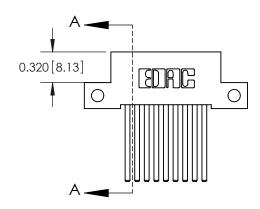
## **Mounting Option**

12-.128 (3.25) Dia. Side Mounting Holes

## **Contact Detail**

544-Wire Wrap .050x.025(1.27x0.64) - Tail LG=.760(19.30) .100 [2.54] Contact Spacing x .200 [5.08] Row Spacing





## **See Accompanying Pages for:**

- Contact Bend Details
- Mounting Options

THIS IS A C.A.D. GENERATED DRAWING



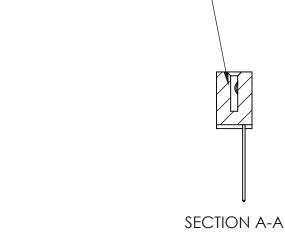
SSUE NUMBER

ORIGINAL

DATE: OCT. 06/09

SHEET 1 OF 3

.240 [6.10] Point of Contact—



842/892 Series High Temp Card Edge Connector			ACAD REFERENCE NO.		
		RAWN:	J.LEE		
Part Number: 842-009-544-112					
ABE THE BROBERT	ND SPECIFICATIONS SC	CALE: N	TS		
TORONTO, ONTARIO SHALL NOT BE REF	PRODUCED,OR COPIED DE	RAWING N	UMBER		
CANADA I	SALE OF APPARATUS	842	Assembly		

THIS IS A C.A.D. GENERATED DRAWING DO NOT MAKE MANUAL REVISIONS TO MASTER

ORIGINAL (1)



842/892 Series High Temp Card Edge Connector Contact Bend Detail		ACAD REFERENCE NO. 842 ENG MASTER			
		DRAWN:	J.LEE	DATE: <b>OCT. 06/09</b>	
		CHECKED:		DATE:	
EDAC INC THESE DRAWINGS AND SPECIFICATIONS ARE THE PROPERTY OF EDAC INC., AND	SCALE:	NTS	SHEET :	2 OF 3	
TORONTO, ONTARIO	SHALL NOT BE REPRODUCED, OR COPIED OR USED AS THE BASIS FOR THE	DRAWING	NUMBER		ISSUE
YOUR CONNECTION TO QUALITY & SERVICE WITHOUT WRITTEN PERMISSION.		8	42 Assembly		1

THIS IS A C.A.D. GENERATED DRAWING
DO NOT MAKE MANUAL REVISIONS TO MASTER



ISSUE NUMBER

ORIGINAL

1



842/892 Series High Temp Card Edge Con Mounting Options	DRAWN: J.LEE				
EDAC INC THESE DRAWINGS AND SPECIFICATIONS ARE THE PROPERTY OF EDAC INCAND		SHEET 3	3 OF 3		
	ED, OR COPIED DRAWING NUMBER		ISSUE		
YOUR CONNECTION TO QUALITY & SERVICE WITHOUT WRITTEN PERMISS			1		