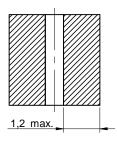
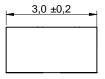


### **Dimensions: [mm]**









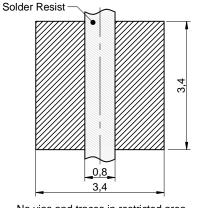


Scale - 8:1

### **Product Marking:**

| Marking     | 3R3 (Inductance Code) |
|-------------|-----------------------|
| i mai kiing | ono (inductance code) |

## **Recommended Land Pattern: [mm]**



No vias and traces in restricted area Scale - 8:1

### **Schematic:**



### **Electrical Properties:**

| Properties              |                  | Test conditions           | Value | Unit | Tol. |
|-------------------------|------------------|---------------------------|-------|------|------|
| Inductance              | L                | 100 kHz/ 10 mA            | 3.3   | μΗ   | ±20% |
| Rated Current           | I <sub>R</sub>   | $\Delta T = 40 \text{ K}$ | 1.7   | А    | max. |
| Saturation Current      | I <sub>SAT</sub> | IΔL/LI < 20 %             | 3.2   | А    | typ. |
| DC Resistance           | R <sub>DC</sub>  | @ 20 °C                   | 114   | mΩ   | typ. |
| DC Resistance           | R <sub>DC</sub>  | @ 20 °C                   | 131   | mΩ   | max. |
| Self Resonant Frequency | f <sub>res</sub> |                           | 35    | MHz  | typ. |

### **Certification:**

| RoHS Approval           | Compliant [2011/65/EU&2015/863]     |
|-------------------------|-------------------------------------|
| REACh Approval          | Conform or declared [(EC)1907/2006] |
| Halogen Free            | Conform [JEDEC JS709B]              |
| Halogen Free            | Conform [IEC 61249-2-21]            |
| Component Qualification | AEC-Q200 Grade 1                    |

## **General Properties:**

**Moisture Sensitivity Level (MSL)** 

REVISION

002.000

It is recommended that the temperature of the component does not exceed +125 °C under worst case conditions

Ambient Temperature (referring to  $I_{\rm R}$ )

-40 up to +85 °C

Operating Temperature

-40 up to +125 °C

Storage Conditions (in original packaging)

40 °C; < 75 % RH</p>

Test conditions of Electrical Properties: +20 °C, 33 % RH if not specified differently

GENERAL TOLERANCE

DIN ISO 2768-1m

| Rehts REACH HALOGEN 125°C COMPLIANT CHIPMENT 1 |   | ESAg  DESCRIPTION |
|--|---|-------------------|
|  | Würth Elektronik eiSos GmbH & Co. KG<br>EMC & Inductive Solutions<br>Max-Eyth-Str. 1<br>74638 Waldenburg<br>Germany | WE-               |
|  | Tel. +49 (0) 79 42 945 - 0  | SIZE/TYPE         |

www.we-online.com

eiSos@we-online.com

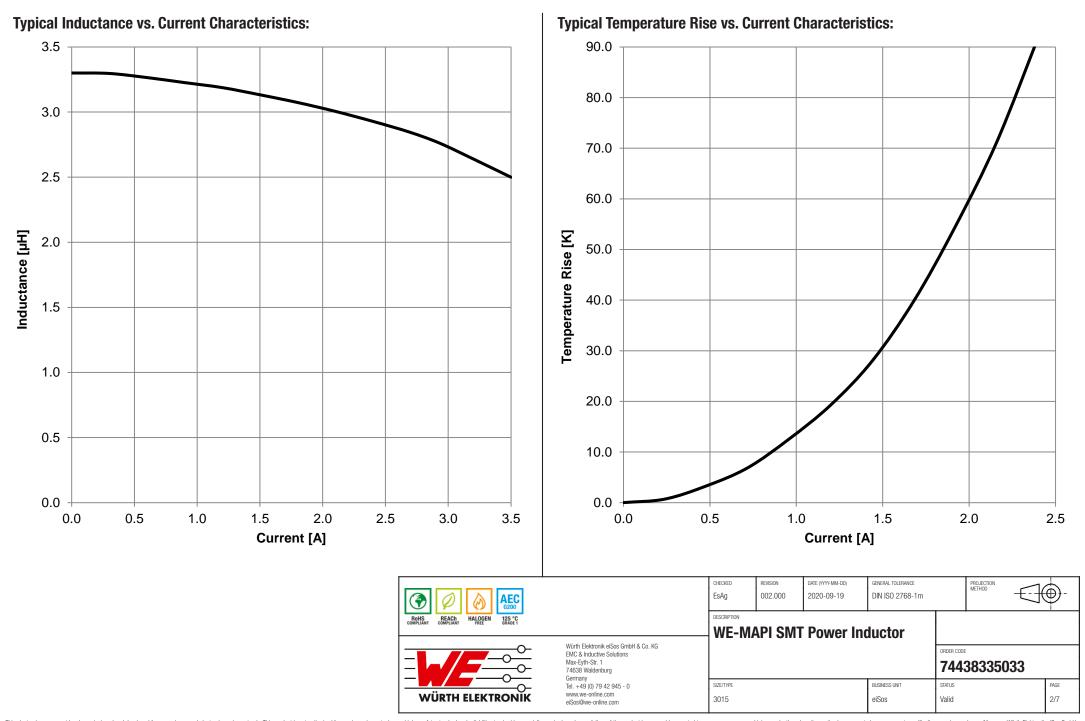
WE-MAPI SMT Power Inductor

ORDER CODE
74438335033

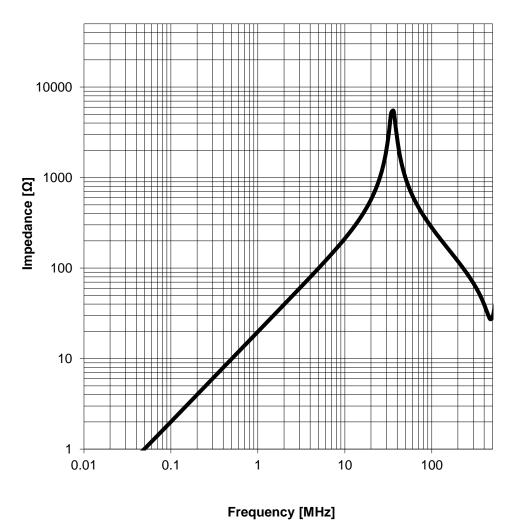
DATE (YYYY-MM-DD)

2020-09-19

WÜRTH ELEKTRONIK

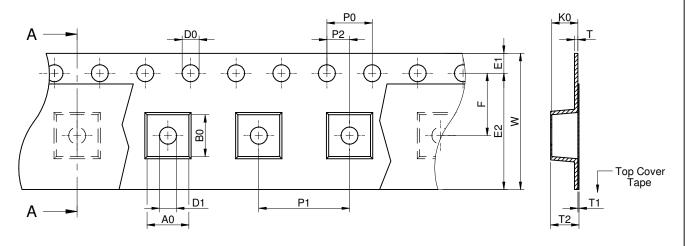


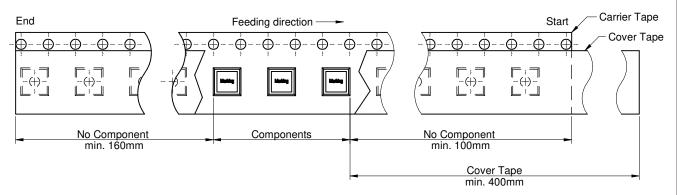
## **Typical Impedance Characteristics:**



| AEC     Q200     Q200                                 |  | CHECKED<br>EsAg | REVISION 002.000           | DATE (YYYY-MM-DD)<br>2020-09-19 | GENERAL TOLERANCE DIN ISO 2768-1m |                 | PROJECTION<br>METHOD |     | <b>-</b> |
|---|--|-----------------|----------------------------|---------------------------------|-----------------------------------|-----------------|----------------------|-----|----------|
| ROHS REACH HALDGEN 125 °C COMPLIANT COMPLIANT GRADE 1 |  |                 | WE-MAPI SMT Power Inductor |                                 |                                   |                 |                      |     |          |
|   | Würth Elektronik eiSos GmbH & Co. KG<br>EMC & Inductive Solutions<br>Max-Eyth-Str. 1<br>74638 Walidenburg<br>Germany |                 |                            |                                 |                                   | ORDER CODE      | 38335033             | 3   |          |
| WÜRTH ELEKTRONIK                                      | Tel. +49 (0) 79 42 945 - 0<br>www.we-online.com<br>elSos@we-online.com   | SIZE/TYPE 3015  |                            |                                 | BUSINESS UNIT<br>eiSos            | status<br>Valid |                      | - 1 | PAGE     |

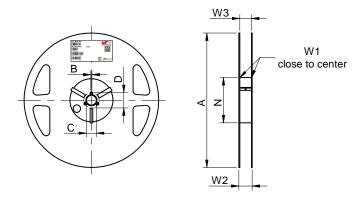
### Packaging Specification - Tape and Reel: [mm]

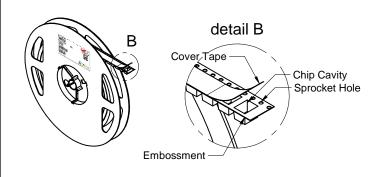




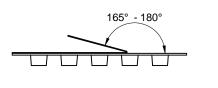
| Таре Туре | A0<br>(mm) | B0<br>(mm) | W<br>(mm)  | T<br>(mm) | T1<br>(mm) | T2<br>(mm) | KO<br>(mm) | P0<br>(mm) | P1<br>(mm) | P2<br>(mm) | DO<br>(mm) | D1<br>(mm) | E1<br>(mm) | E2<br>(mm) | F<br>(mm) | Material    | Qty.<br>(pcs.) |
|-----------|------------|------------|------------|-----------|------------|------------|------------|------------|------------|------------|------------|------------|------------|------------|-----------|-------------|----------------|
|           | typ.       | typ.       | +0,3/ -0,1 | ref.      | max.       | typ.       | typ.       | ±0,1       | ±0,1       | ±0,05      | +0,1/-0,0  | min.       | ±0,1       | min.       | ±0,05     |             |                |
| 2a        | 3.50       | 3.68       | 12 00      | 0.30      | 0.10       | 2.00       | 1.50       | 4 00       | 8.00       | 2.00       | 1.50       | 1.50       | 1 75       | 10.25      | 5.50      | Polystyrene | 1000           |

### Packaging Specification - Reel: [mm]





| A<br>(mm) | B<br>(mm) | C<br>(mm) |       |       |       |       | W2<br>(mm) | W3<br>(mm) | W3<br>(mm)                | Material |  |  |
|-----------|-----------|-----------|-------|-------|-------|-------|------------|------------|---------------------------|----------|--|--|
| ± 2,0     | min.      | min.      | min.  | min.  | + 2,0 | max.  | min.       | max.       |                           |          |  |  |
| 178,00    | 1,50      | 12,80     | 20,20 | 50,00 | 12,40 | 18,40 | 11,90      | 15,40      | Polystyrene/ Polyurethane |          |  |  |



 Pull-of force

 Tape width
 12 mm
 0,1 N - 1,3 N



Würth Elektronik eiSos GmbH & Co. KG EMC & Inductive Solutions Max-Eyth-Str. 1 74638 Waldenburg Germany

Tel. +49 (0) 79 42 945 - 0 www.we-online.com eiSos@we-online.com 
 CYECKED
 REVISION
 DATE (YYYY-MM-DD)
 GENERAL TOLERANCE

 ESAG
 002.000
 2020-09-19
 DIN ISO 2768-1m

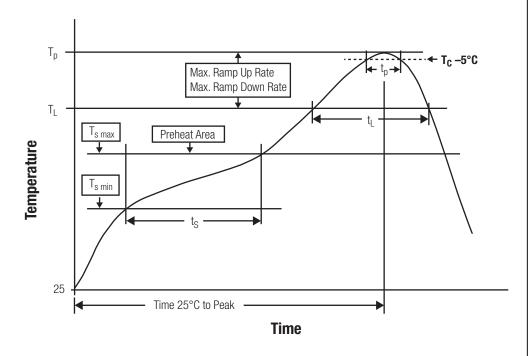
 DESCRIPTION
 WE-MAPI SMT Power Inductor

PROJECTION METHOD \_\_\_

74438335033

SIZETYPE BUSINESS UNIT STATUS PAGE
elSos Valid 4/7

### **Classification Reflow Profile for SMT components:**



### **Classification Reflow Soldering Profile:**

| Profile Feature                                      |                    | Value                           |
|--|--------------------|---------------------------------|
| Preheat Temperature Min                              | T <sub>s min</sub> | 150 °C                          |
| Preheat Temperature Max                              | T <sub>s max</sub> | 200 °C                          |
| Preheat Time $t_s$ from $T_{s  min}$ to $T_{s  max}$ | t <sub>s</sub>     | 60 - 120 seconds                |
| Ramp-up Rate (T <sub>L</sub> to T <sub>P</sub> )     |                    | 3 °C/ second max.               |
| Liquidous Temperature                                | T <sub>L</sub>     | 217 °C                          |
| Time $t_L$ maintained above $T_L$                    | t <sub>L</sub>     | 60 - 150 seconds                |
| Peak package body temperature                        | T <sub>p</sub>     | $T_p \le T_c$ , see Table below |
| Time within 5°C of actual peak temperature           | t <sub>p</sub>     | 20 - 30 seconds                 |
| Ramp-down Rate (T <sub>P</sub> to T <sub>L</sub> )   |                    | 6 °C/ second max.               |
| Time 25°C to peak temperature                        |                    | 8 minutes max.                  |

refer to IPC/ JEDEC J-STD-020E

Make sure that you use the correct thickness of solder paste to avoid an insufficient soldering result. We recommend 100µm solder paste as a reference.

# Package Classification Reflow Temperature (T<sub>c</sub>):

| Properties  | Volume mm³<br><350 | Volume mm <sup>3</sup><br>350-2000 | Volume mm³<br>>2000 |
|---|--------------------|------------------------------------|---------------------|
| PB-Free Assembly I Package Thickness<br>< 1.6 mm        | 260 °C             | 260 °C                             | 260 °C              |
| PB-Free Assembly I Package Thickness<br>1.6 mm - 2.5 mm | 260 °C             | 250 °C                             | 245 °C              |
| PB-Free Assembly I Package Thickness<br>≥ 2.5 mm        | 250 °C             | 245 °C                             | 245 °C              |

refer to IPC/ JEDEC J-STD-020E

| AEC 0200                         |  | CHECKED<br>EsAg            | REVISION<br>002.000 | DATE (YYYY-MM-DD)<br>2020-09-19 | GENERAL TOLERANCE DIN ISO 2768-1m |                 | PROJECTION METHOD | <b>-</b> |
|----------------------------------|--|----------------------------|---------------------|---------------------------------|-----------------------------------|-----------------|-------------------|----------|
| ROHS REACH HALOGEN 125 °C GRADE1 |  | WE-MAPI SMT Power Inductor |                     |                                 |                                   |                 | -                 |          |
|                                  | Würth Elektronik eißos GmbH & Co. KG<br>EMC & Inductive Solutions<br>Max-Eyth-Str. 1<br>74638 Waldenburg |                            |                     |                                 |                                   | ORDER CODE      | 38335033          |          |
| WÜRTH ELEKTRONIK                 | Germany Tel. +49 (0) 79 42 945 - 0 www.we-online.com eiSos@we-online.com                                 | SIZE/TYPE 3015             |                     |                                 | BUSINESS UNIT<br>eiSos            | status<br>Valid |                   | PAGE     |

### **Cautions and Warnings:**

# The following conditions apply to all goods within the product series of WE-MAPI of Würth Elektronik eiSos GmbH & Co. KG:

#### General:

- This electronic component was designed and manufactured for use in general electronic equipment.
- Würth Elektronik must be asked for written approval (following the PPAP procedure) before incorporating the components into any
  equipment in fields such as military, aerospace, aviation, nuclear control, submarine, transportation (automotive control, train control,
  ship control), transportation signal, disaster prevention, medical, public information network, etc. where higher safety and reliability are
  especially required and/or if there is the possibility of direct damage or human injury.
- Electronic components that will be used in safety-critical or high-reliability applications, should be pre-evaluated by the customer.
- The component is designed and manufactured to be used within the datasheet specified values. If the usage and operation conditions
  specified in the datasheet are not met, the wire insulation may be damaged or dissolved.
- Do not drop or impact the components, the component may be damaged.
- Würth Elektronik products are qualified according to international standards, which are listed in each product reliability report. Würth
  Elektronik does not guarantee any customer qualified product characteristics beyond Würth Elektroniks' specifications, for its validity and
  sustainability over time.
- The customer is responsible for the functionality of their own products. All technical specifications for standard products also apply to customer specific products.

#### **Product specific:**

#### Soldering:

- The solder profile must comply with the technical product specifications. All other profiles will void the warranty.
- · All other soldering methods are at the customers' own risk.
- To improve the solderability of bottom termination components please refer to appnote ANPO36 on our homepage
- Make sure that you use the correct thickness of solder paste to avoid an insufficient soldering result. We recommend 100µm solder paste as a reference.

#### Cleaning and Washing:

Washing agents used during the production to clean the customer application may damage or change the characteristics of the wire
insulation, marking or plating. Washing agents may have a negative effect on the long-term functionality of the product.

#### Potting:

If the product is potted in the costumer application, the potting material may shrink or expand during and after hardening. Shrinking
could lead to an incomplete seal, allowing contaminants into the core. Expansion could damage the components. We recommend a
manual inspection after potting to avoid these effects.


#### **Storage Conditions:**

- A storage of Würth Electronik products for longer than 12 months is not recommended. Within other effects, the terminals may suffer
  degradation, resulting in bad solderability. Therefore, all products shall be used within the period of 12 months based on the day of
  shipment.
- Do not expose the components to direct sunlight.
- The storage conditions in the original packaging are defined according to DIN EN 61760-2.
- The storage conditions stated in the original packaging apply to the storage time and not to the transportation time of the components.

#### **Handling:**

- Violation of the technical product specifications such as exceeding the nominal rated current will void the warranty.
- Applying currents with audio-frequency signals may result in audible noise due to the magnetostrictive material properties.
- The temperature rise of the component must be taken into consideration. The operating temperature is comprised of ambient temperature and temperature rise of the component. The operating temperature of the component shall not exceed the maximum temperature specified.

These cautions and warnings comply with the state of the scientific and technical knowledge and are believed to be accurate and reliable. However, no responsibility is assumed for inaccuracies or incompleteness.



### **Important Notes**

# The following conditions apply to all goods within the product range of Würth Elektronik eiSos GmbH & Co. KG:

#### 1. General Customer Responsibility

Some goods within the product range of Würth Elektronik eiSos GmbH & Co. KG contain statements regarding general suitability for certain application areas. These statements about suitability are based on our knowledge and experience of typical requirements concerning the areas, serve as general guidance and cannot be estimated as binding statements about the suitability for a customer application. The responsibility for the applicability and use in a particular customer design is always solely within the authority of the customer. Due to this fact it is up to the customer to evaluate, where appropriate to investigate and decide whether the device with the specific product characteristics described in the product specification is valid and suitable for the respective customer application or not.

#### 2. Customer Responsibility related to Specific, in particular Safety-Relevant Applications

It has to be clearly pointed out that the possibility of a malfunction of electronic components or failure before the end of the usual lifetime cannot be completely eliminated in the current state of the art, even if the products are operated within the range of the specifications. In certain customer applications requiring a very high level of safety and especially in customer applications in which the malfunction or failure of an electronic component could endanger human life or health it must be ensured by most advanced technological aid of suitable design of the customer application that no injury or damage is caused to third parties in the event of malfunction or failure of an electronic component. Therefore, customer is cautioned to verify that data sheets are current before placing orders. The current data sheets can be downloaded at www.we-online.com.

#### 3. Best Care and Attention

Any product-specific notes, cautions and warnings must be strictly observed. Any disregard will result in the loss of warranty.

#### 4. Customer Support for Product Specifications

Some products within the product range may contain substances which are subject to restrictions in certain jurisdictions in order to serve specific technical requirements. Necessary information is available on request. In this case the field sales engineer or the internal sales person in charge should be contacted who will be happy to support in this matter.

#### 5. Product R&D

Due to constant product improvement product specifications may change from time to time. As a standard reporting procedure of the Product Change Notification (PCN) according to the JEDEC-Standard inform about minor and major changes. In case of further queries regarding the PCN, the field sales engineer or the internal sales person in charge should be contacted. The basic responsibility of the customer as per Section 1 and 2 remains unaffected.

#### 6. Product Life Cycle

Due to technical progress and economical evaluation we also reserve the right to discontinue production and delivery of products. As a standard reporting procedure of the Product Termination Notification (PTN) according to the JEDEC-Standard we will inform at an early stage about inevitable product discontinuance. According to this we cannot guarantee that all products within our product range will always be available. Therefore it needs to be verified with the field sales engineer or the internal sales person in charge about the current product availability expectancy before or when the product for application design-in disposal is considered. The approach named above does not apply in the case of individual agreements deviating from the foregoing for customer-specific products.

#### 7. Property Rights

All the rights for contractual products produced by Würth Elektronik eiSos GmbH & Co. KG on the basis of ideas, development contracts as well as models or templates that are subject to copyright, patent or commercial protection supplied to the customer will remain with Würth Elektronik eiSos GmbH & Co. KG does not warrant or represent that any license, either expressed or implied, is granted under any patent right, copyright, mask work right, or other intellectual property right relating to any combination, application, or process in which Würth Elektronik eiSos GmbH & Co. KG components or services are used.

#### 8. General Terms and Conditions

Unless otherwise agreed in individual contracts, all orders are subject to the current version of the "General Terms and Conditions of Würth Elektronik eiSos Group", last version available at www.we-online.com.

