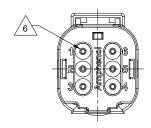


	REVISIONS							
REV	ECO	DESCRIPTION	DATE	BY	APPR			
A1		RELEASE DRAWING	17/AUG/22	SULLEN	TOMMY			
A2		NOTE 1 - SEAL RETAINER CHANGED TO BLACK	9/NOV/22	JAH	DH			

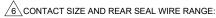


## NOTES: UNLESS OTHERWISE SPECIFIED

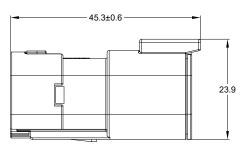
1. MATERIAL:

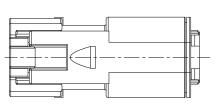
HOUSING: THERMOPLASTIC; COLOR: SEE PART NUMBER CHART SEAL RETAINER: THERMOPLASTIC; COLOR: BLACK END CAP: THERMOPLASTIC; COLOR: BLACK SEAL: SILICONE RUBBER; COLOR: RED

- 2. MODIFICATIONS: SNAP FIT END CAP
- 3. SPECIFICATIONS:
  - 3.1 CURRENT RATING: 7.5 AMPS
  - 3.2 OPERATING TEMPERATURE: -55°C TO +125°C
  - 3.3 DIELECTRIC WITHSTANDING VOLTAGE: LESS THAN 2 MILLIAMPS CURRENT LEAKAGE @ 1500 VOLTS AC
  - 3.4 INSULATION RESISTANCE: 1000 MEGOHMS MIN @ 25°C
  - 3.5 MOISTURE RESISTANCE:
    - IP68(IM OF WATER FOR A PERIOD OF 24 HOURS, MATED CONDITION) IP69K(MATED CONDITION)
  - 3.6 MATING CYCLE DURABILITY: 100 CYCLES
  - 3.7 RoHS COMPLIANT
- 4. MATING PART: ATM06-6S\* PLUG (\* = MODIFICATIONS AND COLORS)
- 5. ALL DIMENSIONS ARE FOR REFERENCE USE ONLY

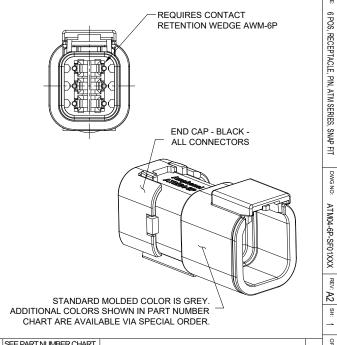


CONTACT	MIN. INSUL	MAX. INSUL	TYPICAL
SIZE	O.D.	O.D.	WIRE RANGE
20	1.35 mm (.053 in)	3.05 mm (.120 in)	16 - 22 AWG (1.5 - 0.35 mm²)
	( ,	( ' '	,





PART NUMBER CHART					
COLOR	PART NUMBER				
GREY	ATM04-6P-SF01				
BLACK	ATM04-6P-SF01BLK				



	SEE PART NO	JMBER CHART							
QUANTITY	PART N	NUMBER				DESCRIPTION		ITEM	
MATERI					<b>NLS</b>	S LI	ST		
UNLESS OTHERWISE SPECIFIED		SIGNATUR	ES E	DATE	Ampheno		anal		
	All dimensions are in metric(mm). Tolerances are as follows: PL DEC +0.30		ANG 17	7/AUG/22			ипрп		
2 PL DEC ±0.15 3 PL DEC ±0.08	Angles ±1°	CHECKED: ORION.L	.l 18	3/AUG/22		Sin	e Systems - www.ampl	henol-sine.com	
3) Note reference = X		ENGINEER:			44724 Morley Drive				
MATERIAL SPECIFICATIONS:		APPROVAL: TOMMY.X	IE 19	9/AUG/22			Clinton Township, MI	48036	
WEIGH	T:40 0	CUSTOMER: 6 POS, RECEPTACLE, PIN, ATM SERIE					ES,		
WEIGHT:10.3g		THIS DRAWING IS SUPPINFORMATION ONLY. DE		TURES.			SNAP FI	Г	
		SPECIFICATIONS AND P SHOWN HEREON ARE TO THE AMPHENOL CORPO OF REPRODUCTION ARE DIMENSIONS ARE SUBJE	ERFORMAN HE PROPEI RATION. N IMPLIED.	NCE DATA RTY OF IO RIGHTS ALL	B	C-	ATM04-6P-	SF01XXX	A2
		MANUFACTURING VARIA	TIONS.		SCALE: N	ONE		SHEET 1 OF	1

## **ATM Series** $^{\text{TM}}$ - Contact Size 20 Options

Machined Contacts, Sockets & Pins					
Part Number	Description	Size	AWG	Туре	
AT60-010-2031	Male Contact - Pin, Gold-plated	20	16-18	Machined	
AT62-005-20141	Female Contact - Socket, Gold-plated	20	16-18	Machined	
AT60-010-20141	Male Contact - Pin, Nickel-plated	20	16-18	Machined	
AT62-005-2031	Female Contact - Socket, Nickel-plated	20	16-18	Machined	
AT60-202-2031	Male Contact - Pin, Gold-plated	20	20-22	Machined	
AT62-201-2031	Female Contact - Socket, Gold-plated	20	20-22	Machined	
AT60-202-20141	Male Contact - Pin, Nickel-plated	20	20-22	Machined	
AT62-201-20141	Female Contact - Socket, Nickel-plated	20	20-22	Machined	

	Tooling - Machined Contacts			
Part	Part Number	Description		
	CA-5D12	Universal Hand Crimp Tool, Size 12/16/20 (Machined contacts only)		
3	CA-5E12	Pneumatic Crimp Tool, Size 12/16/20 (Machined contacts only)		

Contact Removal Tools				
Part	Part Number	Description		
	ATRT-100	Used for removal of contacts for A Series™ products		
	AT11-240-2005	Contact Removal Tool, Plastic, Size 20		

Sealing Plugs				
Part	Part Number	Description		
	AT13-204-2005	Sealing Plug, Size 20, White		
	AT13-204-2005-SR	Sealing Plug, Size 20, SR01 Series, Black		
/	ATM13-217-2005	Locking Sealing Plug, Size 20, Grey		
/	ATM13-217-2005-SR	Locking Sealing Plug, Size 20, SR01 Series, Blue		

Stamped & Formed Contacts, Sockets & Pins					
Part Number	Description	Size	AWG	Туре	
AT60-20-0144	Male Contact - Pin, Gold-plated	20	16-22	Stamped & Formed	
AT62-20-0144	Female Contact - Socket, Gold-plated	20	16-22	Stamped & Formed	
AT60-20-0244	Male Contact - Socket, Gold-plated	20	16-22	Stamped & Formed	
AT62-20-0244	Female Contact - Socket, Gold-plated	20	16-22	Stamped & Formed	
AT60-20-0122	Male Contact - Pin, Nickel-plated	20	16-22	Stamped & Formed	
AT62-20-0122	Female Contact - Socket, Nickel-plated	20	16-22	Stamped & Formed	
AT60-20-0222	Male Contact - Socket, Nickel-plated	20	16-22	Stamped & Formed	
AT62-20-0222	Female Contact - Socket, Nickel-plated	20	16-22	Stamped & Formed	
AT60-20-0277	Male Contact - Socket, Tin-plated	20	16-22	Stamped & Formed	
AT62-20-0277	Female Contact - Socket, Tin-plated	20	16-22	Stamped & Formed	
AT60-20-0422	Male Contact - Socket, Nickel-plated	20	20-22	Stamped & Formed	
AT62-20-0444	Female Contact - Socket, Gold-plated	20	20-22	Stamped & Formed	

	Tooling - Stamped & Formed Contacts			
Part	Part Number	Description		
	MFX-3974	Crimp Die - Size 20 (S&F contacts only)		
	MFX-3976	Crimp Die - Size 20 (S&F contacts only) 20-22AWG -04XX Series		
	MFX-3978	Crimp Die - Size 20 (S&F contacts only) 20-22AWG -02XX Series		
	АП-20-00	Hand Crimp Tool - Size 20, 20AWG (S&F contacts only)		