Mounting Option
In-Line Card Guides

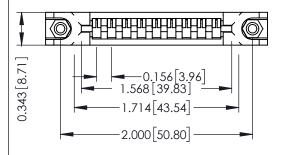
Contact Detail

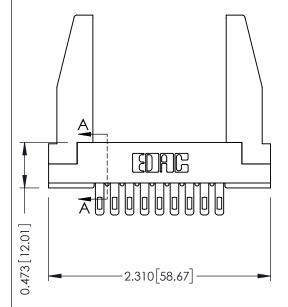
Wire Hole .087x.013(2.21x0.33) - Tail LG=.282(7.16) .156 [3.96] Contact Spacing x .200 [5.08] Row Spacing THIS IS A C.A.D. GENERATED DRAWING DO NOT MAKE MANUAL REVISIONS TO MAS



1220F NOWBER

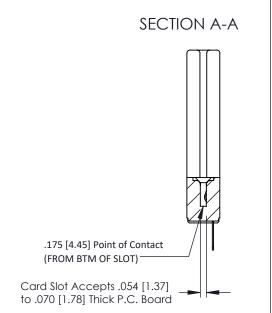
ORIGINAL





See Accompanying Pages for:

- Contact Bend Details
- Mounting Options



ACAD REFERENCE NO. 307 ENG MASTER

307 / 357 Card Edge Connector Part Number: 357-009-505-178				
EDAC INC TORONTO, ONTARIO CANADA YOUR CONNECTION TO QUALITY & SERVICE	THESE DRAWINGS AND SPECIF ARE THE PROPERTY OF EDAC SHALL NOT BE REPRODUCED, OR USED AS THE BASIS FOR MANUFACTURE OR SALE OF AI WITHOUT WRITTEN PERMISSION			

				Ĺ
	DRAWN: J.LEE	DATE: AU	G. 11/09	
	CHECKED:	DATE:		
SE DRAWINGS AND SPECIFICATIONS: THE PROPERTY OF EDAC INC.,AND ALL NOT BE REPRODUCED,OR COPIED USED AS THE BASIS FOR THE UJFACTURE OR SALE OF APPARATUS HOUT WRITTEN PERMISSION.	SCALE: NTS	SHEET	1 OF 3	
	DRAWING NUMBER		ISSUE	
	307 Assembly		1	



