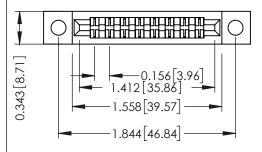
Mounting Option
.128 (3.25) Dia. Mounting Holes

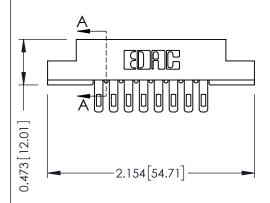
Contact Detail

Wire Hole .087x.013(2.21x0.33) - Tail LG .282(7.16) .156 [3.96] Contact Spacing x .200 [5.08] Row Spacing THIS IS A C.A.D. GENERATED DRAWING DO NOT MAKE MANUAL REVISIONS TO MAS ER.

ISSUE NUMBER

ORIGINAL

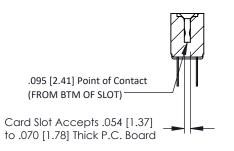




See Accompanying Pages for:

- Contact Bend Details
- Mounting Options

SECTION A-A



307 / 357 Card Edge Connector Part Number: 357-016-500-202		ACAD REFERENCE NO. 307 ENG MASTER			
		DRAWN:	J.LEE	DATE: AU	IG. 11/09
		CHECKED:		DATE:	
TORONTO, ONTARIO CANADA	THESE DRAWINGS AND SPECIFICATIONS ARE THE PROPERTY OF EDAC INC.,AND SHALL NOT BE REPRODUCED,OR COPIED ON USED AS THE BASIS FOR THE MANUFACTURE OR SALE OF APPARATUS WITHOUT WRITTEN PERMISSION.	SCALE:	NTS	SHEET	1 OF 3
		DRAWING	NUMBER		ISSUE
		3	07 Assembly		1



