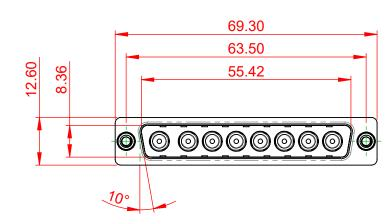


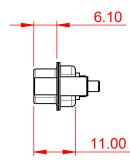
THIS IS A C.A.D. GENERATED DRAWING DO NOT MAKE MANUAL REVISIONS TO MASTER.

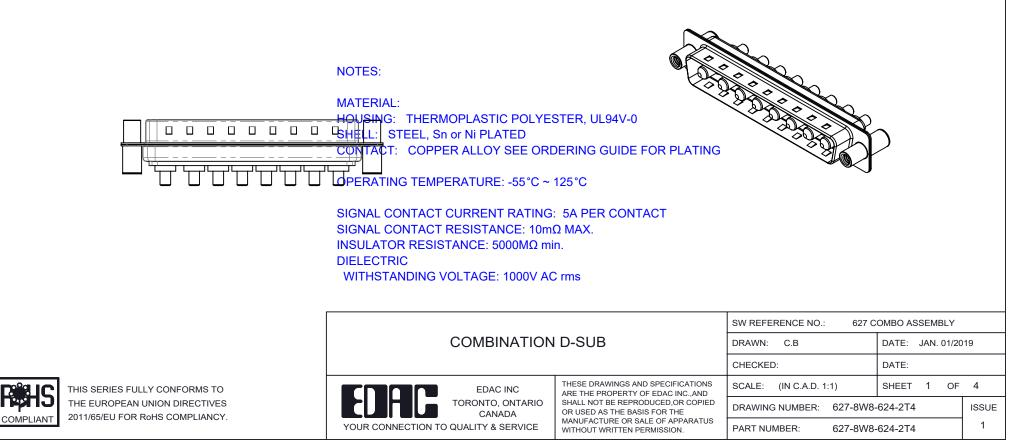
| ÅΦ |  |
|----|--|
|    |  |

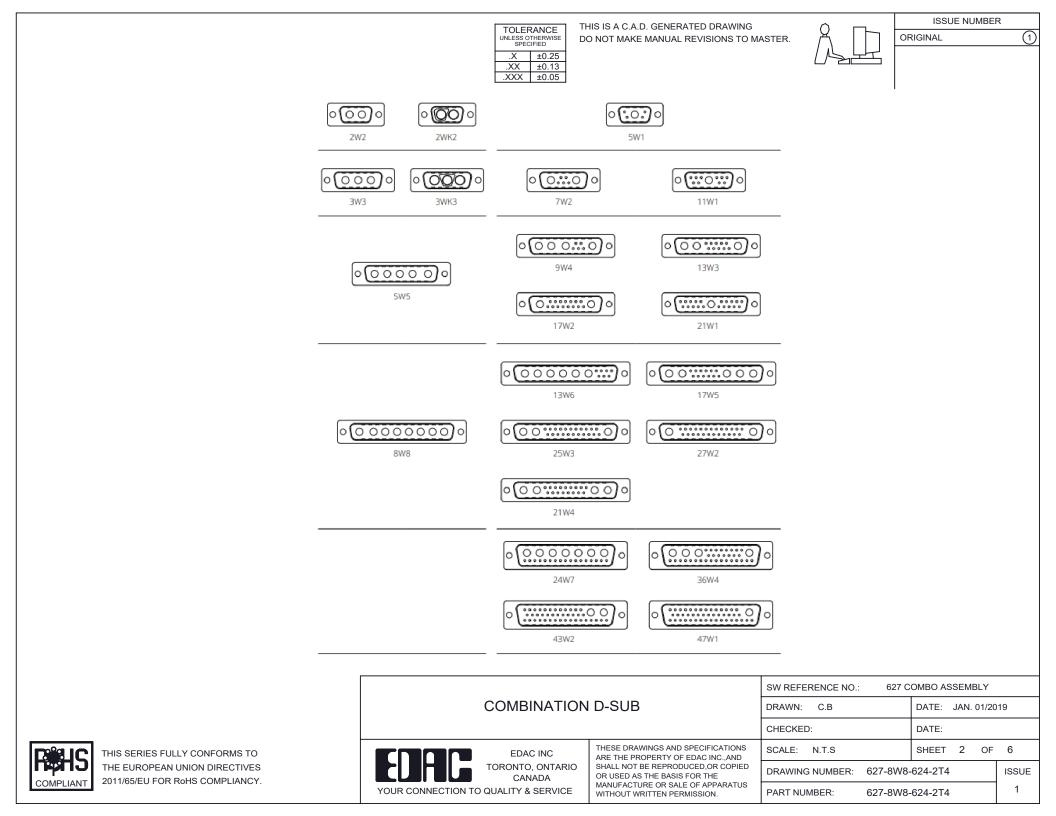
ISSUE NUMBER ORIGINAL

(1)

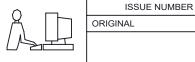








THIS IS A C.A.D. GENERATED DRAWING TOLERANCE UNLESS OTHERWISE SPECIFIED DO NOT MAKE MANUAL REVISIONS TO MASTER. .X ±0.25 .XX ±0.13 .XXX ±0.05



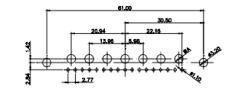
2W2 / 2WK2

3W3 / 3WK3

5W1 Male/Female

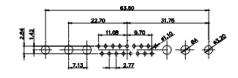
7W2 Male/Female



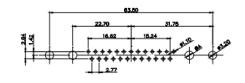


 $\overline{(1)}$ 

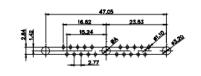
21W4 Male/Female



27W2 Male/Female



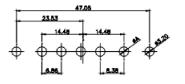
21W1 Male/Female



| COMBINATION D-SUB                                                                            |                                                                                                                                                  | SW REFERENCE NO.: 627 C  | OMBO ASSEMBLY    |       |
|----------------------------------------------------------------------------------------------|--------------------------------------------------------------------------------------------------------------------------------------------------|--------------------------|------------------|-------|
|                                                                                              |                                                                                                                                                  | DRAWN: C.B               | DATE: JAN. 01/20 | 19    |
|                                                                                              |                                                                                                                                                  | CHECKED:                 | DATE:            |       |
| EDAC INC<br>TORONTO, ONTARIO<br>CANADA                                                       | THESE DRAWINGS AND SPECIFICATIONS<br>ARE THE PROPERTY OF EDAC INC., AND<br>IO SHALL NOT BE REPRODUCED, OR COPIED<br>OR USED AS THE BASIS FOR THE | SCALE: N.T.S             | SHEET 3 OF       | 4     |
|                                                                                              |                                                                                                                                                  | DRAWING NUMBER: 627-8W8- | -624-2T4         | ISSUE |
| YOUR CONNECTION TO QUALITY & SERVICE MANUFACTURE OR SALE OF AP<br>WITHOUT WRITTEN PERMISSION |                                                                                                                                                  | PART NUMBER: 627-8W8-    | -624-2T4         | 1     |

5W5 Male

5W5 Female

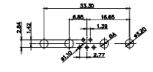


47.00

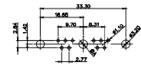
23.53

8W8 Male



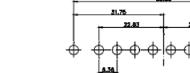


11W1 Male/Female



## 17W2 Male/Female

THIS SERIES FULLY CONFORMS TO THE EUROPEAN UNION DIRECTIVES 2011/65/EU FOR RoHS COMPLIANCY. COMPLIANT




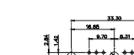
8W8 Female

CURRENT RATING / ØA 10A / 2.2 20A / 3.3 30A / 3.7 40A / 4.2

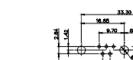
63.5i











 
 TOLERANCE UNLESS OTHERWISE
 THIS IS A C.A.D. GENERATED DRAWING DO NOT MAKE MANUAL REVISIONS TO MASTER.

 .X
 ±0.25







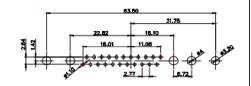
25W3 Male



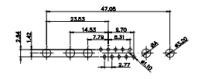




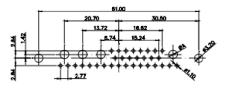
25W3 Female



13W3 Male



36W4 Male



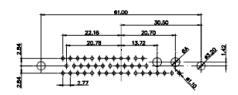




13W6 Male



43W2 Male





17W5 Female

.XX ±0.13 .XXX ±0.05

9W4 Female

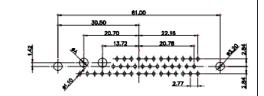
13W3 Female



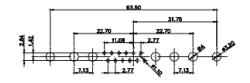


47W1 Female

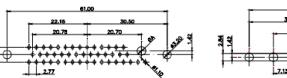
36W4 Female

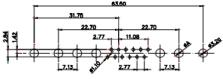


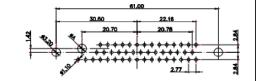
17W5 Male











|                                       |                                                                                |                                                                                                                                                                                                                | SW REFERENCE NO.: 627 COMBO ASSEMBLY |            |       |
|---------------------------------------|--------------------------------------------------------------------------------|----------------------------------------------------------------------------------------------------------------------------------------------------------------------------------------------------------------|--------------------------------------|------------|-------|
| COMBINATION D-SUB                     |                                                                                | DRAWN: C.B                                                                                                                                                                                                     | DATE: JAN. 01/201                    | 19         |       |
|                                       |                                                                                |                                                                                                                                                                                                                | CHECKED:                             | DATE:      |       |
| NFORMS TO<br>DIRECTIVES<br>OMPLIANCY. | EDAC INC<br>TORONTO, ONTARIO<br>CANADA<br>YOUR CONNECTION TO QUALITY & SERVICE | THESE DRAWINGS AND SPECIFICATIONS<br>ARE THE PROPERTY OF EDAC INC.,AND<br>SHALL NOT BE REPRODUCED,OR COPIED<br>OR USED AS THE BASIS FOR THE<br>MANUFACTURE OR SALE OF APPARATUS<br>WITHOUT WRITTEN PERMISSION. | SCALE: N.T.S                         | SHEET 4 OF | 4     |
|                                       |                                                                                |                                                                                                                                                                                                                | DRAWING NUMBER: 627-8W8-624-214      |            | ISSUE |
|                                       |                                                                                |                                                                                                                                                                                                                | PART NUMBER: 627-8W                  | 3-624-2T4  | 1     |



THIS SERIES FULLY CONFORMS TO THE EUROPEAN UNION DIRECTIVES 2011/65/EU FOR RoHS COMPLIANCY