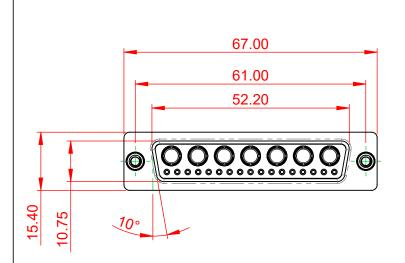


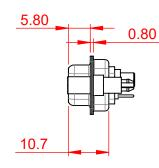
THIS IS A C.A.D. GENERATED DRAWING DO NOT MAKE MANUAL REVISIONS TO MASTER.



ISSUE NUMBER ORIGINAL

(1)





NOTES:

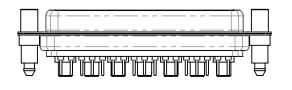
MATERIAL:

HOUSING: THERMOPLASTIC POLYESTER, UL94V-0 SHELL: STEEL, Sn or Ni PLATED CONTACT: COPPER ALLOY SEE ORDERING GUIDE FOR PLATING

OPERATING TEMPERATURE: -55°C ~ 125°C

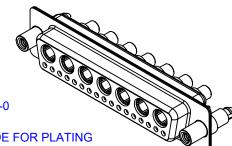
SIGNAL CONTACT CURRENT RATING: 5A PER CONTACT SIGNAL CONTACT RESISTANCE: 10mQ MAX. INSULATOR RESISTANCE: 5000MΩ min. DIELECTRIC WITHSTANDING VOLTAGE: 1000V AC rms

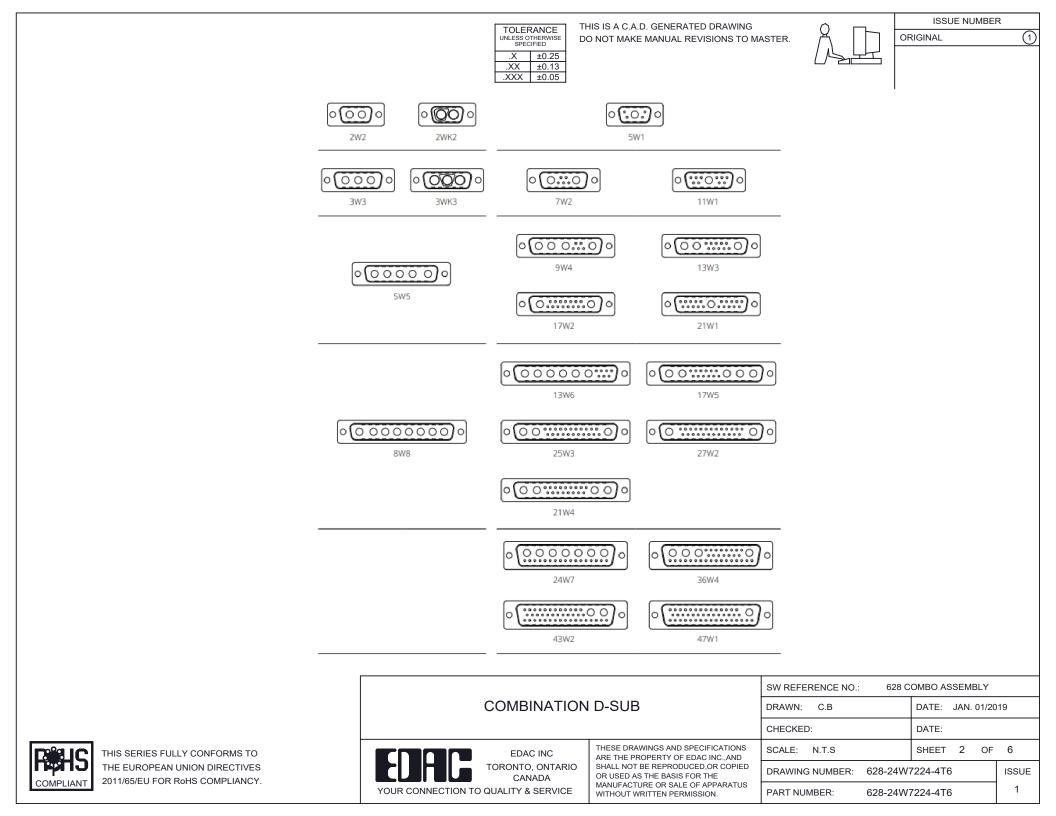
| | | SW REFERENCE NO.: 628 COMBO ASSEMBLY | | | |
|--------------------------------------|---|--------------------------------------|------------|-------|--|
| COMBINATION | DRAWN: C.B | DATE: JAN. 01/201 | 9 | | |
| | | CHECKED: | DATE: | | |
| EDAC INC | THESE DRAWINGS AND SPECIFICATIONS ARE THE PROPERTY OF EDAC INC.,AND | SCALE: (IN C.A.D. 1:1) | SHEET 1 OF | 4 | |
| TORONTO, ONTARIO CANADA | SHALL NOT BE REPRODUCED, OR COPIED OR USED AS THE BASIS FOR THE MANUFACTURE OR SALE OF APPARATUS WITHOUT WRITTEN PERMISSION. | DRAWING NUMBER: 628-24W7224-4T6 | | ISSUE | |
| YOUR CONNECTION TO QUALITY & SERVICE | | PART NUMBER: 628-24W | 7224-4T6 | 1 | |



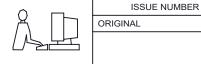


THIS SERIES FULLY CONFORMS TO THE EUROPEAN UNION DIRECTIVES 2011/65/EU FOR RoHS COMPLIANCY.





THIS IS A C.A.D. GENERATED DRAWING TOLERANCE UNLESS OTHERWISE SPECIFIED DO NOT MAKE MANUAL REVISIONS TO MASTER. .X ±0.25 .XX ±0.13 .XXX ±0.05





5W5 Male

5W5 Female

COMPLIANT

47.08

2011/65/EU FOR RoHS COMPLIANCY.

23.53

3W3 / 3WK3

8W8 Male

5W1 Male/Female

7W2 Male/Female



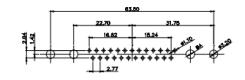


(1)

21W4 Male/Female



27W2 Male/Female



21W1 Male/Female

628-24W7224-4T6

OF 4

ISSUE

1

| | | * | |
|--|------------|---|---|
| | | 11W1 Male/Female | |
| ē | 8W8 Female | 33.30 | |
| 47.06 23.53 14.48 14.48 8.38 8.38 8.38 8.38 | | 17W2 Male/Female | SPECIFICATIONS EDAC INC.,AND JCED,OR COPIED |
| CURRENT RAT | ING / ØA | | |
| 10A / 2. 20A / 3. 30A / 3. 40A / 4. | 3 7 | | |
| | | | |
| COMBINATION D-SUB | | | |
| | | | -16 |
| THIS SERIES FULLY CONFORMS TO | | ARE THE PROPERTY OF EDAC INC., AND | CA |
| THE EUROPEAN UNION DIRECTIVES | | ONTO, ONTARIO SHALL NOT BE REPRODUCED, OR COPIED DF | ٦Æ |

CANADA

WITHOUT WRITTEN PERMISSION.

YOUR CONNECTION TO QUALITY & SERVICE

63.50

31.75

628 COMBO ASSEMBLY W REFERENCE NO .: C.B DATE: JAN. 01/2019 RAWN: HECKED: DATE: SHEET 3 CALE: N.T.S 628-24W7224-4T6 DRAWING NUMBER: OR USED AS THE BASIS FOR THE MANUFACTURE OR SALE OF APPARATUS

PART NUMBER:

 TOLERANCE UNLESS OTHERWISE
 THIS IS A C.A.D. GENERATED DRAWING DO NOT MAKE MANUAL REVISIONS TO MASTER.

 .X
 ±0.25







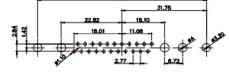
25W3 Male







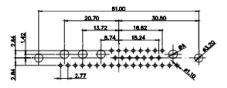




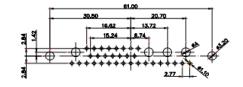
13W3 Male



36W4 Male







13W6 Male



43W2 Male

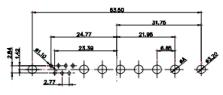




.XX ±0.13 .XXX ±0.05

9W4 Female

13W3 Female



43W2 Female

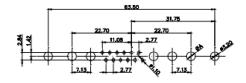
47W1 Female

36W4 Female



17W5 Male

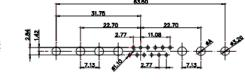
COMPLIANT

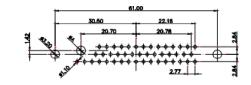




2.77







| | | SW REFERENCE NO.: 628 COMBO ASSEMBLY | | | |
|--|--|--|---------------------------------|------------------|-------|
| | COMBINATION D-SUB | | DRAWN: C.B | DATE: JAN. 01/20 | 19 |
| | | | CHECKED: | DATE: | |
| THIS SERIES FULLY CONFORMS TO | EDAC INC TORONTO, ONTARIO CANADA YOUR CONNECTION TO QUALITY & SERVICE | THESE DRAWINGS AND SPECIFICATIONS ARE THE PROPERTY OF EDAC INC.,AND SHALL NOT BE REPRODUCED,OR COPIED OR USED AS THE BASIS FOR THE MANUFACTURE OR SALE OF APPARATUS WITHOUT WRITTEN PERMISSION. | SCALE: N.T.S | SHEET 4 OF | 4 |
| THE EUROPEAN UNION DIRECTIVES 2011/65/EU FOR R₀HS COMPLIANCY. | | | DRAWING NUMBER: 628-24W7224-4T6 | | ISSUE |
| | | | PART NUMBER: 628-24W | 7224-4T6 | 1 |