

Molded Inductors, Axial Leads, High Frequency and Noise Suppression Applications

100, H AZ 10

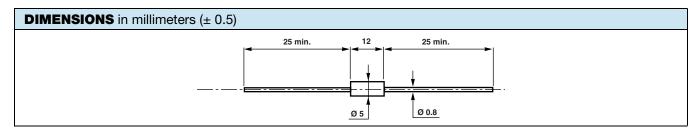
FEATURES

- · Accurate dimensions
- · Superior moisture protection



 Material categorization: for definitions of compliance please see www.vishay.com/doc?99912

These inductors have copper winding on magnetic core structure.



STANDARD ELECTRICAL SPECIFICATIONS								
MODEL	INDUCTANCE RANGE µH	RATED POWER P _{70 °C} W	LIMITING ELEMENT VOLTAGE V _{RMS}	TOLERANCE (1) ± %	Q RANGE	I RANGE mA		
TR023	0.15 to 1000	0.300	500	10	20 to 50	120 to 3160		

Note

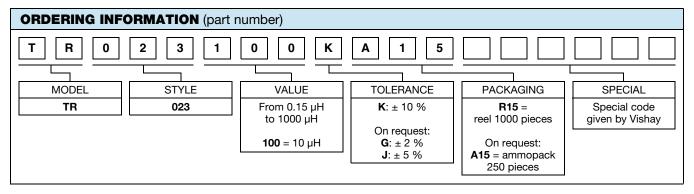
 $^{(1)}~\pm$ 10 % for 0.15 $\mu H < L \le$ 1000 μH . On request: \pm 5 % and \pm 2 % for 1 $\mu H < L \le$ 1000 μH

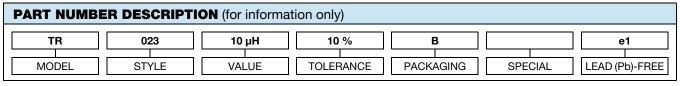
MECHANICAL SPECIFICATIONS				
Coating	Molded epoxy			
Weight	1.3 g			

ENVIRONMENTAL SPECIFICATIONS					
Operating temperature range	0 °C to +70 °C				
Temperature limits	-55 °C to +125 °C				

PACKAGING Standard: tape and reel 1000 pieces, code R15 (R) On request: 250 pieces tape in box "ammopack", code A15 (B)

MARKING
Standard:
print marked-manufacturer, inductance value, tolerance







Vishay Sfernice

STANDARD V	STANDARD VALUES							
INDUCTANCE VALUE µH	TOLERANCE %	Q MIN.	TEST FREQUENCY MHz	RESISTANCE MAX. Ω	SRF MIN. MHz	I MAX. mA		
0.15	± 10	40	25	0.030	500	3160		
0.18	± 10	40	25	0.032	410	3060		
0.22	± 10	40	25	0.035	400	2920		
0.27	± 10	40	25	0.050	380	2440		
0.33	± 10	40	25	0.065	340	2150		
0.39	± 10	40	25	0.075	320	2000		
0.47	± 10	40	25	0.085	300	1870		
0.56	± 10	40	25	0.14	250	1470		
0.68	± 10	40	25	0.15	230	1415		
0.82	± 10	35	25	0.22	220	1165		
1	± 10	35	25	0.30	190	1000		
1.2	± 10	20	7.9	0.40	180	870		
1.5	± 10	20	7.9	0.42	170	850		
1.8	± 10	20	7.9	0.65	150	680		
2.2	± 10	20	7.9	0.79	135	620		
2.7	± 10	20	7.9	1.20	120	500		
3.3	± 10	25	7.9	0.14	75	1465		
3.9	± 10	25	7.9	0.15	55	1415		
4.7	± 10	25	7.9	0.21	50	1200		
5.6	± 10	25	7.9	0.28	50	1035		
6.8	± 10	25	7.9	0.37	50	900		
8.2	± 10	25	7.9	0.44	45	825		
10	± 10	25	7.9	0.60	33	700		
12	± 10	40	2.5	1	33	545		
15	± 10	35	2.5	1.30	30	480		
18	± 10	50	2.5	1.10	35	510		
22	± 10	50	2.5	1.20	30	500		
27	± 10	50	2.5	1.30	22	480		
33	± 10	50	2.5	1.50	20	430		
39	± 10	50	2.5	1.70	18	420		
47	± 10	50	2.5	2.10	17	375		
56	± 10	50	2.5	2.35	14	355		
68	± 10	50	2.5	2.80	12	325		
82	± 10	50	2.5	3.30	11	300		
100	± 10	50	2.5	3.60	10	285		
120	± 10	50	0.79	5	6.5	245		
150	± 10	50	0.79	6.1	5.5	220		
180	± 10	50	0.79	7.5	5.5	200		
220	± 10	50	0.79	8.4	5.5	185		
270	± 10	50	0.79	9	5	180		
330	± 10	50	0.79	10	4.5	170		
390	± 10	50	0.79	11	4.3	165		
470	± 10	50	0.79	12	4	155		
560	± 10	50	0.79	13	3.5	150		
680	± 10	50	0.79	14	3.3	145		
820	± 10	50	0.79	16	3	135		
1000	± 10	50	0.79	17	2.6	120		



Legal Disclaimer Notice

Vishay

Disclaimer

ALL PRODUCT, PRODUCT SPECIFICATIONS AND DATA ARE SUBJECT TO CHANGE WITHOUT NOTICE TO IMPROVE RELIABILITY, FUNCTION OR DESIGN OR OTHERWISE.

Vishay Intertechnology, Inc., its affiliates, agents, and employees, and all persons acting on its or their behalf (collectively, "Vishay"), disclaim any and all liability for any errors, inaccuracies or incompleteness contained in any datasheet or in any other disclosure relating to any product.

Vishay makes no warranty, representation or guarantee regarding the suitability of the products for any particular purpose or the continuing production of any product. To the maximum extent permitted by applicable law, Vishay disclaims (i) any and all liability arising out of the application or use of any product, (ii) any and all liability, including without limitation special, consequential or incidental damages, and (iii) any and all implied warranties, including warranties of fitness for particular purpose, non-infringement and merchantability.

Statements regarding the suitability of products for certain types of applications are based on Vishay's knowledge of typical requirements that are often placed on Vishay products in generic applications. Such statements are not binding statements about the suitability of products for a particular application. It is the customer's responsibility to validate that a particular product with the properties described in the product specification is suitable for use in a particular application. Parameters provided in datasheets and / or specifications may vary in different applications and performance may vary over time. All operating parameters, including typical parameters, must be validated for each customer application by the customer's technical experts. Product specifications do not expand or otherwise modify Vishay's terms and conditions of purchase, including but not limited to the warranty expressed therein.

Hyperlinks included in this datasheet may direct users to third-party websites. These links are provided as a convenience and for informational purposes only. Inclusion of these hyperlinks does not constitute an endorsement or an approval by Vishay of any of the products, services or opinions of the corporation, organization or individual associated with the third-party website. Vishay disclaims any and all liability and bears no responsibility for the accuracy, legality or content of the third-party website or for that of subsequent links.

Except as expressly indicated in writing, Vishay products are not designed for use in medical, life-saving, or life-sustaining applications or for any other application in which the failure of the Vishay product could result in personal injury or death. Customers using or selling Vishay products not expressly indicated for use in such applications do so at their own risk. Please contact authorized Vishay personnel to obtain written terms and conditions regarding products designed for such applications.

No license, express or implied, by estoppel or otherwise, to any intellectual property rights is granted by this document or by any conduct of Vishay. Product names and markings noted herein may be trademarks of their respective owners.