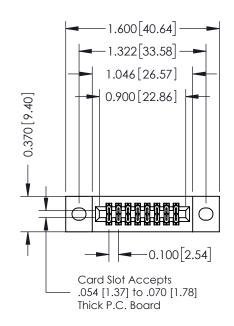
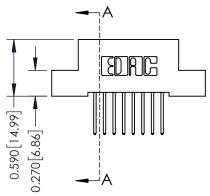
## **Mounting Option**

02-.128 (3.25) Wide Mounting Slots





## **See Accompanying Pages for:**

- Contact Bend Details
- Mounting Options

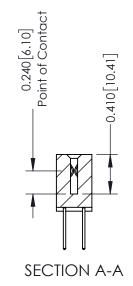
## **Contact Detail**

523-P.C. Tail .025 Sq.(0.64 Sq.) - Tail LG=.400(10.16) .100 [2.54] Contact Spacing x .200 [5.08] Row Spacing THIS IS A C.A.D. GENERATED DRAWING



ISSUE NUMBER

ORIGINAL



J.LEE

342 Assembly

NTS

342 ENG MASTER

DATE: OCT. 06/09

SHEET 1 OF 3

| Part Number: 392-016-523-202 |                  |   |      |  |
|------------------------------|------------------|---|------|--|
|                              |                  |   |      |  |
|                              | TORONTO, ONTARIO | SHALL NOT BE REPRODUCED, OR COPIED OR USED AS THE BASIS FOR THE | DRAW |  |
| YOUR CONNECTION TO           | 07.11.11.107.1   | MANUFACTURE OR SALE OF APPARATUS WITHOUT WRITTEN PERMISSION.    |      |  |

342 / 392 Card Edge Connector

THIS IS A C.A.D. GENERATED DRAWING DO NOT MAKE MANUAL REVISIONS TO MASTER. ISSUE NUMBER

ORIGINAL

1



| 342 / 392 Series Card Edge Connector<br>Contact Bend Detail |   |          | ACAD REFERENCE NO. 342 ENG MASTER |                  |        |  |
|---|---|----------|-----------------------------------|------------------|--------|--|
|   |   |          | J.LEE                             | DATE: OCT. 06/09 |        |  |
| Contact bend betail   |   | CHECKED: |                                   | DATE:            |        |  |
| I   >   | THESE DRAWINGS AND SPECIFICATIONS ARE THE PROPERTY OF EDAC INC.,AND SHALL NOT BE REPRODUCED,OR COPIED OR LISED AS THE BASIS FOR THE | SCALE:   | NTS                               | SHEET :          | 2 OF 3 |  |
|   |   | DRAWING  | NUMBER                            |                  | ISSUE  |  |
| YOUR CONNECTION TO QUALITY & SERVICE                        | MANUFACTURE OR SALE OF APPARATUS  | 3        | 42 Assembly                       |                  | 1      |  |

THIS IS A C.A.D. GENERATED DRAWING DO NOT MAKE MANUAL REVISIONS TO MASTER



ISSUE NUMBER

ORIGINAL

1



| 342 / 392 Card Edge Conne            | ACAD REFERENCE NO. 342 ENG MASTER   |                         |         |        |  |
|--------------------------------------|---|-------------------------|---------|--------|--|
| Mounting Options                     | DRAWN: J.LEE  | DATE: <b>OCT. 06/09</b> |         |        |  |
| Moorning Ophons                      |   | CHECKED:                | DATE:   |        |  |
| EDAC INC                             | THESE DRAWINGS AND SPECIFICATIONS ARE THE PROPERTY OF EDAC INCAND SHALL NOT BE REPRODUCED,OR COPIED OR USED AS THE BASIS FOR THE MANUFACTURE OR SALE OF APPARATUS WITHOUT WRITTEN PERMISSION. | SCALE: NTS              | SHEET : | 3 OF 3 |  |
| TORONTO, ONTARIO                     |   | DRAWING NUMBER          | •       | ISSUE  |  |
| YOUR CONNECTION TO QUALITY & SERVICE |   | 342 Assembly            |         | 1      |  |