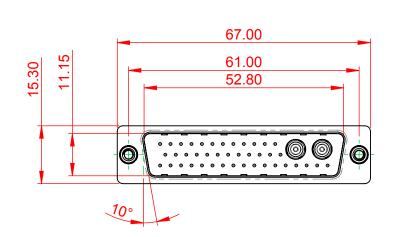


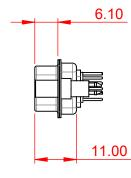
THIS IS A C.A.D. GENERATED DRAWING DO NOT MAKE MANUAL REVISIONS TO MASTER.



ISSUE NUMBER	
ORIGINAL	

(1)





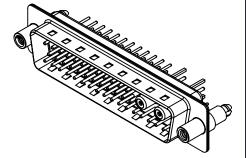
NOTES:

MATERIAL:

HOUSING: THERMOPLASTIC POLYESTER, UL94V-0 SHELL: STEEL, Sn or Ni PLATED CONTACT: COPPER ALLOY SEE ORDERING GUIDE FOR PLATING



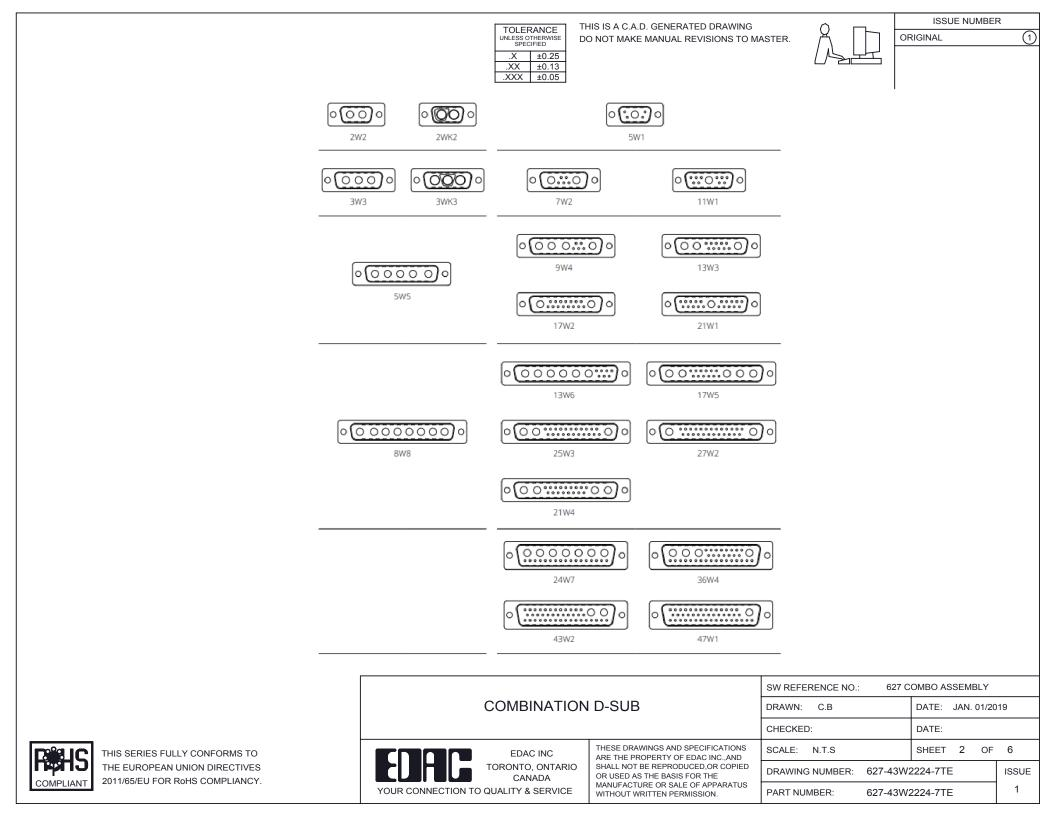
SIGNAL CONTACT CURRENT RATING: 5A PER CONTACT SIGNAL CONTACT RESISTANCE: 10mQ MAX. INSULATOR RESISTANCE: 5000MΩ min. DIELECTRIC WITHSTANDING VOLTAGE: 1000V AC rms



			SW REFERENCE NO.: 627 COMBO ASSEMBLY			
	COMBINATION	DRAWN: C.B	DATE: JAN. 01/20	19		
			CHECKED:	DATE:		
	EDAC INC	THESE DRAWINGS AND SPECIFICATIONS ARE THE PROPERTY OF EDAC INC.,AND	SCALE: (IN C.A.D. 1:1)	SHEET 1 OF	4	
YOUR CONNECTION T	TORONTO, ONTARIO CANADA	SHALL NOT BE REPRODUCED, OR COPIED OR USED AS THE BASIS FOR THE MANUFACTURE OR SALE OF APPARATUS WITHOUT WRITTEN PERMISSION.	DRAWING NUMBER: 627-43W2224-7TE		ISSUE	
	YOUR CONNECTION TO QUALITY & SERVICE		PART NUMBER: 627-43W2	2224-7TE	1	



THIS SERIES FULLY CONFORMS TO THE EUROPEAN UNION DIRECTIVES 2011/65/EU FOR RoHS COMPLIANCY.



THIS IS A C.A.D. GENERATED DRAWING TOLERANCE UNLESS OTHERWISE SPECIFIED DO NOT MAKE MANUAL REVISIONS TO MASTER. .X ±0.25 .XX ±0.13 .XXX ±0.05





5W5 Male

5W5 Female

COMPLIANT

3W3 / 3WK3

8W8 Male

53.30

5W1 Male/Female

7W2 Male/Female





(1)

1

627-43W2224-7TE

21W4 Male/Female

		33.30 3 3 3 3 3 3 4 5 5 5 5 5 5 5 5 5 5 5 5 5		
		11W1 Male/Female	27W2 Male/Female	ē
47.05 	8W8 Female	33.30 18.60 9.70		83.50
		17W2 Male/Female	21W1 Male/Female	2
CURRENT RATING 10A / 2.2 20A / 3.3 30A / 3.7 40A / 4.2	/ ΦA	47.00 23.63 13.85 13.85 0 0 0 0 0 0 0 0 0 0 0 0 0		47.08 23.03 - 23.03 - 25.05 - 25.05
		SW REFERENCE NO.: 627 COMBO ASSEMBLY		
	COMBINA	ATION D-SUB	DRAWN: C.B	DATE: JAN. 01/2019
			CHECKED:	DATE:
THIS SERIES FULLY CONFORMS TO THE EUROPEAN UNION DIRECTIVES	EDAC INC TORONTO, ON CANADA	ARE THE PROPERTY OF EDAC INC., AND	SCALE: N.T.S	SHEET 3 OF 4
2011/65/EU FOR RoHS COMPLIANCY.			DRAWING NUMBER: 627-43W2	2224-7TE ISSUE

	TORONTO, ONTARIO CANADA	SHALL OR US
YOUR CONNECTION	TO QUALITY & SERVICE	MANU WITHO

ISED AS THE BASIS FOR THE UFACTURE OR SALE OF APPARATUS OUT WRITTEN PERMISSION.

PART NUMBER:

 TOLERANCE
 THIS IS A C.A.D. GENERATED DRAWING

 UNLESS OTHERWISE
 DO NOT MAKE MANUAL REVISIONS TO MASTER.

 .X
 ±0.25

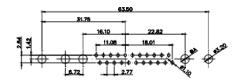




9W4 Male

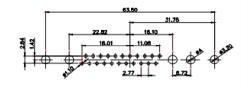


25W3 Male

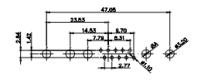


25W3 Female

36W4 Female



13W3 Male





51.00 30.50 13.72 16.62 15.74 15.24 15

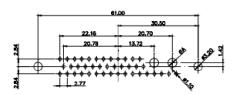


30.50 16.62 15.22 15.24 15

13W6 Male



43W2 Male



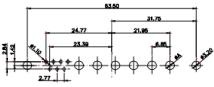


17W5 Female

.XX ±0.13 .XXX ±0.05

9W4 Female

13W3 Female



43W2 Female

47W1 Female

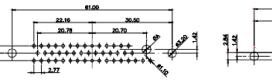


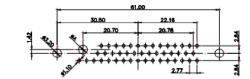
17W5 Male

COMPLIANT



47W1 Male





	SW REFERENCE NO.: 627 COMBO ASSEM			COMBO ASSEMBLY		
	COMBINATION	DRAWN: C.B	DATE: JAN. 01/20	19		
		CHECKED:	DATE:			
THIS SERIES FULLY CONFORMS TO THE EUROPEAN UNION DIRECTIVES 2011/65/EU FOR RoHS COMPLIANCY.	EDAC INC TORONTO, ONTARIO CANADA YOUR CONNECTION TO QUALITY & SERVICE	THESE DRAWINGS AND SPECIFICATIONS ARE THE PROPERTY OF EDAC INC.,AND SHALL NOT BE REPRODUCED,OR COPIED OR USED AS THE BASIS FOR THE MANUFACTURE OR SALE OF APPARATUS WITHOUT WRITTEN PERMISSION.	SCALE: N.T.S	SHEET 4 OF	4	
			DRAWING NUMBER: 627-43W2224-7TE		ISSUE	
			PART NUMBER: 627-43W	2224-7TE	1	