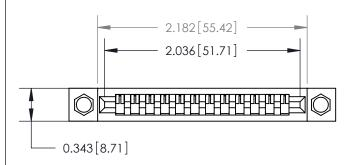
Mounting Option

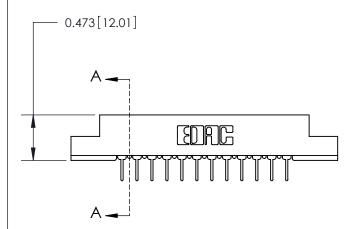
.156 (3.96) Dia. Mounting Holes

Contact Detail

PC Tail .023x.013(0.58x0.33) - Tail LG=.213(5.41)

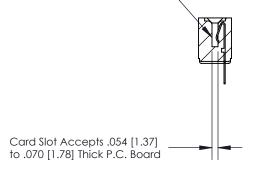
.156 [3.96] Contact Spacing x .200 [5.08] Row Spacing





SECTION A-A

.095 [2.41] Point of Contact (Measured from bottom of Card Slot)



See Accompanying Page for:

Contact Bend Details

807/857 Series High Temp Card Edge Connector Part Number: 807-012-431-104

YOUR CONNECTION TO QUALITY & SERVICE

ACAD REFERENCE NO	. 807 ENG MASTER
DRAWN: J.LEE	DATE: AUG. 11/09
CHECKED:	DATE:
SCALE: NTS	SHEET 1 OF 2
DRAWING NUMBER	ISSUE

807 Assembly

