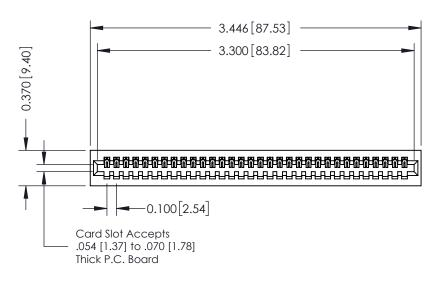
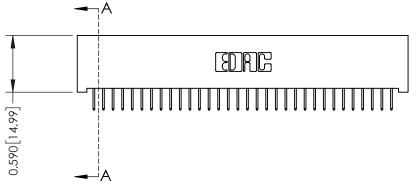
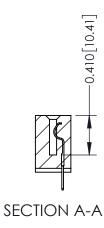
Mounting Option 01-No Mounting Lugs **Contact Detail**

524-P.C. Tail .018 Sq.(0.46 Sq.) - Tail LG=.185(4.70) .100 [2.54] Contact Spacing x .200 [5.08] Row Spacing







See Accompanying Pages for:

- **Contact Bend Details**
- **Mounting Options**

342 / 392 Card Edge Connector
Part Number: 342-032-524-101

YOUR CONNECTION TO QUALITY & SERVICE

	ACAD REFERENCE NO	342 ENG MASTER
	DRAWN: J.LEE	DATE: OCT. 06/09
	CHECKED:	DATE:
	SCALE: NTS	SHEET 1 OF 3
)	DRAWING NUMBER	ISSUE

342 Assembly

THIS IS A C.A.D. GENERATED DRAWING DO NOT MAKE MANUAL REVISIONS TO MASTER. ISSUE NUMBER

ORIGINAL

1



342 / 392 Series Card Edge Connector			ACAD REFERENCE NO. 342 ENG MASTER			
Contact Bend Detail		DRAWN:	J.LEE	DATE: OCT. 06/09		
		CHECKED:		DATE:		
EDAC INC	ONTO, ONTARIO ARE THE PROPERTY OF EDAC INC.,AND SHALL NOT BE REPRODUCED,OR COPIED OR USED AS THE BASIS FOR THE MANUFACTURE OR SALE OF APPARATUS	SCALE:	NTS	SHEET :	2 OF 3	
TORONTO, ONTARIO		DRAWING	NUMBER		ISSUE	
YOUR CONNECTION TO QUALITY & SERVICE		3	42 Assembly		1	

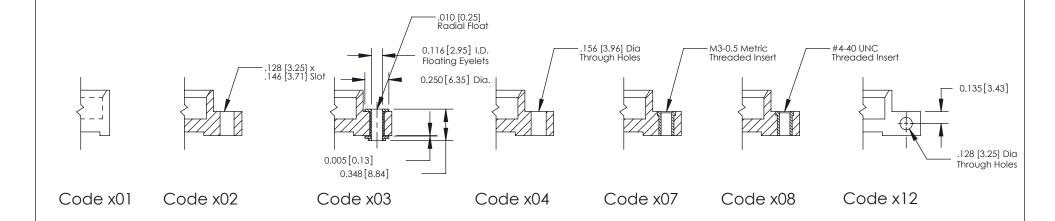
THIS IS A C.A.D. GENERATED DRAWING
DO NOT MAKE MANUAL REVISIONS TO MASTER



SSUE NUMBER

DRIGINAL

1



342 / 392 Card Edge Connector			ACAD REFERENCE NO. 342 ENG MASTER				
Mounting Options		DRAWN:	J.LEE	DATE: O	CT. 06/09		
		CHECKED	:	DATE:			
EDAC INC	THESE DRAWINGS AND SPECIFICATIONS ARE THE PROPERTY OF EDAC INC.,AND SHALL NOT BE REPRODUCED,OR COPIED OR USED AS THE BASIS FOR THE MANUFACTURE OR SALE OF APPARATUS WITHOUT WRITTEN PERMISSION.	SCALE:	NTS	SHEET ;	3 OF 3		
TORONTO, ONTARIO		DRAWING	NUMBER		ISSUE		
YOUR CONNECTION TO QUALITY & SERVICE		34	42 Assembly		1		