Mounting Option

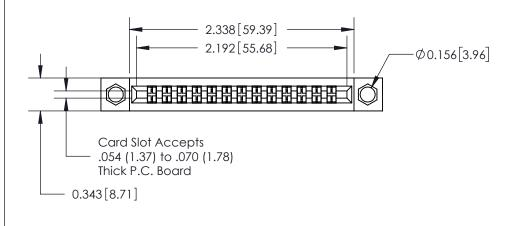
178-In-Line Card Guides

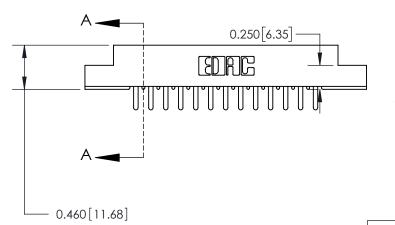
Contact Detail

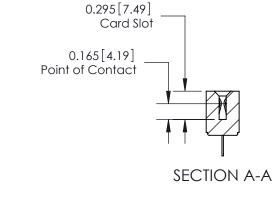
520-P.C. Tail .046x.015(1.17x0.38) - Tail LG.=.213(5.41) .156 [3.96] Contact Spacing with Single Centreline Row











306 / 316 / 356 Card Edge Connector Part Number: 356-013-520-178

-0.126[3.20]

YOUR CONNECTION TO QUALITY & SERVICE

CANADA

ACAD REFERENCE NO. 306 ENG MASTER					
DRAWN: J.LEE	DATE: SEPT. 14/09				
CHECKED:	DATE:				
SCALE: NTS	SHEET 1 OF 3				
DRAWING NUMBER	ISSUE				
00/ 4	,				

306 Assembly

See Accompanying Pages for:

- **Mounting Options**
- **Features and Specifications**



ISSUE NU

ORIGINAL

Features

- 316/306/356 Series UL Recognized
- .156 (3.96) Contact Spacing with Single Centreline Row
- Accepts .062 (1.57) Nominal Thickness P.C. Board
- Low Profile Insulator Body .460 (11.68)
- Contact Termination Options include P.C. Tail, Wire Hole & Wire Wrap
- Large Variety of Mounting Options
- Pre-assembled Card Guides Available
- Accepts Between Contact and In-Contact Polarizing Keys

Specifications

- Insulator Material: Thermoplastic Polyester, UL 94V-0
- Contact Material: Copper Alloy
- Contact Plating: Gold on the Mating Area, Tin on the Contact Tails, Nickel Underplate
- Current Rating: 5 Amperes Continuous
- Contact Resistance: 10 Milliohms Maximum
- Dielectric Withstanding Voltage: 1800 V AC rms at Sea Level Between Adjacent Contacts
- Insulation Resistance: 5000 Megohms Minimum
- Operating Temperature: -65 to +105 Degrees C
- Insertion Force: 16 oz (4.45 N) Maximum per Contact Pair when Tested with a .070 (1.78) Thick Gauge
- Withdrawal Force: 1 oz (0.28 N) Minimum per Contact Pair when Tested with a .054 (1.37) Thick Gauge

306 / 316 / 356 Card Edge Connector Features and Specifications		ACAD REFERENCE NO. 306 ENG MASTER			
		DRAWN:	J.LEE	DATE: SEP	'T. 14/09
		CHECKED:		DATE:	
	I (II) III I III I I I I I I I I I I I	SCALE:	NTS	SHEET ;	3 OF 3
I S S S C CORONIO, ONIARIO	SHALL NOT BE REPRODUCED, OR COPIED OR USED AS THE BASIS FOR THE	DRAWING	NUMBER		ISSUE
CANADA CANADA	TION TO QUALITY & SERVICE WITHOUT WRITTEN PERMISSION.	3	06 Assembly		1