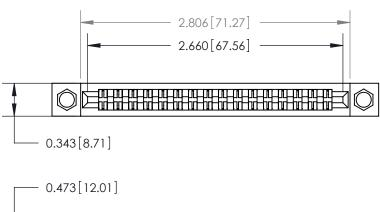
Mounting Option

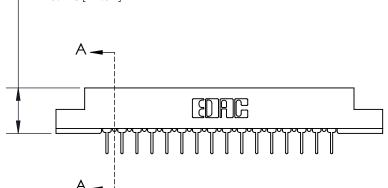
.156 (3.96) Dia. Mounting Holes

Contact Detail

PC Tail .023x.013(0.58x0.33) - Tail LG=.213(5.41)

.156 [3.96] Contact Spacing x .200 [5.08] Row Spacing

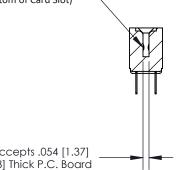






SECTION A-A

.095 [2.41] Point of Contact (Measured from bottom of Card Slot)



Card Slot Accepts .054 [1.37] to .070 [1.78] Thick P.C. Board

See Accompanying Page for:

Contact Bend Details

807/857 Serie	High Temp Card Edge Connector
Part Number	857-032-524-204

YOUR CONNECTION TO QUALITY & SERVICE

807 ENG MASTER J.LEE DATE: AUG. 11/09 SHEET 1 OF 2 NTS

807 Assembly

