

2S7WB 3RP series

2W - Single/Dual Output - Wide Input - Isolated & Regulated SIP Package



DC-DC Converter

2 Watt

- → 7PIN SIP package
- 2:1 Wide input voltage range
- # High Efficiency up to 80%
- Regulated output types
- ♠ Internal SMD construction
- Operating temperature: -40°C to +85°C
- Short circuit protection (SCP)
- ⊕ RoHS Compliance
- No external component required
- Industry standard pinout

The 2S7WB series are specially designed for applications where a group of polar power supplies are isolated from the input power supply in a distributed power supply system on a circuit board.

These products apply to:

- Where the voltage of the input power supply is wide range (voltage range ≤2:1)
- Where isolation is necessary between input and output (isolation voltage ≤3000VDC);
- 3) Where the regulation of the output voltage and the output ripple noise are





Common specifications	
Input voltage range:	2:1
Filter:	Capacitor
Short circuit protection:	Continuous
Cooling:	Free air convection
Operation temperature range:	-40°C~+85°C
Storage temperature range:	-55°C ~+125°C
Storage humidity range:	< 95%
Temperature coefficient:	0.03 %/°C MAX (full load)
Switching Frequency:	100kHz TYP
Case material:	DAP
MTBF (MIL-HDBK 217F):	+25°C: 1500000 hours
Weight:	2.7g

Isolation specifications						
Item	Test condition	Min	Тур	Max	Units	
Isolation voltage	Tested for 1 second	3000		VDC		
Isolation resistance	500VDC	1000			ΜΩ	

Output specifications						
Item	Test condition Min 1		Тур	Max	Units	
100% full load				±5	%	
Line regulation	Regulated		±0.5		%	
Load regulation	Regulated		±1.5		%	
Output ripple & noise	20MHz Bandwidth • 5V, 9V • 12-24V			100 1% of Vout	mVp- p mVp- p	
Transient response setting time	50% load step 350 change		350		us	

Example:

2S7WB_0505S3RP

- 2 = 2Watt; S7 = SIP7; W = 2:1 Input; A = Pinning; 5 Vin; 5Vout;
- S = Single Output; 3 = 3000 VDC Isolation; R = Regulated Output;
- P = Short circuit protection (SCP)

Note:

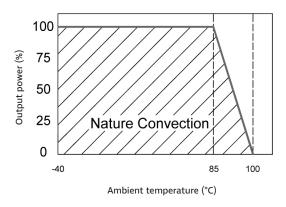
- 1. Operation under minimum load will not damage the converter; However, they may not meet all specification listed.
- 2. All specifications measured at Ta = 25°C, humidity <75%, nominal input voltage and rated output load unless otherwise specified.
- 3. In this datasheet, all the test methods of indications are based on corporate standards

Part Number	Input Voltage Range [V]	Output Voltage [VDC]	Output Current [mA]	Efficiency [%, max]
2S7WB_0505S3RP	4.5-9	5	400	70
2S7WB_0509S3RP	4.5-9	9	222	72
2S7WB_0512S3RP	4.5-9	12	167	75
2S7WB_0515S3RP	4.5-9	15	133	78
2S7WB_0524S3RP	4.5-9	24	84	80
2S7WB_1205S3RP	9-18	5	400	75
2S7WB_1209S3RP	9-18	9	222	78
2S7WB_1212S3RP	9-18	12	167	80
2S7WB_1215S3RP	9-18	15	133	80
2S7WB_1224S3RP	9-18	24	84	83
2S7WB_2405S3RP	18-36	5	400	76
2S7WB_2409S3RP	18-36	9	222	78
2S7WB_2412S3RP	18-36	12	167	80
2S7WB_2415S3RP	18-36	15	133	80
2S7WB_2424S3RP	18-36	24	84	83

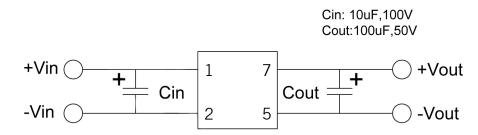
2S7WB 3RP series

2W - Single/Dual Output - Wide Input - Isolated & Regulated SIP Package

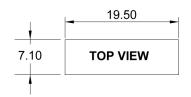
Derating graph

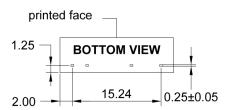


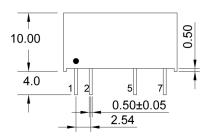
Recommended test circuit



Mechanical dimensions







Note: Unit: mm[inch] Unless otherwise specified, all tolerances: ± 0.25mm

PIN connection:

PIN	1	2 5		7	
Single	+Vin	-Vin	-Vout	+Vout	