Mounting Option
In-Line Card Guides

Contact Detail

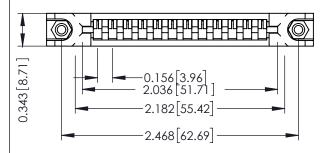
Wire Wrap .046x.013(1.17x0.33) - Tail LG=.708(17.98) .156 [3.96] Contact Spacing x .200 [5.08] Row Spacing

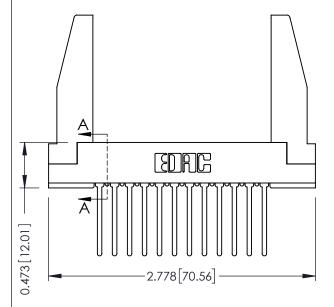
THIS IS A C.A.D. GENERATED DRAWING

ER.

ISSUE NUMBER

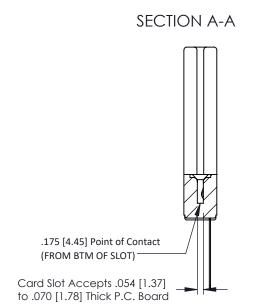
ORIGINAL





See Accompanying Pages for:

- Contact Bend Details
- Mounting Options





	ACAD REFERENCE NO. 307 ENG MASTER		
	DRAWN: J.LEE	DATE: AU	G. 11/09
	CHECKED:	DATE:	
S ND PIED	SCALE: NTS	SHEET	1 OF 3
	DRAWING NUMBER		ISSUE
JS	307 Assembly		1



