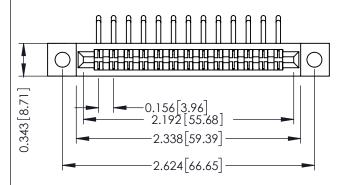
Mounting Option
.128 (3.25) Dia. Mounting Holes

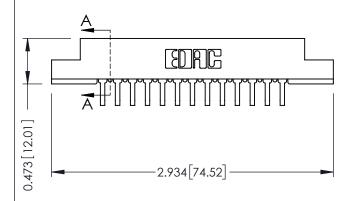
Contact Detail

90 Degree Bend (Code 522 and 540 Contacts) .156 [3.96] Contact Spacing x .200 [5.08] Row Spacing THIS IS A C.A.D. GENERATED DRAWING DO NOT MAKE MANUAL REVISIONS TO MAS

ISSUE NU

ORIGINA





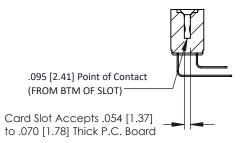
See Accompanying Pages for:

- Contact Bend Details
- Mounting Options

SECTION A-A

307 ENG MASTER
DATE: AUG. 11/09

SHEET 1 OF 3



J.LEE

307 Assembly

NTS

307 / 357 Card Edge Connector Part Number: 357-026-559-202			AC A
			DRA
Pari Number: 337-026-339-202		СНІ	
	EDAC INC	THESE DRAWINGS AND SPECIFICATIONS ARE THE PROPERTY OF EDAC INC.,AND SHALL NOT BE REPRODUCED,OR COPIED OR USED AS THE BASIS FOR THE	SCA
	TORONTO, ONTARIO CANADA		DRA

YOUR CONNECTION TO QUALITY & SERVICE WITHOUT WRITTEN PERMISSION.



