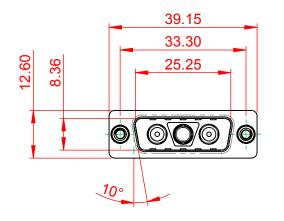


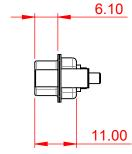
THIS IS A C.A.D. GENERATED DRAWING DO NOT MAKE MANUAL REVISIONS TO MASTER.



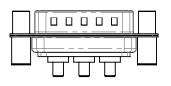
ISSUE NUMBER ORIGINAL

(1)





NOTES:



MATERIAL: HOUSING: THERMOPLASTIC POLYESTER, UL94V-0 SHELL: STEEL, Sn or Ni PLATED CONTACT: COPPER ALLOY SEE ORDERING GUIDE FOR PLATING

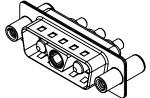
OPERATING TEMPERATURE: -55°C ~ 125°C

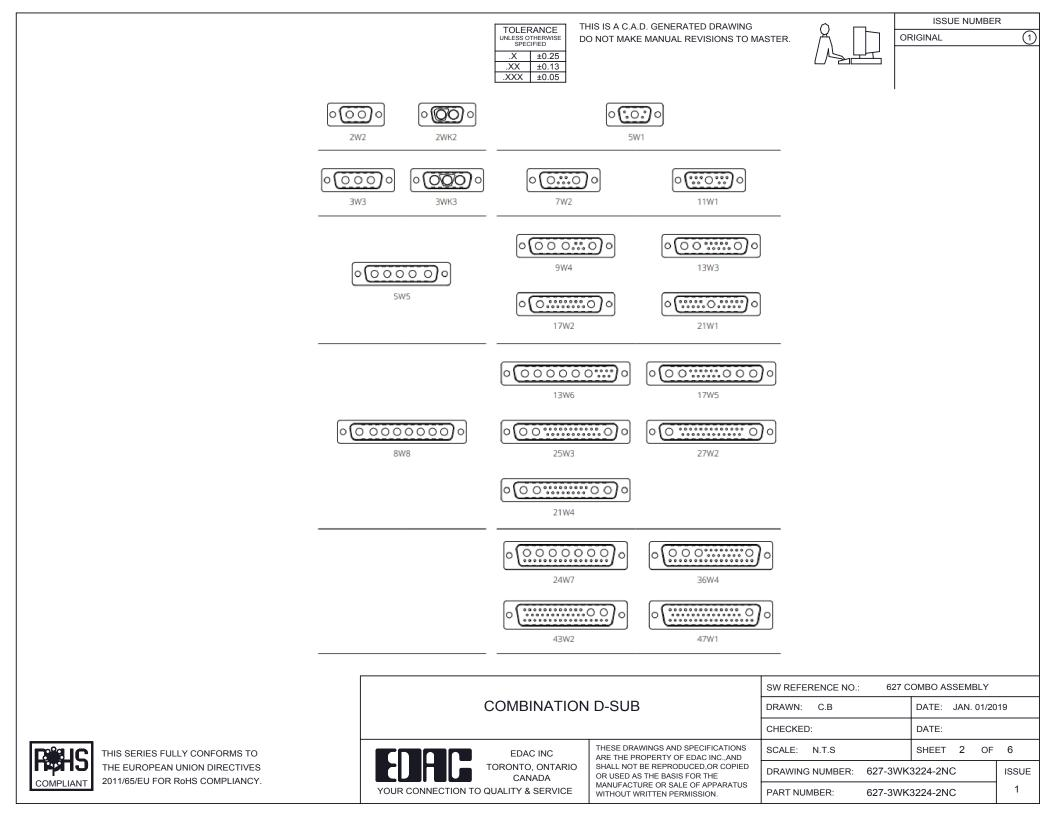
SIGNAL CONTACT CURRENT RATING: 5A PER CONTACT SIGNAL CONTACT RESISTANCE: 10mQ MAX. INSULATOR RESISTANCE: 5000MΩ min. DIELECTRIC WITHSTANDING VOLTAGE: 1000V AC rms

	COMBINATION D-SUB		SW REFERENCE NO.: 627 COMBO ASSEMBLY			
			DRAWN: C.B	DATE: JAN. 01/20	19	
			CHECKED: DATE:		E:	
	EDAC INC	THESE DRAWINGS AND SPECIFICATIONS ARE THE PROPERTY OF EDAC INC. AND	SCALE: (IN C.A.D. 1:1)	SHEET 1 OF	4	
	YOUR CONNECTION TO QUALITY & SERVICE	SHALL NOT BE REPRODUCED, OR COPIED OR USED AS THE BASIS FOR THE MANUFACTURE OR SALE OF APPARATUS WITHOUT WRITTEN PERMISSION.	DRAWING NUMBER: 627-3WK3224-2NC		ISSUE	
Y			PART NUMBER: 627-3	VK3224-2NC	1	



THIS SERIES FULLY CONFORMS TO THE EUROPEAN UNION DIRECTIVES 2011/65/EU FOR RoHS COMPLIANCY.





THIS IS A C.A.D. GENERATED DRAWING TOLERANCE UNLESS OTHERWISE SPECIFIED DO NOT MAKE MANUAL REVISIONS TO MASTER. .X ±0.25 .XX ±0.13 .XXX ±0.05



(1)

2W2 / 2WK2

5W5 Male

5W5 Female

3W3 / 3WK3

5W1 Male/Female

7W2 Male/Female





21W4 Male/Female



27W2 Male/Female




21W1 Male/Female

14.48			↓ + + + + + + + + + + + + + + + + + + +	F
		11W	1 Male/Female	27
	8W8 Female			
23.63 - 14.46 - 98 - 98 - 98				425 421
+ shan t+	18-81 1-264-1 18-81	17W	2 Male/Female	21
CURRENT RATIN 10A / 2.2 20A / 3.3 30A / 3.7 40A / 4.2	G / ØA	2.4	47.05 23.05 13.85 	
				SW REFERENC
	COMBIN	COMBINATION D-SUB		DRAWN: C.E
				CHECKED:
ES FULLY CONFORMS TO	EDAC		THESE DRAWINGS AND SPECIFICATIONS ARE THE PROPERTY OF EDAC INC.,AND	SCALE: N.T.
PEAN UNION DIRECTIVES		ONTARIO	SHALL NOT BE REPRODUCED, OR COPIED	DRAWING NUM

CANADA

YOUR CONNECTION TO QUALITY & SERVICE



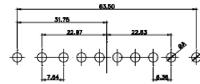
R #HS	THIS SERIES FUL THE EUROPEAN
COMPLIANT	2011/65/EU FOR

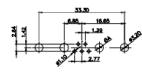


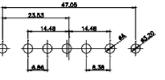
	CHECKED:
THESE DRAWINGS AND SPECIFICATIONS ARE THE PROPERTY OF EDAC INC.,AND	SCALE: N.T.S
SHALL NOT BE REPRODUCED, OR COPIED OR USED AS THE BASIS FOR THE	DRAWING NUMBER:
MANUFACTURE OR SALE OF APPARATUS WITHOUT WRITTEN PERMISSION.	PART NUMBER:

REFERENCE NO .:	627 COMBO ASSEMBLY
WN: C.B	DATE: JAN. 01/2019
CKED:	DATE:
LE: N.T.S	SHEET 3 OF 4
WING NUMBER: 62	27-3WK3224-2NC ISSUE
T NUMBER: 6	27-3WK3224-2NC 1
	• • • •

8W8 Male







47.0

THIS IS A C.A.D. GENERATED DRAWING TOLERANCE UNLESS OTHERWISE SPECIFIED DO NOT MAKE MANUAL REVISIONS TO MASTER. .X ±0.25



25W3 Female

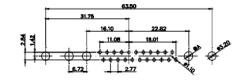
36W4 Female





25W3 Male



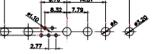



47.02 23.53 14.51 9.70 1 82 7.79 33

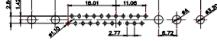
.XX ±0.13 .XXX ±0.05

9W4 Female

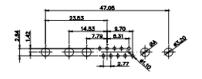
13W3 Female





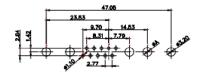


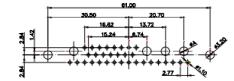
13W3 Male





20.70 30.50 13.72 16.62 15.24





13W6 Male

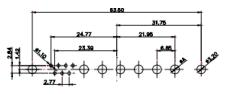


43W2 Male



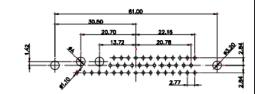


17W5 Female



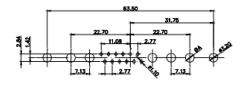
43W2 Female

47W1 Female

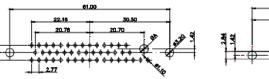



17W5 Male

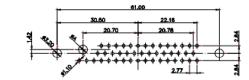
COMPLIANT



47W1 Male







		SW REFERENCE NO.: 627 COMBO ASSEMBLY			
	COMBINATION	DRAWN: C.B	DATE: JAN. 01/20	19	
			CHECKED:	DATE:	
THIS SERIES FULLY CONFORMS TO	EDAC INC	THESE DRAWINGS AND SPECIFICATIONS ARE THE PROPERTY OF EDAC INC.,AND SHALL NOT BE REPRODUCED,OR COPIED OR USED AS THE BASIS FOR THE MANUFACTURE OR SALE OF APPARATUS WITHOUT WRITTEN PERMISSION.	SCALE: N.T.S	SHEET 4 OF	4
THE EUROPEAN UNION DIRECTIVES 2011/65/EU FOR R₀HS COMPLIANCY.	TORONTO, ONTARIO CANADA		DRAWING NUMBER: 627-3WK	3224-2NC	ISSUE
	YOUR CONNECTION TO QUALITY & SERVICE		PART NUMBER: 627-3WK	3224-2NC	1