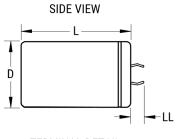


a YAGEO company

ELD397M400AS6AA

ELD, Aluminum Electrolytic, 390 uF, 20%, 400 VDC, -25/+105°C

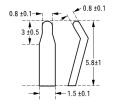


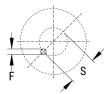






PCB LAYOUT





Click here for the 3D model.

| Dimensions | , |
|------------|----------------|
| D | 30mm +1.0mm |
| L | 50mm +2.0mm |
| S | 10mm +/-0.5mm |
| LL | 5.8mm +/-1mm |
| F | 1.5mm +/-0.1mm |

| Packaging Specifications | | |
|--------------------------|-----------|--|
| Packaging | Bulk, Bag | |
| Packaging Quantity | 200 | |

| General Information | |
|---------------------|--------------------------------|
| Series | ELD |
| Dielectric | Aluminum Electrolytic |
| Description | Snap-In, Aluminum Electrolytic |
| RoHS | Yes |
| Lead | 2 Pin |
| AEC-Q200 | No |

| Specifications | |
|-----------------------|--------------------------|
| Capacitance | 390 uF |
| Capacitance Tolerance | 20% |
| Voltage DC | 400 VDC, 450 VDC (Surge) |
| Temperature Range | -25/+105°C |
| Rated Temperature | 105°C |
| Life | 3000 Hrs |
| Dissipation Factor | 15% 120Hz 20C |
| Resistance | 0.51 Ohms (120Hz 20C) |
| Ripple Current | 1.7 Amps (120Hz 105C) |
| Leakage Current | 3 mA (5min 20°C) |

Statements of suitability for certain applications are based on our knowledge of typical operating conditions for such applications, but are not intended to constitute - and we specifically disclaim - any warranty concerning suitability for a specific customer application or use. This Information is intended for use only by customers who have the requisite experience and capability to determine the correct products for their application. Any technical advice inferred from this Information or otherwise provided by us with reference to the use of our products is given gratis, and we assume no obligation or liability for the advice given or results obtained.