

THIS IS A C.A.D. GENERATED DRAWING DO NOT MAKE MANUAL REVISIONS TO MASTER.

Å	
]

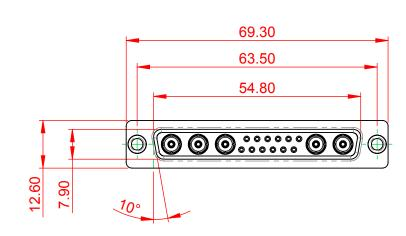
ISSUE NUMBER ORIGINAL

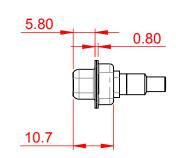
> OF 4

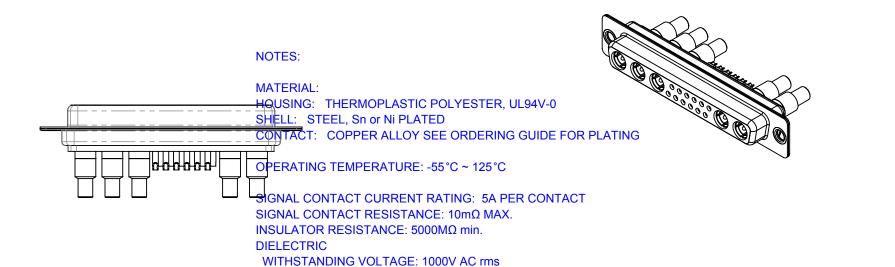
> > ISSUE

1

(1)





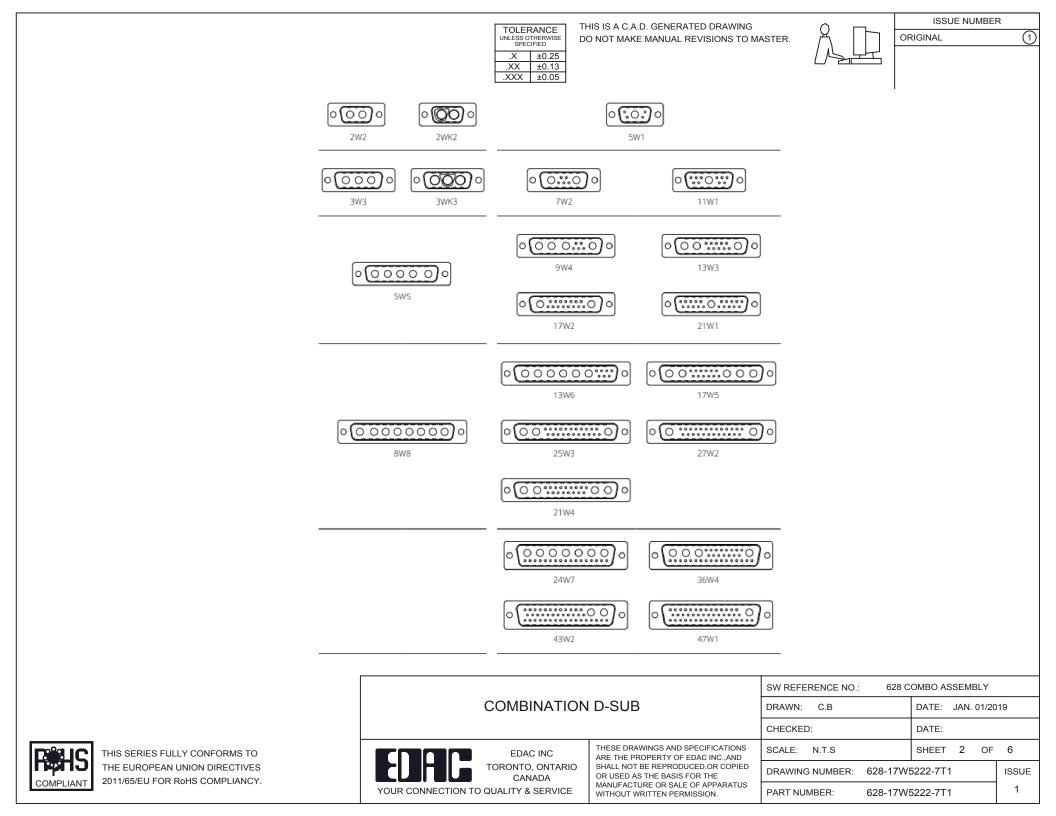


SW REFERENCE NO .: 628 COMBO ASSEMBLY COMBINATION D-SUB DRAWN: C.B DATE: JAN. 01/2019 CHECKED: DATE: THESE DRAWINGS AND SPECIFICATIONS SCALE: (IN C.A.D. 1:1) SHEET 1 ARE THE PROPERTY OF EDAC INC. AND lO SHALL NOT BE REPRODUCED, OR COPIED 628-17W5222-7T1 DRAWING NUMBER: OR USED AS THE BASIS FOR THE MANUFACTURE OR SALE OF APPARATUS F PART NUMBER: 628-17W5222-7T1 WITHOUT WRITTEN PERMISSION.



THIS SERIES FULLY CONFORMS TO THE EUROPEAN UNION DIRECTIVES 2011/65/EU FOR RoHS COMPLIANCY.

YOUR CONNECTION	EDAC INC TORONTO, ONTARI CANADA N TO QUALITY & SERVICE



THIS IS A C.A.D. GENERATED DRAWING TOLERANCE UNLESS OTHERWISE SPECIFIED DO NOT MAKE MANUAL REVISIONS TO MASTER. .X ±0.25 .XX ±0.13 .XXX ±0.05



(1)

2W2 / 2WK2

3W3 / 3WK3

5W1 Male/Female

7W2 Male/Female





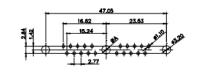
21W4 Male/Female



27W2 Male/Female



21W1 Male/Female

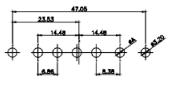


		11W1 Male/Female	2
47.05 23.03 14.49 90 90 93 ²⁰ 93 ²⁰	8W8 Female 31.75 22.87 4 4 4 4 4 4 4 4 4 4		2.84
CURRENT RATING / 10A / 2.2 20A / 3.3 30A / 3.7 40A / 4.2	ØA	17W2 Male/Female	2
	COMBINA	TION D-SUB	SW REFERE
		THESE DRAWINGS AND SPECIFICATIONS	CHECKED: SCALE: N
ERIES FULLY CONFORMS TO JROPEAN UNION DIRECTIVES 5/EU FOR RoHS COMPLIANCY.	EDAC INC TORONTO, ON CANADA	TARIO SHALL NOT BE REPRODUCED, OR COPIED OR USED AS THE BASIS FOR THE	DRAWING N
	YOUR CONNECTION TO QUALITY & SEF	VICE MANUFACTURE OR SALE OF APPARATUS	PART NUMB

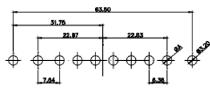
	SW REFERENCE NO.: 628 COMBO ASSEMBLY			
	DRAWN: C.B		DATE: JAN. 01/20	019
	CHECKED:		DATE:	
	SCALE: N.T.S		SHEET 3 OF	4
)	DRAWING NUMBER:	628-17W	5222-7T1	ISSUE
	PART NUMBER:	628-17W	5222-7T1	1

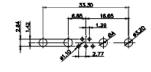
5W5 Male

5W5 Female



8W8 Male





WITHOUT WRITTEN PERMISSION.



THIS SERIES THE EUROPE 2011/65/EU FOR RoHS COMPLIANCY.

THIS IS A C.A.D. GENERATED DRAWING TOLERANCE UNLESS OTHERWISE SPECIFIED DO NOT MAKE MANUAL REVISIONS TO MASTER.





9W4 Male



25W3 Male



47.02 23.53 14.51 9.70 7.79 김 영



36W4 Female



13W3 Male





20.70 30.50 13.72 16.62 김 목





13W6 Male



43W2 Male





17W5 Female

.X ±0.25 .XX

±0.13 .XXX ±0.05

9W4 Female

13W3 Female



43W2 Female

47W1 Female

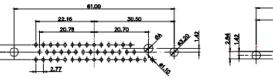


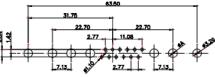
17W5 Male

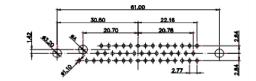
COMPLIANT











		SW REFERENCE NO.: 628 COMBO ASSEMBLY			
	COMBINATION D-SUB		DRAWN: C.B	DATE: JAN. 01/20)19
			CHECKED:	DATE:	
THIS SERIES FULLY CONFORMS TO THE EUROPEAN UNION DIRECTIVES 2011/65/EU FOR RoHS COMPLIANCY.	TORONTO, ONTARIO CANADA	THESE DRAWINGS AND SPECIFICATIONS ARE THE PROPERTY OF EDAC INC.,AND SHALL NOT BE REPRODUCED,OR COPIED OR USED AS THE BASIS FOR THE MANUFACTURE OR SALE OF APPARATUS WITHOUT WRITTEN PERMISSION.	SCALE: N.T.S	SHEET 4 OF	4
			DRAWING NUMBER: 628-17W5222-7T1		ISSUE
			PART NUMBER: 628-17W	5222-7T1	1