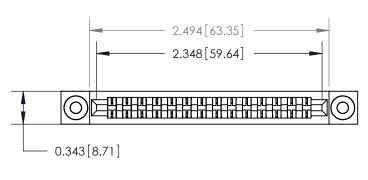
**Mounting Option** 

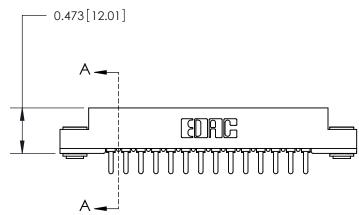
.116 (2.95) I.D. Floating Eyelets

## **Contact Detail**

PC Tail .046x.014(1.17x0.36) - Tail LG=.213(5.41)

.156 [3.96] Contact Spacing x .200 [5.08] Row Spacing

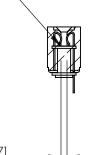






**SECTION A-A** 

.175 [4.45] Point of Contact (Measured from bottom of Card Slot)



Card Slot Accepts .054 [1.37] to .070 [1.78] Thick P.C. Board

**See Accompanying Page for:** 

**Contact Bend Details** 

807/857	eries High Temp Card Edge Connecto	r
Part Number: 857-014-521-103		

YOUR CONNECTION TO QUALITY & SERVICE

ACAD REFERENCE NO	. 807 ENG MASTER
DRAWN: J.LEE	DATE: AUG. 11/09
CHECKED:	DATE:
SCALE: NTS	SHEET 1 OF 2
DRAWING NUMBER	ISSUE

807 Assembly

