**Mounting Option** 

**Contact Detail** 

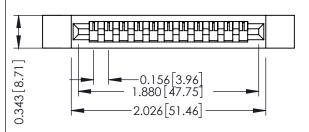
.128 (3.25) Dia. Side Mounting Holes Wire Hole .087x.013(2.21x0.33) - Tail LG=.282(7.16) .156 [3.96] Contact Spacing x .200 [5.08] Row Spacing

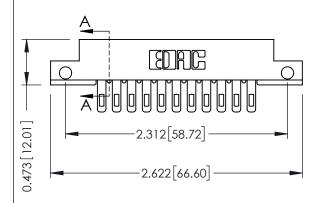
THIS IS A C.A.D. GENERATED DRAWING DO NOT MAKE MANUAL REVISIONS TO MASTER.



ISSUE NUMBER ORIGINAL

1





## **See Accompanying Pages for:**

- **Contact Bend Details**
- **Mounting Options**

SECTION A-A

307 ENG MASTER

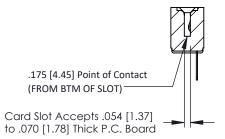
OF 3

**ISSUE** 

DATE: AUG. 11/09

DATE:

SHEET 1



ACAD REFERENCE NO.

NTS

DRAWING NUMBER

J.LEE

307 Assembly

DRAWN:

SCALE:

CHECKED:

307 / 357 Card Edge Connector Part Number: 357-011-405-112		
EDNG	EDAC INC TORONTO, ONTARIO CANADA	THESE DRAWINGS AND SPECIFICATIONS ARE THE PROPERTY OF EDAC INC.,AND SHALL NOT BE REPRODUCED,OR COPIED OR USED AS THE BASIS FOR THE MANUFACTURE OR SALE OF APPARATUS

WITHOUT WRITTEN PERMISSION.

YOUR CONNECTION TO QUALITY & SERVICE



