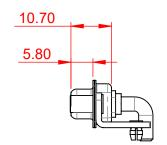


| TOLERANCE<br>UNLESS OTHERWISE<br>SPECIFIED |       |  |  |  |  |
|--|-------|--|--|--|--|
| .X   | ±0.25 |  |  |  |  |
| .XX  | ±0.13 |  |  |  |  |
| .XXX                                       | ±0.05 |  |  |  |  |

THIS IS A C.A.D. GENERATED DRAWING DO NOT MAKE MANUAL REVISIONS TO MASTER.



ISSUE NUMBER ORIGINAL



NOTES:

MATERIAL:

**HOUSING:** THERMOPLASTIC POLYESTER, UL94V-0

SHELL: STEEL, TIN PLATED

**CONTACT:** COPPER ALLOY, GOLD FLASH PLATED

**OPERATING TEMPERATURE:** -55°C ~ 125°C

POWER/CO-AX CONTACT RATING: 40A (CURRENT)

(IF PRESENT)

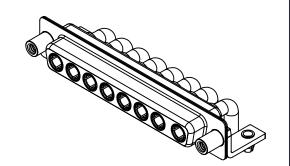
SIGNAL CONTACT CURRENT RATING: 5A PER CONTACT

SIGNAL CONTACT RESISTANCE:  $10m\Omega$  MAX.

**INSULATOR RESISTANCE:** 5000MΩ min.

**DIELECTRIC** 

WITHSTANDING VOLTAGE: 1000V AC rms



| ı |
|---|

COMPLIANT

10.67 3.20

> THIS SERIES FULLY CONFORMS TO THE EUROPEAN UNION DIRECTIVES 2011/65/EU FOR RoHS COMPLIANCY.





**EDAC INC** TORONTO, ONTARIO CANADA

THESE DRAWINGS AND SPECIFICATIONS ARE THE PROPERTY OF EDAC INC..AND SHALL NOT BE REPRODUCED, OR COPIED OR USED AS THE BASIS FOR THE MANUFACTURE OR SALE OF APPARATUS WITHOUT WRITTEN PERMISSION.

| SW REFERENCE NO.: 630 COMBO ASSEMBLY |                  |        |  |
|--------------------------------------|------------------|--------|--|
| DRAWN: C.B                           | DATE: JAN. 01/20 | 19     |  |
| CHECKED:                             | DATE:            |        |  |
| SCALE: (IN C.A.D. 1:1)               | SHEET 1 OF       | 2      |  |
| DDAMING NUMBER: 630 014/0            | 240 475          | ICCLIE |  |

DRAWING NUMBER: 630-8W8-240-4T5 ISSUE PART NUMBER: 630-8W8-240-4T5

TOLERANCE UNLESS OTHERWISE SPECIFIED

.X ±0.25 .XX ±0.13 .XXX ±0.05

THIS IS A C.A.D. GENERATED DRAWING DO NOT MAKE MANUAL REVISIONS TO MASTER.



ISSUE NUMBER (1) ORIGINAL

00 2W2





5W1

00000 3W3







00000 5W5





13W3



000000:::

13W6





17W5








0000000

21W4









43W2

47W1

**COMBINATION D-SUB** 



EDAC INC TORONTO, ONTARIO CANADA

THESE DRAWINGS AND SPECIFICATIONS ARE THE PROPERTY OF EDAC INC..AND SHALL NOT BE REPRODUCED,OR COPIED OR USED AS THE BASIS FOR THE MANUFACTURE OR SALE OF APPARATUS WITHOUT WRITTEN PERMISSION.

|   | SW REFERENCE NO.:               | 630 COMBO ASSEMBLY |       |       |       |    |
|---|---------------------------------|--------------------|-------|-------|-------|----|
|   | DRAWN: C.B                      |                    | DATE: | JAN.  | 01/20 | 19 |
|   | CHECKED:                        |                    | DATE: |       |       |    |
|   | SCALE: N.T.S                    |                    | SHEET | 2     | OF    | 2  |
| ) | DRAWING NUMBER: 630-8W8-240-4T5 |                    |       | ISSUE |       |    |

630-8W8-240-4T5

PART NUMBER:

COMPLIANT