

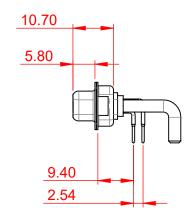
| OLERANCE NLESS OTHERWISE SPECIFIED | | THIS IS A |
|--|-------|-----------|
| .X | ±0.25 | |
| .XX | ±0.13 | |

.XXX ±0.05

THIS IS A C.A.D. GENERATED DRAWING DO NOT MAKE MANUAL REVISIONS TO MASTER.



ISSUE NUMBER
ORIGINAL 1



NOTES:

MATERIAL:

HOUSING: THERMOPLASTIC POLYESTER, UL94V-0

SHELL: STEEL, TIN PLATED

CONTACT: COPPER ALLOY, GOLD FLASH PLATED

OPERATING TEMPERATURE: -55°C ~ 125°C

POWER/CO-AX CONTACT RATING: 30A (CURRENT)

(IF PRESENT)

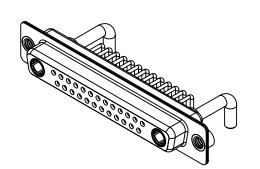
SIGNAL CONTACT CURRENT RATING: 5A PER CONTACT

SIGNAL CONTACT RESISTANCE: $10m\Omega$ MAX.

INSULATOR RESISTANCE: $5000M\Omega$ min.

DIELECTRIC

WITHSTANDING VOLTAGE: 1000V AC rms



R#HS

20.33

THIS SERIES FULLY CONFORMS TO THE EUROPEAN UNION DIRECTIVES 2011/65/EU FOR RoHS COMPLIANCY.





THESE DRAWINGS AND SPECIFICATIONS
ARE THE PROPERTY OF EDAC INC.,AND
SHALL NOT BE REPRODUCED,OR COPIED
OR USED AS THE BASIS FOR THE
MANUFACTURE OR SALE OF APPARATUS
WITHOUT WRITTEN PERMISSION.

| SW REFERENCE NO.: 630 C | OMBO ASSEMBLY | | | |
|--------------------------|--------------------|--|--|--|
| DRAWN: C.B | DATE: JAN. 01/2019 | | | |
| CHECKED: | DATE: | | | |
| SCALE: (IN C.A.D. 1:1) | SHEET 1 OF 2 | | | |
| DRAWING NUMBER: 630-27W2 | 2250-3TA ISSUE | | | |

630-27W2250-3TA

PART NUMBER:

TOLERANCE UNLESS OTHERWISE SPECIFIED

.X ±0.25 .XX ±0.13 .XXX ±0.05

THIS IS A C.A.D. GENERATED DRAWING DO NOT MAKE MANUAL REVISIONS TO MASTER.



ISSUE NUMBER (1) **ORIGINAL**

00 2W2

2WK2

o€:

5W1

00000 3W3

0000) 3WK3

0...0 7W2

...0...

11W1

00000 5W5

0000::0 9W4

000::::0

13W3

0......

..... 21W1

17W2

000000::: 13W6

000000

17W5

00000000 8W8

000::::::0 25W3


O :::::::::::: O 27W2

0000000

21W4

00000000 24W7

36W4





43W2

47W1

COMBINATION D-SUB

YOUR CONNECTION TO QUALITY & SERVICE

EDAC INC TORONTO, ONTARIO CANADA

THESE DRAWINGS AND SPECIFICATIONS ARE THE PROPERTY OF EDAC INC..AND SHALL NOT BE REPRODUCED,OR COPIED OR USED AS THE BASIS FOR THE MANUFACTURE OR SALE OF APPARATUS WITHOUT WRITTEN PERMISSION.

| | SW REFERENCE NO.: 630 COMBO ASSEMBLY | | | | | |
|---|--------------------------------------|--------------------|----------|---|----|-------|
| | DRAWN: C.B | DATE: JAN. 01/2019 | | | | |
| | CHECKED: | | DATE: | | | |
| | SCALE: N.T.S | | SHEET | 2 | OF | 2 |
| 1 | DRAWING NUMBER: 630-27W2 | | 2250-3TA | Α | | ISSUE |

630-27W2250-3TA

COO COMPO ACCEMBLY

OW BEFEBENOE NO

PART NUMBER:

COMPLIANT