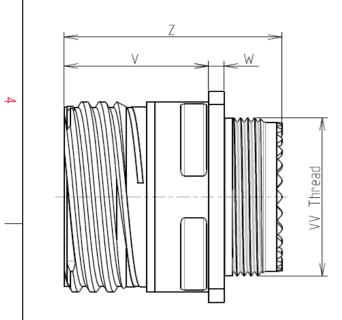
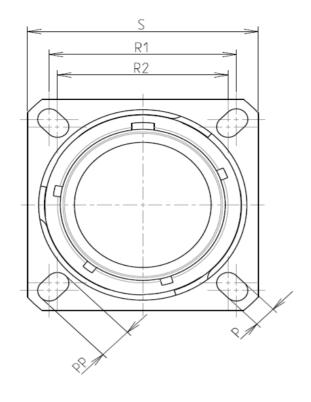
Ŧ			_	
	40	 	0	







LAYOUT SHOWN AS

Keying Shown as example

## CHARACTERISTICS

ယ

 $\sim$ 

-Mass

BASIC SERIES:

SHELL SIZE : 11

SHELL TYPE : Square Flange Receptacle

PLATING : Z = Black Zinc Nickel

Н

CONTACT TYPE : Standard Crimp Contact

-Standard : Based on MIL-DTL-38999 Series III

-Shell Material	: Aluminium			
-Shell Plating	: Black Zinc Nickel			
-Insulator	: Thermoplastic			
-Contacts	: Copper Alloy			
-Seals & Grommet	: Silicon Elastomer			
-Contact Plating	: Gold over copper Alloy $0.8 \mu m$ minimum			
-Durability	: 500 Mating cycles			
-Delivered with Souriau contacts and Accessories				
-Temperature Range	<sub>∶</sub> -65°C to +175°C			
-Salt Spray	: 500 hours			

: 15.07 g ± 10%

8D 0

G

11

Ζ

05

S

F

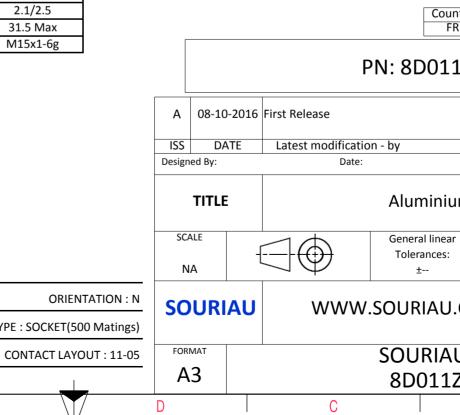
Ν

Connector dimension			
Dim	Nominal		
Р	3.25±0.2		
PP	4.93±0.2		
R1	20.62		
R2	18.26		
S	26.2±0.3		
V	20.83+0/-1.25		
W	2.1/2.5		
Z	31.5 Max		
VV THREAD	M15x1-6g		

CONTACT TYPE : SOCKET(500 Matings)

Е

SOURIAU shall not be liable for due to a use of the Products the Specifications issued by either (professional recommend



Φ		A			
				4	
	1				
S EXAMPLE				3	
any non-conformi					
s which does not co er of the Parties or		W			
idation, technical n		у			
	diction & Cont	rol List	1		
FR	Not Listed			2	
1Z05SN					
			MOD N°		
	CUSTOMER	R DRAWING			
um Receptac	n Receptacle 8D series				
ar		PROJECT			
		<b>59</b>	perty of	1	
J.COM This document is the property of SOURIAU it must not be reproduced or					
.COIVI it must not be reproduced or communicated without permission					
U DRG N°			SHEET		
Z05SN-C			1/2		
B		A		J	

	т	۵	п	т		0
		Contact Layout				Panel Cuto
4	×	$ \overset{E}{\bigoplus} \overset{\bigoplus}{\underset{c}{\bigoplus}} \overset{A}{\underset{r,\gamma}{\bigoplus}} \cdot \mathbf{x} $			Ā	SQUARE FLANGE RECEPTACLE (TYPE 0) REAR MOUNTING
	Conta positio ID A B C C D E Shell Arrangement Numb	X-axis  Y-axis (mm)    +065 (1.65)  +056 (1.42)    +.113 (2.87)  -065 (1.65)    +.000 (0.00) 130 (3.30)   112 (2.87) 065 (1.65)   065 (1.65)  +.056 (1.42)	1		ک ۲	
ى ى	size no. conta 11 -5 5					Dim ØA ØAA R1 ØT
	9					SOURIAU shall not be liable for an due to a use of the Products w the Specifications issued by either o (professional recommenda
N						Count FR
					A 08-10-	PN: 8D011
					ISS DAT Designed By:	E Latest modification - by Date:
					SCALE	Aluminiun General linear
-					NA	Tolerances:
					SOURI	
			I		FORMAT A3	SOURIAU 8D011Z
	Н	G	F	E \	D	C

