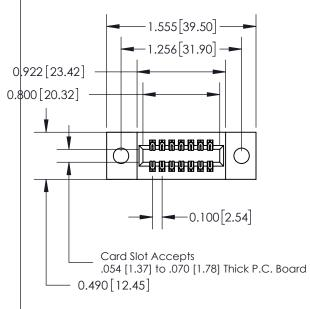
Mounting Option

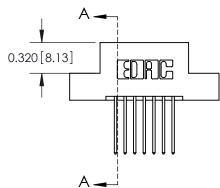
09-.160 (4.06) Dia. Mounting Holes

Contact Detail

540-Wire Wrap .025 Sq.(0.64 Sq.) - Tail LG=.560(14.22) .100 [2.54] Contact Spacing x .300 [7.62] Row Spacing

0.600[15.24]





See Accompanying Page for: Mounting Options



YOUR CONNECTION TO QUALITY & SERVICE

	ACAD REFERENCE NO	325 ENG MASTER				
	DRAWN: J.LEE	DATE: OCT. 06/09				
	CHECKED:	DATE:				
	SCALE: NTS	SHEET 1 OF 2				
)	DRAWING NUMBER	ISSUE				
	325 Assembly	1				

SECTION A-A

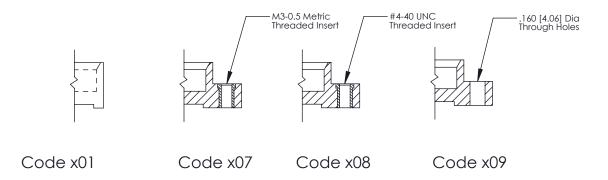
THIS IS A C.A.D. GENERATED DRAWING
DO NOT MAKE MANUAL REVISIONS TO MASTER.



SSUE NUMBER

DRIGINAL

1



	325 Card Edge Connector			ACAD REFERENCE NO. 325 ENG MASTER			
	Mounting Options		DRAWN:	J.LEE	DATE: O	CT. 06/09	
			CHECKED:		DATE:		
	TORONTO, ONTARIO CANADA	THESE DRAWINGS AND SPECIFICATIONS ARE THE PROPERTY OF EDAC INC.,AND SHALL NOT BE REPRODUCED,OR COPIED OR USED AS THE BASIS FOR THE MANUFACTURE OR SALE OF APPARATUS WITHOUT WRITTEN PERMISSION.	SCALE:	NTS	SHEET 2	2 OF 2	
			DRAWING	NUMBER		ISSUE	
			3	25 Assembly		1	