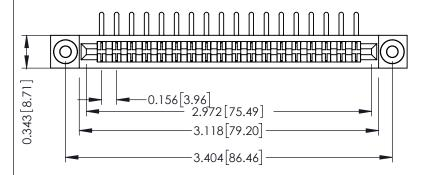
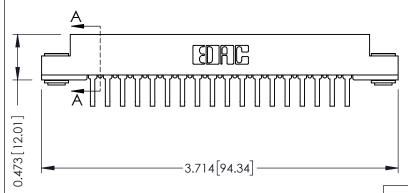
**Mounting Option** .116 (2.95) I.D. Floating Eyelets **Contact Detail** 

90 Degree Bend (Code 422 and 440 Contacts) .156 [3.96] Contact Spacing x .200 [5.08] Row Spacing THIS IS A C.A.D. GENERATED DRAWING DO NOT MAKE MANUAL REVISIONS TO MASTER.

ISSUE NUMBER

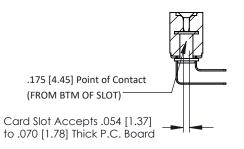
ORIGINAL





## SECTION A-A

307 ENG MASTER



ACAD REFERENCE NO.

307 / 357 Card Edge Connector Part Number: 307-018-458-103

YOUR CONNECTION TO QUALITY & SERVICE

**EDAC INC** TORONTO, ONTARIO CANADA

THESE DRAWINGS AND SPECIFICATIONS ARE THE PROPERTY OF EDAC INC.,AND SHALL NOT BE REPRODUCED, OR COPIED OR USED AS THE BASIS FOR THE MANUFACTURE OR SALE OF APPARATUS WITHOUT WRITTEN PERMISSION.

DRAWN: J.LEE DATE: AUG. 11/09 CHECKED: DATE: OF 3 SCALE: NTS SHEET DRAWING NUMBER **ISSUE** 307 Assembly

**See Accompanying Pages for:** 

- **Contact Bend Details**
- **Mounting Options**



