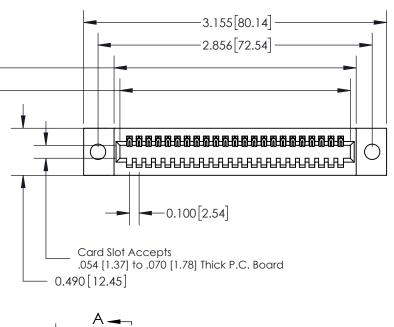
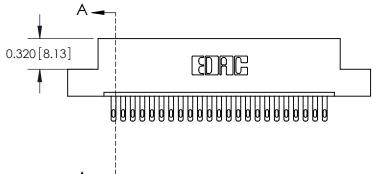
**Mounting Option** 09-.160 (4.06) Dia. Mounting Holes

## **Contact Detail**

500-Wire Hole .050x.025(1.27x0.64) - Tail LG=.260(6.60) .100 [2.54] Contact Spacing x .300 [7.62] Row Spacing







0.600[15.24] **SECTION A-A** 

See Accompanying Page for: **Mounting Options** 

325 Card Edge Connector Part Number: 325-023-500-109

YOUR CONNECTION TO QUALITY & SERVICE

ACAD REFERENCE NO	). 325 ENG MASTER			
DRAWN: J.LEE	DATE: OCT. 06/09			
CHECKED:	DATE:			
SCALE: NTS	SHEET 1 OF 2			
DRAWING NUMBER	ISSUE			
325 Assembly	1			

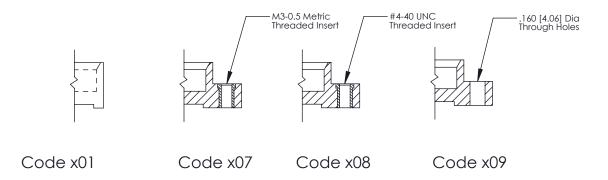
THIS IS A C.A.D. GENERATED DRAWING
DO NOT MAKE MANUAL REVISIONS TO MASTER.



SSUE NUMBER

DRIGINAL

1



	325 Card Edge Connector		ACAD REFERENCE NO. 325 ENG MASTER			
Mounting Options		DRAWN:	J.LEE	DATE: O	CT. 06/09	
	Mourning Ophons	CHECKED:		DATE:		
	EDAC INC	THESE DRAWINGS AND SPECIFICATIONS	SCALE:	NTS	SHEET 2	2 OF 2
	TORG	TORONTO, ONTARIO	ARE THE PROPERTY OF EDAC INC.,AND SHALL NOT BE REPRODUCED,OR COPIED OR USED AS THE BASIS FOR THE	DRAWING	NUMBER	
	CANADA CANADA	MANUFACTURE OR SALE OF APPARATUS	3	25 Assembly		1