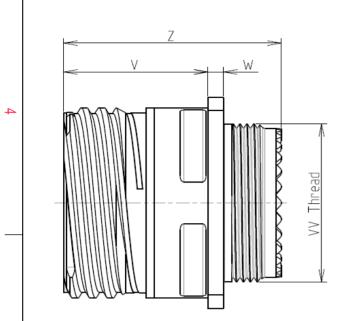
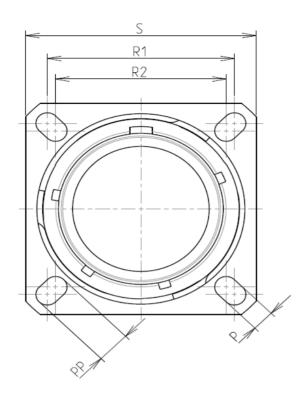

—	G	П	m	0







LAYOUT SHOWN AS

Keying Shown as example

CHARACTERISTICS

-Salt Spray

BASIC SERIES:

SHELL SIZE : 13

SHELL TYPE : Square Flange Receptacle

PLATING : K = Passivated

Н

CONTACT TYPE : Standard Crimp Contact

-Mass

ယ

 \sim

-Standard : Based on MIL-DTL-38999 Series III

-Shell Material : Stainless Steel -Shell Plating : Passivated -Insulator : Thermoplastic -Contacts : Copper Alloy -Seals & Grommet : Silicon Elastomer -Contact Plating : Gold over copper Alloy 0.8µm minimum -Durability : 500 Mating cycles -Delivered with Souriau contacts and Accessories : -65°C to +200°C -Temperature Range

: 500 hours

: 38.32 g ± 10%

8D 0

G

13

Κ

08

Ρ

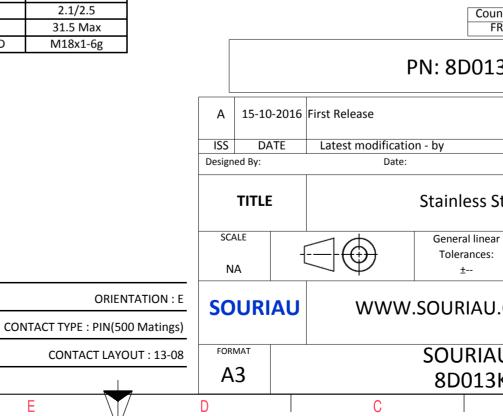
F

Е

Dim	Nominal
Р	3.25±0.2
PP	4.93±0.2
R1	23.01
R2	20.62
S	28.6±0.3
V	20.83+0/-1.25
W	2.1/2.5
Z	31.5 Max
VV THREAD	M18x1-6g

Е

SOURIAU shall not be liable for due to a use of the Products the Specifications issued by either (professional recomment



	Φ		Þ			
					4	
S EXA	AMPLE				3	
s which er of t indation untry FR	non-conformit ch does not co che Parties or to on, technical no Jurisd	mply with by a third par	ty trol List		2	
		CUSTOME	R DRAWING	MOD N°		
Stee	Steel Receptacle 8D series					
ar :		NPRDS / PROJECT 859				
J.CC	COM This document is the property of SOURIAU it must not be reproduced or communicated without permission				1	
	DRG N° 8PE-C			SHEET	-	
	B		A		J	

	<u>т</u>	۵	ار (m	D	0	
		Contact Layout				Panel (Cutout
4	×	$ \begin{array}{c} & & & \\ & & & & \\ & & & \\ & & & & \\ & & & & \\ & & & & \\ & & & & \\ & & & & \\ & & & & \\ & & & & \\ & & & & \\ & & & & \\ & & & & \\ & & & & \\ & & & & \\ & & & & \\ & & & & \\ & & & & \\ & & & & \\ & & & & \\ & $			Λ	SQUARE FLANGE RECEPTACLE (TYPE 0) REAR MOUNTING	
	Com posi IC A B C C D C C C C C C C C C C C C C C C N C N	Uion X-axis (mm) Y-axis (mm) A +.065 (1.65) +.157 (3.99) B +.170 (4.32) +.000 (0.00) C +.120 (3.05) 120 (3.05) D .000 (0.00) 170 (4.32) E 120 (3.05) 120 (3.05) F 170 (4.32) +.000 (0.00)			کر ۔ ب	ØT ØT	č
သ	size no. co	mber of Size Service Contact Superseder ntacts contacts rating location 8 20 I All MS20051-8				Dim ØA ØAA R1 ØT	
						SOURIAU shall not be liable fo due to a use of the Produc the Specifications issued by eitl	cts whi ther of
22						(professional recomme	Country FR
					A 15-10-20 ISS DATE Designed By:	16 First Release Latest modification - by Date:	
-					SCALE NA	Stainless General lin Tolerance ±	near
					FORMAT A3	J WWW.SOURIA SOURI 8D01	AU
	Н	G	F	E	D	C	

