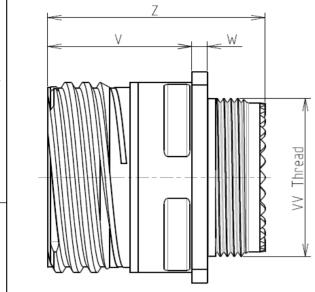
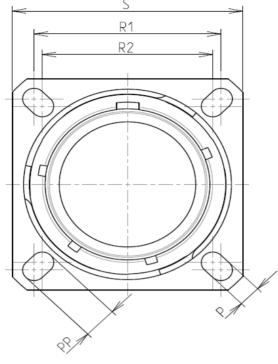
I	۵	н <b>г</b>	m	D	0	







LAYOUT SHOWN AS

Keying Shown as example

## CHARACTERISTICS

-Salt Spray

BASIC SERIES:

SHELL SIZE : 19

SHELL TYPE : Square Flange Receptacle

PLATING : X = Without Plating

Н

CONTACT TYPE : Standard Crimp Contact

4

ယ

 $\sim$ 

-Standard : Based on MIL-DTL-38999 Series III

-Shell Material	: Composite			
-Shell Plating	: Without Plating			
-Insulator	: Thermoplastic			
-Contacts	: Copper Alloy			
-Seals & Grommet	: Silicon Elastomer			
-Contact Plating	: Gold over copper Alloy 0.8 $\mu m$ minimum			
-Durability	: 500 Mating cycles			
-Delivered with Souriau contacts and Accessories				
-Temperature Range	65°C to +175°C			

: 2000 hours

8D 0

G

19

Х

18

Ρ

F

С

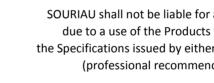
Connector dimension				
Dim	Nominal			
Р	3.25±0.2			
PP	4.93±0.2			
R1	29.36			
R2	26.97			
S	36.5±0.3			
V	20.83+0/-1.25			
W	2.1/2.5			
Z	31.5 Max			
VV THREAD	M28x1-6g			


ORIENTATION : C

CONTACT TYPE : PIN(500 Matings)

Е

CONTACT LAYOUT : 19-18





	Φ		A			
					4	
AS EX4	AMPLE				3	
r any non-conformity or damage s which does not comply with er of the Parties or by a third party ndation, technical notice.)						
untry FR	Jurisd	liction & Cont Not Listed	rol List		2	
9X18PC						
		CUSTOMER	R DRAWING	MOD N°		
site	Receptacle 8D series					
ar :	NPRDS / PROJECT					
	859 This document is the property of					
J.CC	M	it mus	SOURIAU t not be reproduc icated without per	ed or		
	DRG N°			SHEET		
)X1	8PC-C		Δ	1/2	J	
	В	I	A			

