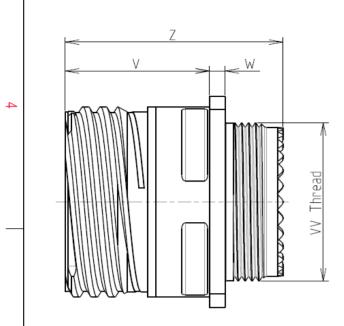
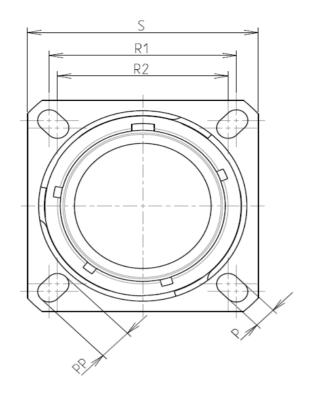
т	۵ D	н т		0







LAYOUT SHOWN AS

Keying Shown as example

Connector dimension

Е

Nominal

D

Dim

CHARACTERISTICS

Н

ω


-Standard : Based on MIL-DTL-38999 Series III

A 14-10-20	010
A 14-10-20	DTO I
S DATE	-
signed By:	
TITLE	
SCALE	
NA	t
OURIA	U
ORMAT	
<u>۸</u> 2	
F	OURIA FORMAT A3

F

G

SOURIAU shall not be liable for due to a use of the Products the Specifications issued by either (professional recommend



С

	ω		Þ	
				4
YOUT SHOWN AS EXA	MPLE			3
not be liable for any r of the Products whic issued by either of t onal recommendatio Country FR N: 8D011F3	h does not co he Parties or I n, technical n Jurisc	mply with by a third party		2
on - by		CUSTOMER D	MOD N°	_
Aluminium Receptacle 8D series General linear Tolerances: 859				
± This document is the property of SOURIAU it must not be reproduced or communicated without permission				
SOURIAU I		1	SHEET	
8D011F35	SAL-C		A 1/2	
I	U	I	n	

ſ		۵ ا	וד	m	D	0
		Contact Layout				Panel Cutout
4	-4	$\begin{array}{c} & & & & \\ & & & & \\ & & & & \\ & & & \\ & & & \\ & & & \\ & & & \\ & & & \\ & & & \\ & & & \\ &$			Ā	SQUARE FLANGE RECEPTACLE (TYPE 0) REAR MOUNTING
	2 + 085 (2.16) 3 + 138 (3.51) 4 + 138 (3.51) 5 + 085 (2.16) 6 + .000 (0.00) 7085 (2.10)	Y-axis (mm) Contact position ID X-axis (mm) Y-axis (mm) 1.46 (3.71) 8 138 (3.51) 045 (1.14) +.118 (3.00) 9 138 (3.51) 045 (1.14) 045 (1.14) 10 085 (2.16) +.118 (3.00) 045 (1.14) 11 +.000 (0.00) +.056 (1.42) 118 (3.00) 12 +.049 (1.24) 035 (0.89) 118 (3.00) - 118 (3.00) - 118 (3.00) -				
ယ	Shelli Arrangement N size no. (11 -35	umber of Size Service Contact Supersedes contacts contacts rating location NS27526-35				Dim ØA ØAA R1 ØT
						SOURIAU shall not be liable for any due to a use of the Products whi
N						the Specifications issued by either of (professional recommendation) Country FR
					ISS DATE	
					Designed By: TITLE SCALE	Date: Aluminium General linear
_					NA SOURIA	U WWW.SOURIAU.CO
					FORMAT A3	SOURIAU 8D011F3
	Н	G	F	E \	D	C

