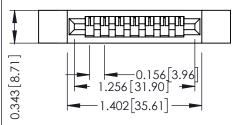
**Mounting Option Contact Detail** 

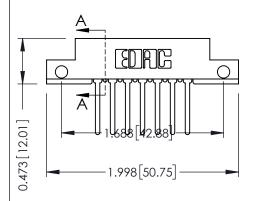
.128 (3.25) Dia. Side Mounting Holes Wire Wrap .046x.013(1.17x0.33) - Tail LG=.520(13.21) .156 [3.96] Contact Spacing x .200 [5.08] Row Spacing

THIS IS A C.A.D. GENERATED DRAWING DO NOT MAKE MANUAL REVISIONS TO MASTER.



ISSUE NUMBER 1 ORIGINAL





## **See Accompanying Pages for:**

- **Contact Bend Details**
- **Mounting Options**

## SECTION A-A

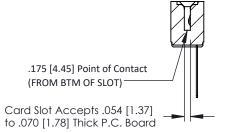
307 ENG MASTER

DATE: AUG. 11/09

SHEET 1 OF 3

**ISSUE** 

DATE:



| 307 / 357 Card Edge Connector<br>Part Number: 357-007-447-112         |  | ACAD REFERENCE NO | ١. |
|---|--|-------------------|----|
|   |  | DRAWN: J.LEE      |    |
|   |  | CHECKED:          |    |
| EDAC INC TORONTO, ONTARIO CANADA YOUR CONNECTION TO QUALITY & SERVICE | THESE DRAWINGS AND SPECIFICATIONS ARE THE PROPERTY OF EDAC INC.,AND SHALL NOT BE REPRODUCED, OR COPIED OR USED AS THE BASIS FOR THE MANUFACTURE OR SALE OF APPARATUS WITHOUT WRITTEN PERMISSION. | SCALE: NTS        |    |
|   |  | DRAWING NUMBER    |    |
|   |  | 307 Assemb        | ly |



