
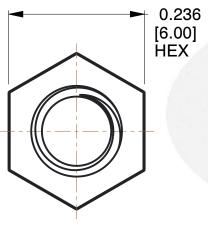
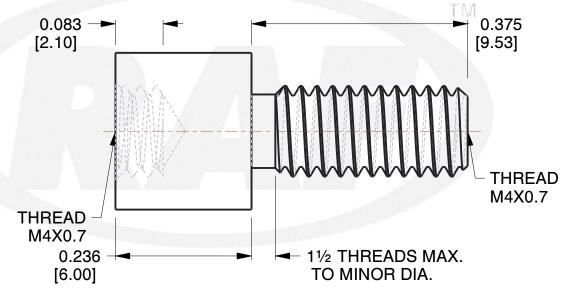
| REV | CHANGE | DATE | DRN | СНК |
|-----|--------|----------|-----|-----|
| | Drawn | 02/08/17 | SJ | Т |
| | | | | |







NOTES:

- 1. Material: Aluminum
- 2. Finish:
- 3. ASME Y14.5M 2009
- 4. All Drawing Dimensions are in Inches [mm]
- 5. Unless otherwise specified; Edge Breaks, Radii or Countersinks 0.005-0.015



95 Silvermine Rd., Seymour CT 06483 Tel: 203-888-2133, Fax: 203-888-9860 This Drawing is the Property of RAF. It contains confidential, proprietary information that is RAF property. Do not disclose to or duplicate for others except as authorized by RAF.

| | TOLERANCES |
|---|--------------------------------|
| | ALL DIMENSIONS ARE INCHES |
| (| UNLESS OTHERWISE SPECIFIED) |
| | METALLIC |
| L | ENGTHS =: 6 INCHES ± 0.005</th |
| | LENGTH >: 6 INCHES ± 0.010 |
| | DIAMETERS: 10.005 |

DIAMETERS: ± 0.005

NON-METALLIC

LENGTH: ± 0.010 DIAMETERS: ± 0.010

INTERNAL THREADS:

MINIMUM THREAD DEPTH

| | · · |
|--------------------------------|-----|
| | |
| 6 MM HEX MALE-FEMALE STANDOFFS | , |
| | |

COMPONENT

| STANDOFFS | | | | |
|-----------|-------|--|--|--|
| · | SCALE | | | |
| | 6.00 | | | |
| OFFS | SHEET | | | |
| •••• | | | | |

1 of 1