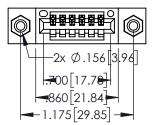
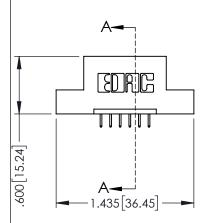
<u>Contact Dimensions:</u>
525-P.C. Tail .018 Sq.(0.46 Sq.) - Tail LG=.150(3.81)
.100 (2.54) Contact Spacing x .200 (5.08) Row Spacing

..330[8.38] CARD SLOT .160[4.06] POINT OF CONTACT

1





- INSULATOR MATERIAL: THERMOPLASTIC PBT BLACK, UL 94V-0 CONTACT MATERIAL; COPPER TIN ALLOY
- CONTACT PLATING: GOLD ON THE MATING AREA, TIN PLATING ON THE CONTACT TAILS, NICKEL UNDERPLATE

2 AE /20E CEDIES CARD EDGE CONNECTOR
345/395 SERIES CARD EDGE CONNECTOR
PART NUMBER: 395-006-525-108



ACAD REFERENCE NO. 345-ENG-MASTER				
DRAWN: R.STA.MONICA	DATE:MAY.16/2017			
CHECKED:	DATE:			
SCALE: 1:1	SHEET 1 OF 2			
DRAWING NUMBER	ISSUE			

SECTION A-A

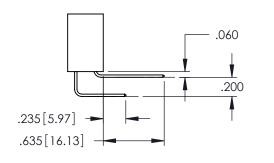
345-ENG-MASTER



.107 [2.72] .082[2.08] .157[4] .232 [5.89] .125(3.18) to .210(5.33) .125(3.18) to .210(5.33) Outside Tails Outside Tails

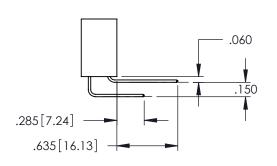
Contact Code 555

Contact Code 556



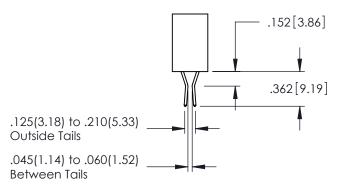
.045(1.14) to .060(1.52)

Between Tails



.045(1.14) to .060(1.52)

Between Tails



Contact Code 558

Contact Code 559

Contact Code 560

INSULATOR MATERIAL: THERMOPLASTIC POLYESTER, UL 94V-0

DAP MATERIAL AVAILABLE UPON REQUEST

CONTACT MATERIAL; COPPER ALLOY CONTACT PLATING: GOLD ON THE MATING AREA, TIN PLATING ON THE CONTACT TAILS, NICKEL UNDERPLATE

345/395 SERIES CARD EDGE CONNECTOR CONTACT CODE 555,556,558,559,560 DIMENSIONS

YOUR CONNECTION TO QUALITY & SERVICE

	ACAD REF	G-MASTER		
	DRAWN: R.S	TA.MONICA	DATE:MAY.16/2017	
	CHECKED:		DATE:	
	SCALE:	1:1	SHEET	2 OF 2
DRAWING NUMBER			ISSUE	

345-ENG-MASTER