

LED Optimized Drivers Triac & ELV Dimmable

20 Watt LD20Wxxx -TL Series

CONSTANT CURRENT TRIAC/ELV DIMMABLE LED DRIVERS

Model: LD20W -TL Series

- Designed for use with Triac or ELV Phase Dimmers 120Vac or 230Vac/240Vac.
- 120Vac Version can be used without dimmer 120/208-277Vac
- Drive Mode: PFC Corrected
- Output Power: 20W Max.
- Input Voltage: 120 or 208-277VAC, 50/60Hz
- Number of Outputs: One
- Output Voltages: 7VDC 57VDC Output Currents: 350mA - 1660mA

Safety and Compliance

- 1. UL8750, EN61347, CSA 22.2 safety recognized, UL Type HL
- 2. FCC, 47CFR Part 15 Class B certified.
- 3. Water resistant and Dust Proof Design: IP66, NEMA4, for Dry, Damp, Wet Locations.
- 4. Small compact plastic case.
- 5. Safety Isolation between Primary and Secondary
- 6. Meets EN61000-3-2 & EN61000-3-3 Class C
- 7. Protection: output over-voltage, output over-current, output short circuit, auto-recovery.
- 8. EN614000-4-5: 2kV surge protection.

Environmental

- 1. Operating temperature: Tc 90C Maximum. Reference -30 to +60°C ambient
- 2. Storage temperature range: -40 to +85°C
- 3. Humidity (non-condensing): 5% 95%RH
- 4. Cooling: Convection
- 5. Vibration Frequency: 5-55Hz/2g, 30 minutes
- 6. Impact resistance: 1g/s
- 7. MTBF@ 40°C: 402,000 hours @ Full Load per MIL-217F Notice 2.

Electrical Specifications at 25°C

- Input Voltage: 120Vac or 230Vac (208-277Vac)
- Frequency: 50/60HZ
- Power Factor: ≥ 0.90 Full Range no dimmer.
- THD: <20% Full Range no dimmer
- Inrush current: <10A at 25C, 120Vac, cold start, Max. Load
- Input current: 0.17A at 120Vac, 60Hz, Maximum Load
- Efficiency: 83% typical at 120Vac, 60Hz
- Line regulation accuracy: +/-3%
- Load regulation accuracy: +/-5%
- Dimming Range: CCR Mode See Graph page 2.











120VAC Constant Current Versions

Part Number ^(1,2)	US Class 2	CN Class 2	Output Voltage Range	Output Constant Current	Current Accuracy	Output Power Maximum	Typical Efficiency ⁽³⁾	DIMMER (5,6)
LD20W120-57-C0350-TL	YES	YES	34 - 57 VDC	350mA	<u>+</u> 5%	20W	85%	Incan / ELV
LD20W120-43-C0460-TL	YES	YES	26 - 43 VDC	460mA	<u>+</u> 5%	20W	85%	Incan / ELV
LD20W120-40-C0500-TL	YES	YES	24 - 40 VDC	500mA	<u>+</u> 5%	20W	85%	Incan / ELV
LD20W120-36-C0550-TL	YES	YES	22 - 36 VDC	550 mA	<u>+</u> 5%	20W	83%	Incan / ELV
LD20W120-28-C0700-TL	YES	YES	17 - 28 VDC	700 mA	<u>+</u> 5%	20W	82%	Incan / ELV
LD20W120-24-C0830-TL	YES	YES	14 - 24 VDC	830 mA	<u>+</u> 5%	20W	82%	Incan / ELV
LD20W120-18-C1100-TL	YES	YES	11 - 18 VDC	1100 mA	<u>+</u> 5%	20W	81%	Incan / ELV
LD20W120-12-C1660-TL	YES	YES	7 - 12 VDC	1660 mA	<u>+</u> 5%	20W	80%	Incan / ELV

208-277VAC Constant Current Versions

- For 220/230/240/277Vac version Change Part designator to: LD20W230-XX-CXXXX-TL
- LD20W120, 120Vac Version can be used without dimmer at 120Vac or 208-277Vac.

Notes

- Typical efficiency for LD20W120 measured at 120Vac, LD20W230 measured at 230Vac input, full load, no dimmer.
- All versions are ~ ≤15% to ~100% CCR Dimmable with any good quality proper power phase dimmer. Refer to page 2
- 5. For LD20W120 use any good quality 120VAC <600W Incandescent (Triac) or ELV (Electronic Low Voltage) dimmer. Refer to page 2.
- 6. For LD20W230 use any good quality 230Vac ≤500W Incandescent (Triac) or ELV (Electronic Low Voltage) dimmer. Refer to page 2.
- 7. LD20W230 version will also work with 277Vac phase dimmers but loading must meet minimum requirements of dimmer being used.



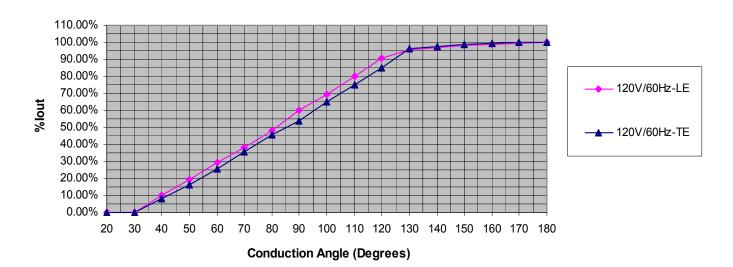
LED Optimized Drivers Triac & ELV Dimmable

20 Watt LD20Wxxx -TL Series

CONSTANT CURRENT TRIAC/ELV DIMMABLE LED DRIVERS

Typical Dimming Curves:

%Output Current vs. Conduction Angle in Degrees



Mechanical Dimensions: Inches [mm]

Material: Black PC ABS Plastic Case Fully Encapsulated

165 grams (5.8 oz) Typical Weight:

5.91MIN [150MIN] 0.20 3.74 [95] 0.39±0.04 [10±1] HOT SPOT AC INPUT BLACK(L) DC OUTPUT WHITE(N) 0.39±0.04 [10±1] -U-U-U-U------- -0.20[5]5.91MIN [150MIN] 47.5 [22] **←**0.16 0.98 -0.39 [10.0] 1.61[41]

Labeling Example



2

CONSTANT CURRENT TRIAC/ELV DIMMABLE LED DRIVERS

Input Specifications

Parameter	Min.	Тур.	Max.	Notes/Conditions	
Input Voltage full range	108 Vac	120 Vac	132 Vac	120 Vac Nominal Value Note: LD20W120, 120Vac Version can be used without dimmer at 120Vac or 208-277Vac	
	208Vac	230Vac	300Vac	230Vac Nominal Value (220/230/240/277)	
Input Frequency	47 Hz		63 Hz	50/60Hz Nominal	
Input AC Current			0.22 A	Measured at 120Vac/60Hz Input, Output Full load.	
			0.17 A	Measured at 230Vac/60Hz Input, Output Full load.	
Inrush Current (Peak)		2A	10A	Measured at 277Vac/60Hz Input, Output Full Load, Ta 25°C, Cold Start	
Inrush Current (I ² t)			0.038 A ² s	50% Ipeak duration ~750 μsec (1/2*Ip²*t)	
Lackaga Current			0.28mA	Measured at 120Vac/60Hz Input, Output Full load.	
Leakage Current			0.75mA	Measured at 277Vac/60Hz Input, Output Full load.	
THD			20%	Measured at 120 or 230Vac Input, Output <a>_60% Load, No Dimmer	
Power Factor (PF)	0.90			Measured at 120 or 230Vac Input, Output ≥60% Load, No Dimmer	

Output Specifications

Parameter	Min.	Тур.	Max.	Notes/Conditions
DC Output Voltage	Per Table		Per Table	Per Tables on Page 1
DC Output Constant Current	-5%	Per Table	+5%	Per Tables on Page 1
Output Power			Per Table	Per Tables on Page 1
Ripple & Noise (Vpk-pk)			10%	20 MHz BW, Full load output in parallel with 0.1 μF ceramic & 10 μF Electrolytic.
Ripple (lpk-pk)			55%	20 MHz BW, Full load output in parallel with 0.1 μF ceramic & 10 μF Electrolytic. 120 Hz component
Start-up Time		700 mS	1000 mS	Measured at 120Vac/60Hz Input, Output Full load.
Hold-up Time		30 mS		Typical @ 120/277Vac Input, Output Full load.

Environmental Specifications

Parameter	Min.	Тур.	Max.	Notes/Conditions
Case Temperature (Tc)	-30 °C	_	+90 °C	Measured at location specified on case.
Operating Temperature (Ta)	-30 °C		+60 °C	This is a reference range. Tc controls temperature range.
Storage Temperature (Ts)	-40 °C		+85 °C	Non operating temperature range.
Operating Humidity			95% RH	Relative Humidity, non-condensing.
Vibration	5 Hz		55 Hz	2G, 10 minutes/1 cycle, period 30 minutes, each along X, Y, Z axis.
MTBF	402,000 Hours			MIL-HDBK-217F Notice 2, Ta = 25C, Output Full Load.

Protection Specifications

Parameter	Min.	Тур.	Max.	Notes/Conditions
Output Short Circuit (SCP)				No Damage, Auto recovery after short is removed.
Output Over Current (OCP)			+8% lo	Constant Current Limiting circuit.
Output Over Voltage (OVP)			120% Vo	No Damage, Auto recovery after fault is removed.

20 Watt LD20Wxxx -TL Series

CONSTANT CURRENT TRIAC/ELV DIMMABLE LED DRIVERS

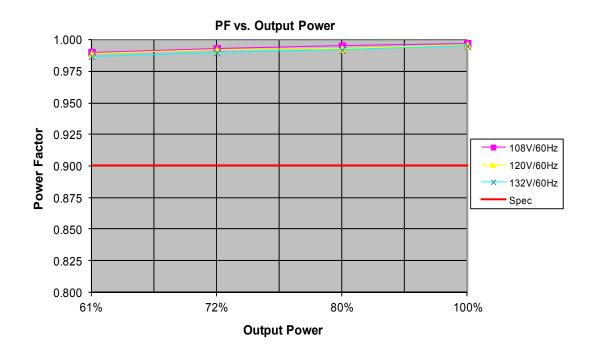
Safety Compliance

Safety	Notes/Standards					
UL/CUL	UL8750, UL1310 for UL Class 2 & CAN/CSA C22.2 No. 250.13, UL Type HL					
CE	EN61347-1, EN61347-2-13					
Withstand Voltage	Input to Output: 3750 Vac					
Isolation Resistance	Input to Output: >100 MΩ, 500VDC @ 25 °C, 70 % RH					
Dimming Circuit	AC Phase Dimmable. Incandescent Forward Phase or ELV reverse phase.					

EMC Compliance

Standard	Notes/Conditions					
FCC, 47CFR Part 15	Class B					
EN 55015	Limits and methods of measurement of radio disturbance characteristics of electrical lighting and similar equipment.					
EN 61000-3-2	Part 3-2: Limits for harmonic current emissions Class C, ≥80% Rated Power					
EN 61000-3-3	Part 3-3: Limitation of voltage changes, voltage fluctuations and flicker.					
EN 61000-4-5	Part 4-5: Surge Immunity test, 2 kV L-N, 4 kV L-FG & N-FG					
Energy Star	Energy Star transient protection: Ballast or driver shall comply with ANSI/IEEE C62.41.1-2002 and ANSI/IEEE C62.41.2-2002, Category A operation. The line transient shall consist of seven strikes of a 100 kHz ring wave, 2.5 kV level, for both common mode and differential mode.					

Power Factor Curves (Typical) - Direct Connect to AC (No Dimmer)

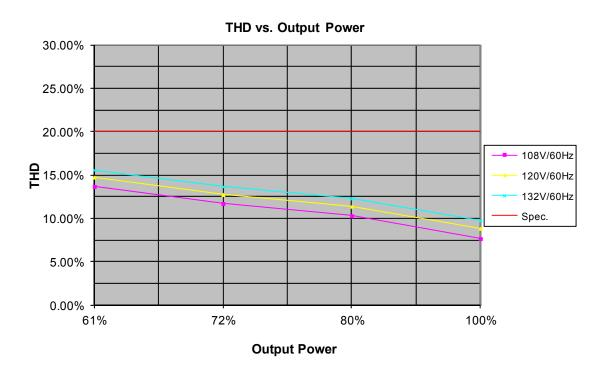


LED Optimized Drivers Triac & ELV Dimmable

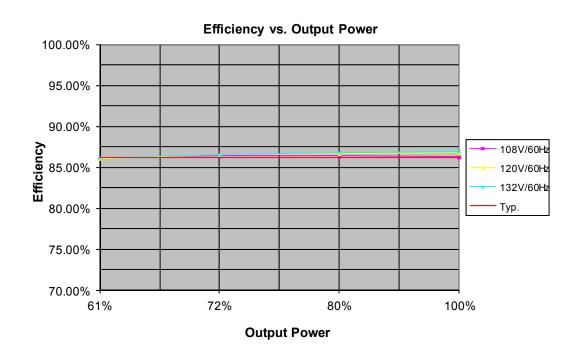
20 Watt LD20Wxxx -TL Series

CONSTANT CURRENT TRIAC/ELV DIMMABLE LED DRIVERS

THD Curves (Typical) - Direct Connect to AC (No Dimmer)



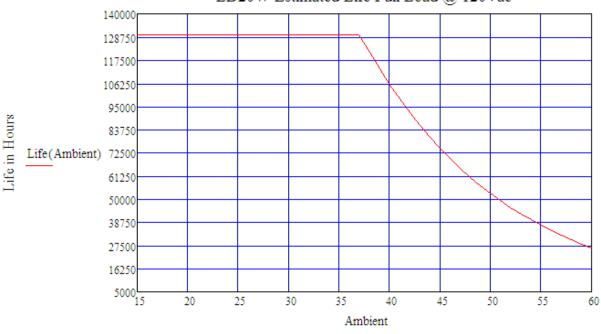
Efficiency Curve (Typical) - Direct Connect to AC (No Dimmer)



20 Watt LD20Wxxx -TL Series

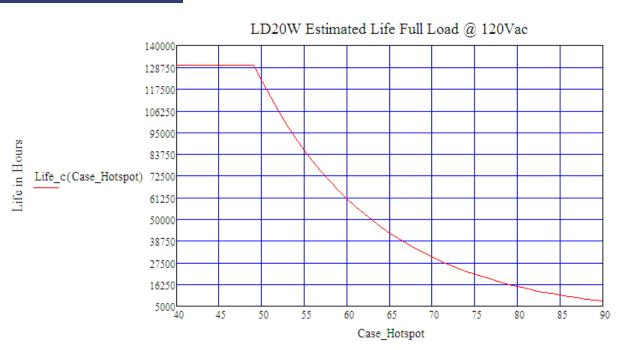
Life vs. Ambient Temperature





Ambient Temperature C

Life vs. Case (Tc) Temperature



Case Hotspot Temperature C