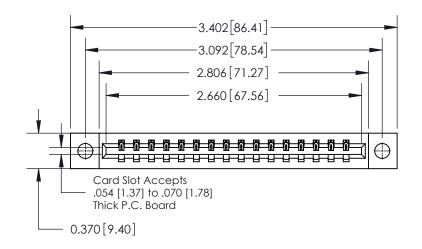
**Mounting Option** 

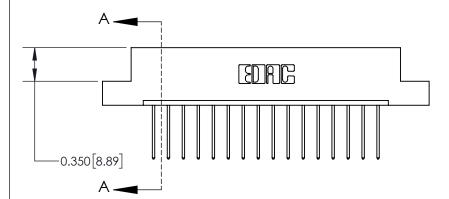
04-.156 (3.96) Dia. Mounting Holes

## **Contact Detail**

540-Wire Wrap .025 Sq.(0.64 Sq.) - Tail LG=.560(14.22)

.156 [3.96] Contact Spacing x .200 [5.08] Row Spacing



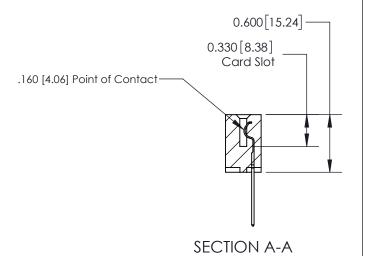


THIS IS A C.A.D. GENERATED DRAWING DO NOT MAKE MANUAL REVISIONS TO MASTER.



ISSUE NUMBER

ORIGINAL



**See Accompanying Page for:** 

**Contact Bend Details** 

837/887 Series High Temp Card Edge Connector Part Number: 837-016-540-104



**EDAC INC** TORONTO, ONTARIO CANADA

THESE DRAWINGS AND SPECIFICATIONS ARE THE PROPERTY OF EDAC INC.,AND SHALL NOT BE REPRODUCED, OR COPIED OR USED AS THE BASIS FOR THE MANUFACTURE OR SALE OF APPARATUS WITHOUT WRITTEN PERMISSION.

| ACAD REFERENCE NO. 837 ENG MAST |                  |  |  |
|---------------------------------|------------------|--|--|
| DRAWN: J.LEE                    | DATE: OCT. 06/09 |  |  |
| CHECKED:                        | DATE:            |  |  |
| SCALE: NTS                      | SHEET 1 OF 2     |  |  |
| DRAWING NUMBER                  | ISSUE            |  |  |
| 837 Assembly                    | 1                |  |  |



ISSUE NUMBER

ORIGINAL

1



| 837/887 Series High Temp Card Edge Connector<br>Contact Bend Detail |  | ACAD REFERENCE NO. | 837 ENG MASTER   |               |
|---|--|--------------------|------------------|---------------|
|   |  | DRAWN: J.LEE       | DATE: OCT. 06/09 |               |
|   |  | CHECKED:           | DATE:            |               |
| EDAC INC  | THESE DRAWINGS AND SPECIFICATIONS ARE THE PROPERTY OF EDAC INC.,AND SHALL NOT BE REPRODUCED,OR COPIED OR USED AS THE BASIS FOR THE | SCALE: NTS         | SHEET            | 2 <b>OF</b> 2 |
| TORONTO, ONTARIO CANADA   |  | DRAWING NUMBER     | •                | ISSUE         |
| YOUR CONNECTION TO QUALITY & SERVICE                                | MANUFACTURE OR SALE OF APPARATUS WITHOUT WRITTEN PERMISSION.   | 837 Assembly       |                  | 1             |