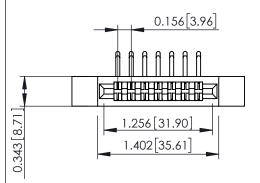
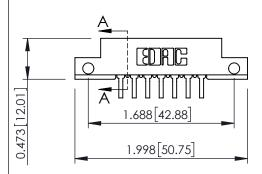
Mounting Option Contact Detail

.128 (3.25) Dia. Side Mounting Holes 90 Degree Bend (Code 422 and 440 Contacts)
.156 [3.96] Contact Spacing x .200 [5.08] Row Spacing





See Accompanying Pages for:

- Contact Bend Details
- Mounting Options

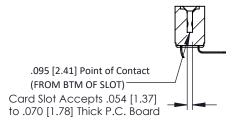
THIS IS A C.A.D. GENERATED DRAWING



1220F NOWBER

ORIGINAL

SECTION A-A



307 / 357 Card Eage Connector Part Number: 307-014-559-212			ACAD REFERENCE NO. 307 ENG MASTER			
			DRAWN:	J.LEE	DATE: AU	G. 11/09
			CHECKED:		DATE:	
YOUR CONNECTION TO	EDAC INC	THESE DRAWINGS AND SPECIFICATIONS ARE THE PROPERTY OF EDAC INC.,AND SHALL NOT BE REPRODUCED,OR COPIED OR USED AS THE BASIS FOR THE MANUFACTURE OR SALE OF APPARATUS WITHOUT WRITTEN PERMISSION.	SCALE:	NTS	SHEET	1 OF 3
	TORONTO, ONTARIO CANADA QUALITY & SERVICE		DRAWING	NUMBER		ISSUE
			3	307 Assembly		1



