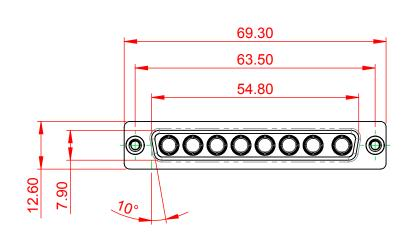


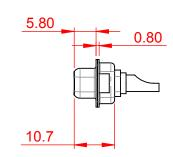
THIS IS A C.A.D. GENERATED DRAWING DO NOT MAKE MANUAL REVISIONS TO MASTER.

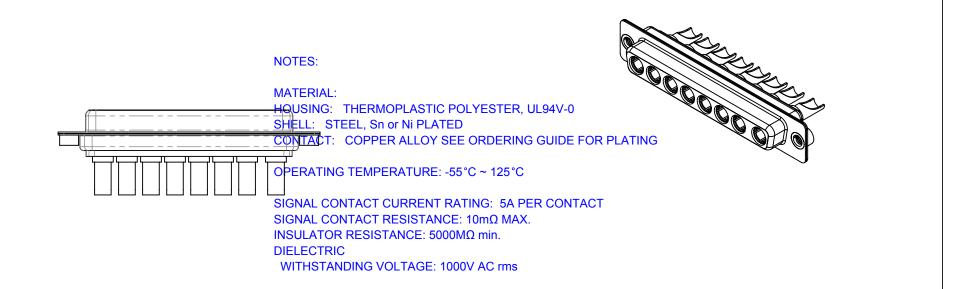


(1)

ORIGINAL



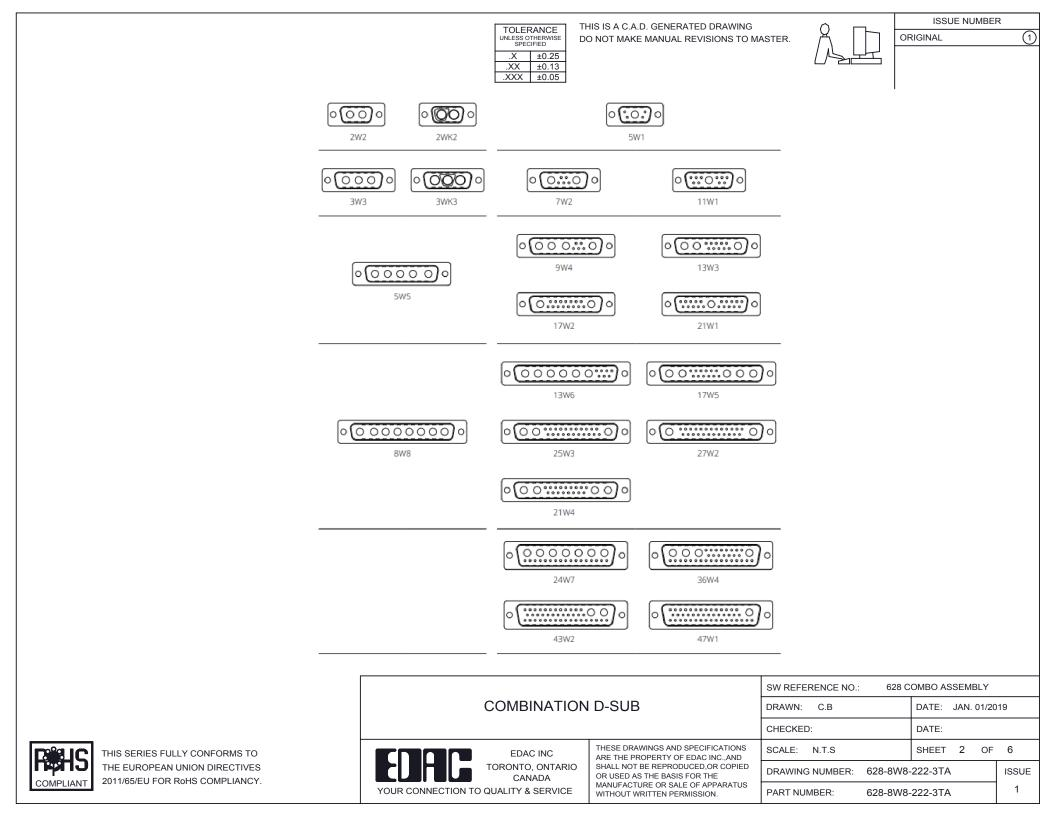




	COMBINATION D-SUB			SW REFERENCE NO.: 628 COMBO ASSEMBLY			
C				C.B	DATE: JAN. 01/20	19	
			CHECKED:		DATE:		
	EDAC INC	THESE DRAWINGS AND SPECIFICATIONS ARE THE PROPERTY OF EDAC INC.,AND	SCALE:	(IN C.A.D. 1:1)	SHEET 1 OF	4	
	RONTO, ONTARIO CANADA	SHALL NOT BE REPRODUCED, OR COPIED OR USED AS THE BASIS FOR THE MANUFACTURE OR SALE OF APPARATUS WITHOUT WRITTEN PERMISSION.	DRAWING NUMBER: 628-8W8-2		-222-3TA	ISSUE	
YOUR CONNECTION TO QU	JALITY & SERVICE		PART NUN	/BER: 628-8W8-	-222-3TA	1	



THIS SERIES FULLY CONFORMS TO THE EUROPEAN UNION DIRECTIVES 2011/65/EU FOR RoHS COMPLIANCY.



THIS IS A C.A.D. GENERATED DRAWING TOLERANCE UNLESS OTHERWISE SPECIFIED DO NOT MAKE MANUAL REVISIONS TO MASTER. .X ±0.25 .XX ±0.13 .XXX ±0.05





3W3 / 3WK3

5W1 Male/Female

7W2 Male/Female





(1)

1

21W4 Male/Female

5W5 Male	8W8 Male		210041018/19118		
		33.30 4.55 1.565 1.565 1.565 1.565 5.56 5		63.50 31.75 ••••••••••••••••••••••••••••••••••••	ere e
		11W1 Male/Female	27W2 Male/Fema	e	
5W5 Female	8W8 Female 53.50 53.50 53.50 72.83 72.87 72.97	33.30 18.65 9.70		63.50 31,75 2 15.24 ++++++++++++++++++++++++++++++++++++	and a state
,.8.38 ₊ ,.6.89,↓	<u> 6.36</u> .7.64_	17W2 Male/Female	21W1 Male/Fema	le	
CURRENT RATIN 10A / 2.2 20A / 3.3 30A / 3.7 40A / 4.2	IG / ØA				5 ³⁹
			SW REFERENCE NO.: 628 0	COMBO ASSEMBLY	
	COMBI	COMBINATION D-SUB		DATE: JAN. 01/20	019
			CHECKED:	DATE:	
THIS SERIES FULLY CONFORMS TO	EDAC	ARE THE FROFERTT OF EDAC INC., AND	SCALE: N.T.S	SHEET 3 OF	1
			DRAWING NUMBER: 628-8W8	-222-3TA	ISSUE

YOUR CONNECTION TO QUALITY & SERVICE

WITHOUT WRITTEN PERMISSION.

MANUFACTURE OR SALE OF APPARATUS

PART NUMBER:

628-8W8-222-3TA

THE EUROPEAN UNION DIRECTIVES 2011/65/EU FOR RoHS COMPLIANCY. COMPLIANT

 TOLERANCE UNLESS OTHERWISE
 THIS IS A C.A.D. GENERATED DRAWING DO NOT MAKE MANUAL REVISIONS TO MASTER.

 .X
 ±0.25





9W4 Male



25W3 Male



47.00 23.53 23.53 47.00 9.70 14.51 9.32 14.51 9.32 14.51 9.70 14.51 9.70 14.51 9.70 14.51 9.70 9.



36W4 Female



13W3 Male





51.00 30.50 13.72 16.62 5.74 15.24 1





13W6 Male



43W2 Male





17W5 Female

.XX ±0.13 .XXX ±0.05

9W4 Female

13W3 Female



43W2 Female

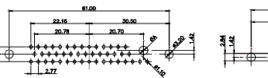
47W1 Female




17W5 Male

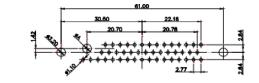








2.77



		SW REFERENCE NO.: 628 COMBO ASSEMBLY			
	COMBINATION	DRAWN: C.B	DATE: JAN. 01/20	19	
		CHECKED:	DATE:		
IFORMS TO	EDAC INC	THESE DRAWINGS AND SPECIFICATIONS ARE THE PROPERTY OF EDAC INC.,AND	SCALE: N.T.S	SHEET 4 OF	4
DIRECTIVES OMPLIANCY.	YOUR CONNECTION TO QUALITY & SERVICE	SHALL NOT BE REPRODUCED, OR COPIED OR USED AS THE BASIS FOR THE MANUFACTURE OR SALE OF APPARATUS WITHOUT WRITTEN PERMISSION.	DRAWING NUMBER: 628-8W	3-222-3TA	ISSUE
			PART NUMBER: 628-8W	3-222-3TA	1



THIS SERIES FULLY CONFORMS TO THE EUROPEAN UNION DIRECTIVES 2011/65/EU FOR RoHS COMPLIANCY.