



RF Connectors Technical Data Sheet

PE45453

Configuration

- 2.92mm Male Connector
- 50 Ohms
- Straight Body Geometry
- **Features**
 - Max. Operating Frequency 40 GHz
 - Good VSWR of 1.3:1

Gold Plated Brass Contact

Clamp Attachment

Vertical Launch Interface Type

• Reusable vertical launch installation

Applications

- General Purpose Test
- PCB Applications

- Signal Integrity Measurement
- Chip Evaluations

- SERDES
- Vertical Launch Test Fixtures

Description

Pasternack's PE45453 2.92mm male connector with clamp attachment for vertical launch PCB is part of our full line of RF components available for same-day shipping. Our 2.92mm male connector operates up to a maximum frequency of 40 GHz and offers good VSWR of 1.3:1.

Our 2.92mm male connector PE45453 datasheet specifications and drawing with dimensions are shown below in this PDF. Pasternack's broad catalog of RF, microwave and millimeter wave connectors allows designers to configure and customize their signal connections however they like. Whether the need is to provide an I/O for a board design, or simply create a custom cable assembly configuration, Pasternack has the right connector for the job. Pasternack can also expertly build your custom cable assemblies for you and ship same-day.

Electrical Specifications

Description	Minimum	Typical	Maximum	Units
Frequency Range	DC		40	GHz
VSWR			1.3:1	

Electrical Specification Notes:

Actual VSWR performance is largely dependent on circuit board design. For optimal results, the connector and circuit launch geometry should be modeled using Electromagnetic Simulation tools.

Mechanical Specifications

Size

 Length
 0.5 in [12.7 mm]

 Width/Dia.
 0.315 in [8.00 mm]

 Height
 0.39 in [9.91 mm]

Mating Cycles 500 Cycles

Click the following link (or enter part number in "SEARCH" on website) to obtain additional part information including price, inventory and certifications: 2.92mm Male Connector Clamp Attachment Vertical Launch PCB, Removable Microstrip Launch PE45453

Pasternack Enterprises, Inc. • P.O. Box 16759, Irvine, CA 92623 **Phone:** (866) 727-8376 or (949) 261-1920 • **Fax:** (949) 261-7451





RF Connectors Technical Data Sheet

PE45453

Material Specifications

Description	Material	Plating	
Contact	Brass	Gold	
Insulation	Ultem1000		
Body	Passivated Stainless Steel		
Coupling Nut	Passivated Stainless Steel		

Mechanical Specification Notes: Launch Pin is Gold Plated Beryllium Copper

Environmental Specifications

Compliance Certifications (see product page for current document)

Plotted and Other Data Notes:

Click the following link (or enter part number in "SEARCH" on website) to obtain additional part information including price, inventory and certifications: 2.92mm Male Connector Clamp Attachment Vertical Launch PCB, Removable Microstrip Launch PE45453

Pasternack Enterprises, Inc. • P.O. Box 16759, Irvine, CA 92623 **Phone:** (866) 727-8376 or (949) 261-1920 • **Fax:** (949) 261-7451





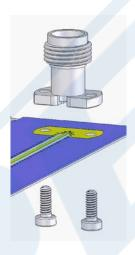
RF Connectors Technical Data Sheet

PE45453

Assembly Instruction

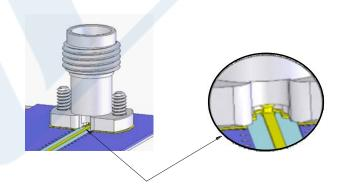
STEP 1:

Position vertical launch above substrate.



STEP 2:

Insert screws and tighten connector body against the substrate, while ensuring center pin is centered on the trace or landing pad.



Click the following link (or enter part number in "SEARCH" on website) to obtain additional part information including price, inventory and certifications: 2.92mm Male Connector Clamp Attachment Vertical Launch PCB, Removable Microstrip Launch PE45453

Pasternack Enterprises, Inc. • P.O. Box 16759, Irvine, CA 92623 **Phone:** (866) 727-8376 or (949) 261-1920 • **Fax:** (949) 261-7451

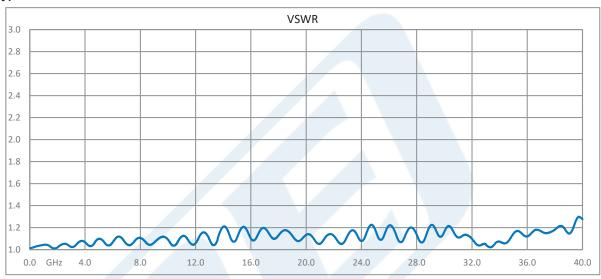




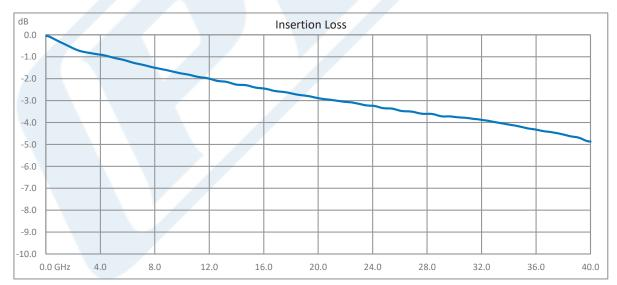
RF Connectors Technical Data Sheet

PE45453

Typical Performance Data



Test data taken with 2 connectors on both ends of test fixture



Test data taken with 2 connectors on both ends of test fixture

Click the following link (or enter part number in "SEARCH" on website) to obtain additional part information including price, inventory and certifications: 2.92mm Male Connector Clamp Attachment Vertical Launch PCB, Removable Microstrip Launch PE45453

Pasternack Enterprises, Inc. • P.O. Box 16759, Irvine, CA 92623 **Phone:** (866) 727-8376 or (949) 261-1920 • **Fax:** (949) 261-7451





RF Connectors Technical Data Sheet

PE45453

2.92mm Male Connector Clamp Attachment Vertical Launch PCB, Removable Microstrip Launch from Pasternack Enterprises has same day shipment for domestic and International orders. Our RF, microwave and millimeter wave products maintain a 99.4% availability and are part of the broadest selection in the industry.

Click the following link (or enter part number in "SEARCH" on website) to obtain additional part information including price, inventory and certifications: 2.92mm Male Connector Clamp Attachment Vertical Launch PCB, Removable Microstrip Launch PE45453

URL: https://www.pasternack.com/2.92mm-male-vertical-launch-pcb-connector-pe45453-p.aspx

The information contained in this document is accurate to the best of our knowledge and representative of the part described herein. It may be necessary to make modifications to the part and/or the documentation of the part, in order to implement improvements. Pasternack reserves the right to make such changes as required. Unless otherwise stated, all specifications are nominal. Pasternack does not make any representation or warranty regarding the suitability of the part described herein for any particular purpose, and Pasternack does not assume any liability arising out of the use of any part or documentation.

Pasternack Enterprises, Inc. • P.O. Box 16759, Irvine, CA 92623 **Phone:** (866) 727-8376 or (949) 261-1920 • **Fax:** (949) 261-7451

PE45453 CAD Drawing

2.92mm Male Connector Clamp Attachment Vertical Launch PCB. Removable Microstrip Launch

