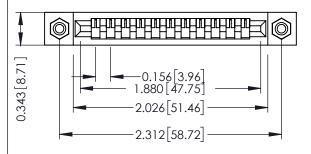
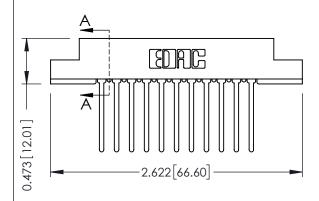
Wire Wrap .046x.013(1.17x0.33) - Tail LG=.708(17.98) .156 [3.96] Contact Spacing x .200 [5.08] Row Spacing

THIS IS A C.A.D. GENERATED DRAWING DO NOT MAKE MANUAL REVISIONS TO MASTER.



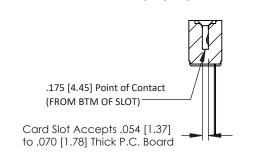
ORIGINAL (





See Accompanying Pages for:

- Contact Bend Details
- Mounting Options



ACAD REFERENCE NO

Part Number: 357-011-445-108

EDAC INC
TORONTO, ONTARIO
CANADA

THESE DRA
ARE THE PR
SHALL NOT
OR USED AS

YOUR CONNECTION TO QUALITY & SERVICE

307 / 357 Card Edge Connector

THESE DRAWINGS AND SPECIFICATIONS ARE THE PROPERTY OF EDAC INC., AND SHALL NOT BE REPRODUCED, OR COPIED OR USED AS THE BASIS FOR THE MANUFACTURE OR SALE OF APPARATUS WITHOUT WRITTEN PERMISSION.

	7.07.12 1.12.1 2.1.2.1.02 1.10.	O. OUT EITO IVITIOTER	
	DRAWN: J.LEE	DATE: AUG. 11/09	
	CHECKED:	DATE:	
	SCALE: NTS	SHEET	1 OF 3
	DRAWING NUMBER		ISSUE
	307 Assembly		1

SECTION A-A

307 FNG MASTER



